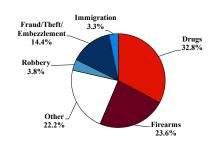
District at a Glance

Northern District of California

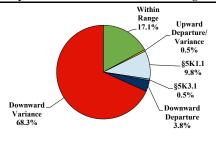
Fiscal Year 2021



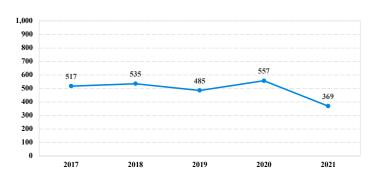
Type of Crime



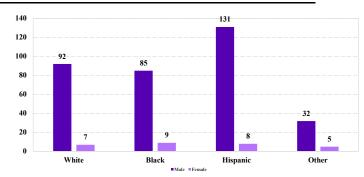
Sentence Imposed Relative to the Guideline Range



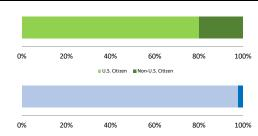
Number of Federal Offenders Over Time



Race and Gender



Citizenship, Guilty Pleas, and Trials



SENTENCING INFORMATION BY TYPE OF CRIME

SERVIER CONVENTION		or chivin	Drug		Fraud/Theft	■Plea ■ Trial		Money	
_	TOTAL 369	Immigration 12		Firearms 87	/Embezzle	Robbery 14	Child Porn 22	Laundering 7	All Other 53
Mean Sentence (months)	40	19	41	33	20	53	53	66	61
Median Sentence (months)	24	19	24	30	10	51	42	48	14
IMPRISONMENT									
Total Receiving Imprisonment	315	11	106	80	37	12	21	6	42
Prison Only	305	11	103	78	32	12	21	6	42
Up to 12 Months	59	2	24	14	10	0	0	0	9
13 to 60 Months	182	9	51	57	19	10	14	3	19
61 to 120 Months	45	0	23	5	2	1	6	1	7
Over 120 Months	19	0	5	2	1	1	1	2	7
Prison and Alternatives	10	0	3	2	5	0	0	0	0
PROBATION									
Total Receiving Probation	53	1	15	7	15	2	1	1	11
Probation Only	31	1	12	2	7	1	0	1	7
Probation and Alternatives	22	0	3	5	8	1	1	0	4
FINE ONLY	1	0	0	0	1	0	0	0	0

Cases with indeterminable sentence terms are excluded from the calculation of the Mean Sentence or Median Sentence category. Sentences greater than 470 months and probation were included in the sentence average computations as 470 months and zero months, respectively. Cases in the Total Receiving Imprisonment, Total Receiving Probation, and Fine Only categories total 100 percent of all cases. Cases missing information required for a specific analysis were excluded from that analysis. Descriptions of variables used in this analysis are provided in Appendix A.