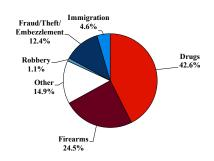
District at a Glance

Eastern District of California

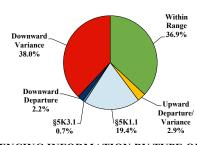
Fiscal Year 2021



Type of Crime

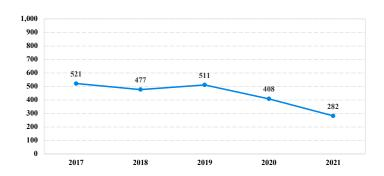


Sentence Imposed Relative to the Guideline Range

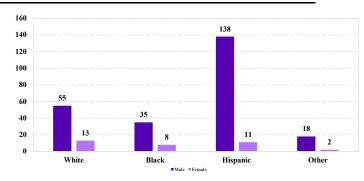


SENTENCING INFORMATION BY TYPE OF CRIME

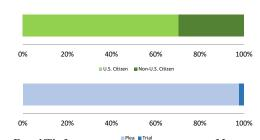
Number of Federal Offenders Over Time



Race and Gender



Citizenship, Guilty Pleas, and Trials



			Drug		Fraud/Theft	Plea Inai		Money	
_	TOTAL	Immigration	Trafficking	Firearms	/Embezzle	Robbery	Child Porn	Laundering	All Other
	282	13	120	69	35	3	5	2	35
Mean Sentence (months)	57	21	67	49	34	110	116		59
Median Sentence (months)	42	18	57	42	24	60	126		21
IMPRISONMENT									
Total Receiving Imprisonment	265	13	119	65	31	3	5	2	27
Prison Only	258	13	115	64	31	3	5	2	25
Up to 12 Months	31	1	10	5	10	0	0	0	5
13 to 60 Months	135	11	53	42	12	2	2	1	12
61 to 120 Months	66	1	40	15	8	0	0	1	1
Over 120 Months	26	0	12	2	1	1	3	0	7
Prison and Alternatives	7	0	4	1	0	0	0	0	2
PROBATION									
Total Receiving Probation	16	0	1	4	3	0	0	0	8
Probation Only	12	0	0	4	2	0	0	0	6
Probation and Alternatives	4	0	1	0	1	0	0	0	2
FINE ONLY	1	0	0	0	1	0	0	0	0

Cases with indeterminable sentence terms are excluded from the calculation of the Mean Sentence or Median Sentence category. Sentences greater than 470 months and probation were included in the sentence average computations as 470 months and zero months, respectively. Cases in the Total Receiving Imprisonment, Total Receiving Probation, and Fine Only categories total 100 percent of all cases. Cases missing information required for a specific analysis were excluded from that analysis. Descriptions of variables used in this analysis are provided in Appendix A.