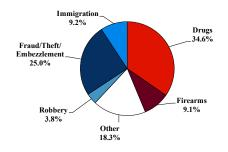
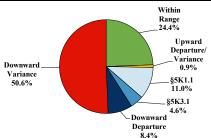
# **District at a Glance** Central District of California Fiscal Year 2021



#### **Type of Crime**

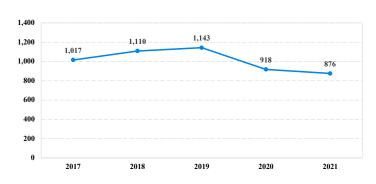


## Sentence Imposed Relative to the Guideline Range

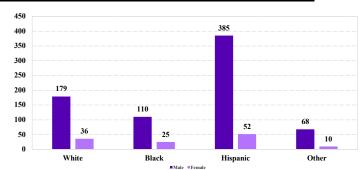


#### SENTENCING INFORMATION BY TYPE OF CRIME

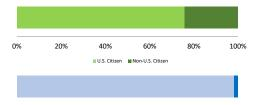
# Number of Federal Offenders Over Time



#### **Race and Gender**



### Citizenship, Guilty Pleas, and Trials



0%	20% 40%		60%	80%	100%					
Ploa Trial										

	TOTAL	Immigration	Drug Trafficking	Firearms	Fraud/Theft /Embezzle	Piea ritai		Money	
						Robbery	<b>Child Porn</b>	Laundering	All Other
	876	81	301	80	219	33	26	20	116
Mean Sentence (months)	46	20	69	35	23	83	77	47	40
Median Sentence (months)	27	15	57	30	12	72	53	15	12
IMPRISONMENT									
<b>Total Receiving Imprisonment</b>	734	74	280	73	162	33	25	17	70
Prison Only	675	74	266	72	132	31	25	15	60
Up to 12 Months	86	24	12	6	29	0	0	4	11
13 to 60 Months	389	48	132	54	86	14	14	9	32
61 to 120 Months	131	2	82	12	10	12	7	1	5
Over 120 Months	69	0	40	0	7	5	4	1	12
Prison and Alternatives	59	0	14	1	30	2	0	2	10
PROBATION									
<b>Total Receiving Probation</b>	136	7	21	7	56	0	1	3	41
Probation Only	88	5	14	4	41	0	0	1	23
Probation and Alternatives	48	2	7	3	15	0	1	2	18
FINE ONLY	6	0	0	0	1	0	0	0	5

Cases with indeterminable sentence terms are excluded from the calculation of the Mean Sentence or Median Sentence category. Sentences greater than 470 months and probation were included in the sentence average computations as 470 months and zero months, respectively. Cases in the Total Receiving Imprisonment, Total Receiving Probation, and Fine Only categories total 100 percent of all cases. Cases missing information required for a specific analysis were excluded from that analysis. Descriptions of variables used in this analysis are provided in Appendix A.

SOURCE: U.S. Sentencing Commission, 2017 - 2021 Datafiles, USSCFY17 - USSCFY21.