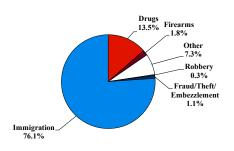
District at a Glance

District of Arizona

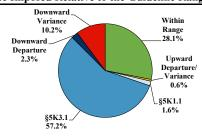
Fiscal Year 2021



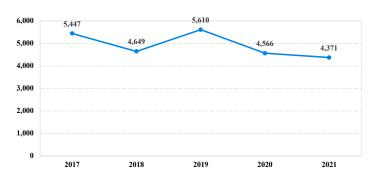
Type of Crime



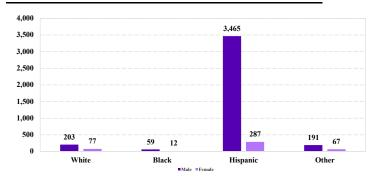
Sentence Imposed Relative to the Guideline Range



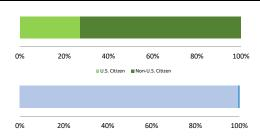
Number of Federal Offenders Over Time



Race and Gender



Citizenship, Guilty Pleas, and Trials



SENTENCING INFORMATION BY TYPE OF CRIME

SERVIER CONVENTION		or ename	Drug		Fraud/Theft	■ Plea ■ Trial		Money	
_	TOTAL 4,371	Immigration 3,326		Firearms 80	/Embezzle	Robbery 11	Child Porn 19	Laundering 24	All Other 284
Mean Sentence (months)	15	10	24	25	10	80	82	51	40
Median Sentence (months)	8	6	18	18	0	57	90	33	21
IMPRISONMENT									
Total Receiving Imprisonment	4,099	3,191	534	64	22	11	19	19	239
Prison Only	3,976	3,166	465	60	21	11	17	19	217
Up to 12 Months	2,355	2,140	136	13	11	0	1	2	52
13 to 60 Months	1,508	1,025	290	42	9	6	5	9	122
61 to 120 Months	79	1	33	3	1	4	9	4	24
Over 120 Months	34	0	6	2	0	1	2	4	19
Prison and Alternatives	123	25	69	4	1	0	2	0	22
PROBATION									
Total Receiving Probation	271	135	47	16	24	0	0	5	44
Probation Only	256	129	43	15	24	0	0	5	40
Probation and Alternatives	15	6	4	1	0	0	0	0	4
FINE ONLY	1	0	0	0	0	0	0	0	1

Cases with indeterminable sentence terms are excluded from the calculation of the Mean Sentence or Median Sentence category. Sentences greater than 470 months and probation were included in the sentence average computations as 470 months and zero months, respectively. Cases in the Total Receiving Imprisonment, Total Receiving Probation, and Fine Only categories total 100 percent of all cases. Cases missing information required for a specific analysis were excluded from that analysis. Descriptions of variables used in this analysis are provided in Appendix A.