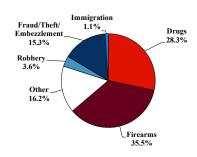
# District at a Glance

## Northern District of Alabama

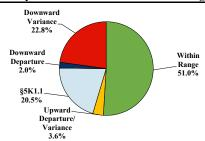
## Fiscal Year 2021



Type of Crime

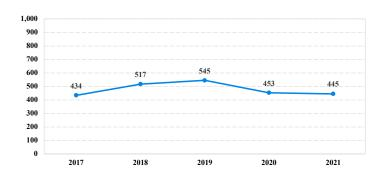


## Sentence Imposed Relative to the Guideline Range

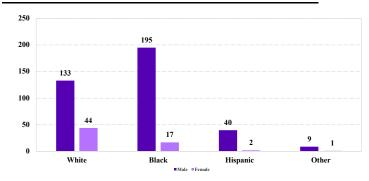


## SENTENCING INFORMATION BY TYPE OF CRIME

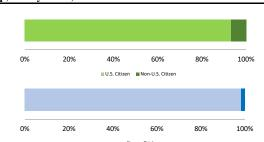
### **Number of Federal Offenders Over Time**



#### Race and Gender



#### Citizenship, Guilty Pleas, and Trials



			Drug		Fraud/Theft	■ Plea ■ Trial		Money	
_	TOTAL	Immigration	Trafficking	Firearms	/Embezzle	Robbery	Child Porn	Laundering	All Other
	445	5	118	158	68	16	12	9	59
Mean Sentence (months)	64	27	98	51	22	96	127	70	61
Median Sentence (months)	37	21	81	37	13	78	123	37	0
IMPRISONMENT									
<b>Total Receiving Imprisonment</b>	371	5	114	141	48	16	12	8	27
Prison Only	361	5	111	138	46	16	12	6	27
Up to 12 Months	29	1	3	7	12	0	0	0	6
13 to 60 Months	176	4	35	88	29	6	0	4	10
61 to 120 Months	91	0	42	32	2	7	6	0	2
Over 120 Months	65	0	31	11	3	3	6	2	9
Prison and Alternatives	10	0	3	3	2	0	0	2	0
PROBATION									
<b>Total Receiving Probation</b>	54	0	4	17	20	0	0	1	12
Probation Only	32	0	2	11	13	0	0	0	6
Probation and Alternatives	22	0	2	6	7	0	0	1	6
FINE ONLY	20	0	0	0	0	0	0	0	20

Cases with indeterminable sentence terms are excluded from the calculation of the Mean Sentence or Median Sentence category. Sentences greater than 470 months and probation were included in the sentence average computations as 470 months and zero months, respectively. Cases in the Total Receiving Imprisonment, Total Receiving Probation, and Fine Only categories total 100 percent of all cases. Cases missing information required for a specific analysis were excluded from that analysis. Descriptions of variables used in this analysis are provided in Appendix A.