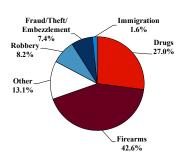
District at a Glance

Middle District of Alabama

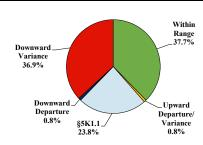
Fiscal Year 2021



Type of Crime

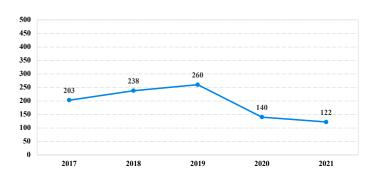


Sentence Imposed Relative to the Guideline Range

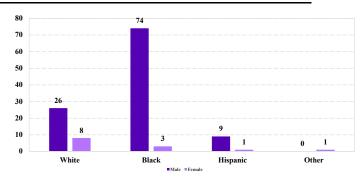


SENTENCING INFORMATION BY TYPE OF CRIME

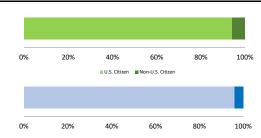
Number of Federal Offenders Over Time



Race and Gender



Citizenship, Guilty Pleas, and Trials



			Drug		Fraud/Theft	Piea Inai		Money	
	TOTAL 122	Immigration 2		Firearms 52	/Embezzle	Robbery 10	Child Porn 3	Laundering 4	All Other 10
Mean Sentence (months)	63		94	49	17	95	98	138	9
Median Sentence (months)	49		89	44	12	84	78	174	9
IMPRISONMENT									
Total Receiving Imprisonment	111	2	31	50	6	10	3	4	5
Prison Only	109	2	31	49	5	10	3	4	5
Up to 12 Months	6	1	0	3	0	0	0	0	2
13 to 60 Months	56	1	9	33	5	4	0	1	3
61 to 120 Months	29	0	15	10	0	2	2	0	0
Over 120 Months	18	0	7	3	0	4	1	3	0
Prison and Alternatives	2	0	0	1	1	0	0	0	0
PROBATION									
Total Receiving Probation	11	0	1	2	3	0	0	0	5
Probation Only	9	0	0	2	3	0	0	0	4
Probation and Alternatives	2	0	1	0	0	0	0	0	1
FINE ONLY	0	0	0	0	0	0	0	0	0

Cases with indeterminable sentence terms are excluded from the calculation of the Mean Sentence or Median Sentence category. Sentences greater than 470 months and probation were included in the sentence average computations as 470 months and zero months, respectively. Cases in the Total Receiving Imprisonment, Total Receiving Probation, and Fine Only categories total 100 percent of all cases. Cases missing information required for a specific analysis were excluded from that analysis. Descriptions of variables used in this analysis are provided in Appendix A.