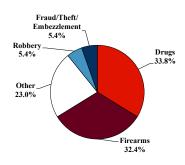
District at a Glance

District of Alaska

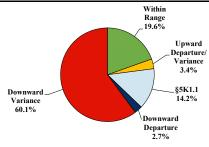
Fiscal Year 2021



Type of Crime

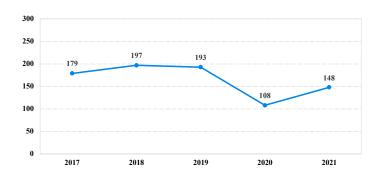


Sentence Imposed Relative to the Guideline Range

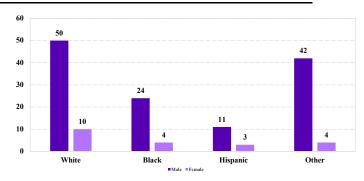


SENTENCING INFORMATION BY TYPE OF CRIME

Number of Federal Offenders Over Time



Race and Gender



Citizenship, Guilty Pleas, and Trials



			Drug		Fraud/Theft			Money	
	TOTAL 148	Immigration 0	Trafficking 50	Firearms 48	/Embezzle	Robbery 8	Child Porn 4	Laundering 3	All Other 27
Mean Sentence (months)	53		62	40	8	71	129	22	60
Median Sentence (months)	36		49	33	3	58	150	6	10
IMPRISONMENT									
Total Receiving Imprisonment	134	0	50	47	4	8	4	3	18
Prison Only	125	0	44	46	3	8	4	3	17
Up to 12 Months	14	0	2	5	1	0	0	2	4
13 to 60 Months	69	0	23	32	2	4	1	1	6
61 to 120 Months	31	0	16	9	0	2	1	0	3
Over 120 Months	11	0	3	0	0	2	2	0	4
Prison and Alternatives	9	0	6	1	1	0	0	0	1
PROBATION									
Total Receiving Probation	14	0	0	1	4	0	0	0	9
Probation Only	14	0	0	1	4	0	0	0	9
Probation and Alternatives	0	0	0	0	0	0	0	0	0
FINE ONLY	0	0	0	0	0	0	0	0	0

Cases with indeterminable sentence terms are excluded from the calculation of the Mean Sentence or Median Sentence category. Sentences greater than 470 months and probation were included in the sentence average computations as 470 months and zero months, respectively. Cases in the Total Receiving Imprisonment, Total Receiving Probation, and Fine Only categories total 100 percent of all cases. Cases missing information required for a specific analysis were excluded from that analysis. Descriptions of variables used in this analysis are provided in Appendix A.