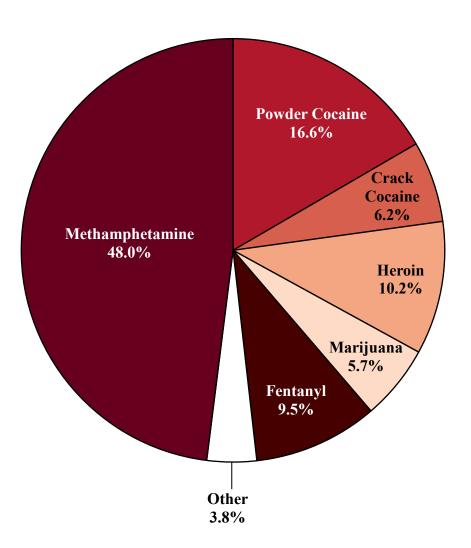
Figure D-1

DISTRIBUTION OF PRIMARY DRUG TYPE IN FEDERAL DRUG CASES^{1,2} Fiscal Year 2021



¹ Of the 57,287 cases, in 17,692 the offender was sentenced under USSG Chapter Two, Part D (Drugs). The 'Fentanyl' category includes both Fentanyl (N-phenyl-N-[1-(2-phenylethyl)-4-piperidinyl] Propanamide) and Fentanyl Analogue. Descriptions of variables used in this figure are provided in Appendix A.

² The 'Other' drug category includes the remaining primary drug types of which the following have more than 50 cases: Oxycodone/Oxycontin (233), Hydrocodone (79), and MDMA/Ecstasy/MDA (57).

PRIMARY DRUG TYPE OF DRUG TRAFFICKING OFFENDERS¹ Fiscal Year 2021

		§2D1 Dru Traffic	g	§2D1. Protect Locatio	ed	§2D1. Continu Crimin Enterpr	ing al	§2D1. Communic Facilit	cation	§2D1. Rent/Mar Drug Establish	nage	§2D1.1 Endanger Human I While Manufact	ring Life	§2D1. Narce Terrori	0-
DRUG TYPE	TOTAL	N	%	Ν	%	Ν	%	N	%	Ν	%	Ν	%	N	%
TOTAL	17,520	17,241	98.4	252	1.4	4	0.0	0	0.0	22	0.1	1	0.0	0	0.0
Powder Cocaine	2,935	2,763	94.1	168	5.7	1	0.0	0	0.0	3	0.1	0	0.0	0	0.0
Crack Cocaine	1,088	1,049	96.4	33	3.0	0	0.0	0	0.0	6	0.6	0	0.0	0	0.0
Heroin	1,784	1,771	99.3	11	0.6	0	0.0	0	0.0	2	0.1	0	0.0	0	0.0
Marijuana	996	986	99.0	8	0.8	0	0.0	0	0.0	1	0.1	1	0.1	0	0.0
Methamphetamine	8,456	8,427	99.7	22	0.3	0	0.0	0	0.0	7	0.1	0	0.0	0	0.0
Fentanyl	1,658	1,648	99.4	7	0.4	2	0.1	0	0.0	1	0.1	0	0.0	0	0.0
Other	603	597	99.0	3	0.5	1	0.2	0	0.0	2	0.3	0	0.0	0	0.0

¹ Of the 57,287 cases, in 17,692 the offender was sentenced under USSG Chapter Two, Part D (Drugs). Of these, 17,520 offenders were sentenced under §§2D1.1 (Drug Trafficking), 2D1.2 (Protected Locations), 2D1.5 (Continuing Criminal Enterprise), 2D1.6 (Use of a Communication Facility), 2D1.8 (Rent/Manage Drug Establishment), 2D1.10 (Endangering Human Life While Manufacturing), or 2D1.14 (Narco-Terrorism). Descriptions of variables used in this table are provided in Appendix A.

RACE OF DRUG TRAFFICKING OFFENDERS¹ Fiscal Year 2021

		WHITE	<u> </u>	BLACK	<u> </u>	HISPAN	C	OTHER	
DRUG TYPE	TOTAL	Ν	%	Ν	%	Ν	%	Ν	%
TOTAL	17,502	4,551	26.0	4,510	25.8	7,877	45.0	564	3.2
Powder Cocaine	2,932	202	6.9	732	25.0	1,963	67.0	35	1.2
Crack Cocaine	1,086	65	6.0	844	77.7	164	15.1	13	1.2
Heroin	1,783	338	19.0	667	37.4	757	42.5	21	1.2
Marijuana	994	134	13.5	167	16.8	636	64.0	57	5.7
Methamphetamine	8,449	3,255	38.5	1,253	14.8	3,580	42.4	361	4.3
Fentanyl	1,655	319	19.3	643	38.9	664	40.1	29	1.8
Other	603	238	39.5	204	33.8	113	18.7	48	8.0

¹ Of the 57,287 cases, in 17,692 the offender was sentenced under USSG Chapter Two, Part D (Drugs). Of these, 17,520 offenders were sentenced under §§2D1.1 (Drug Trafficking), 2D1.2 (Protected Locations), 2D1.5 (Continuing Criminal Enterprise), 2D1.6 (Use of a Communication Facility), 2D1.8 (Rent/Manage Drug Establishment), 2D1.10 (Endangering Human Life While Manufacturing), or 2D1.14 (Narco-Terrorism). Of these 17,520 cases, 18 were excluded due to missing information on offender's race. Descriptions of variables used in this table are provided in Appendix A.

GENDER OF DRUG TRAFFICKING OFFENDERS¹ Fiscal Year 2021

		MALE		FEMALE		
DRUG TYPE	TOTAL	Ν	%	N	%	
TOTAL	17,520	14,375	82.0	3,145	18.0	
Powder Cocaine	2,935	2,642	90.0	293	10.0	
Crack Cocaine	1,088	994	91.4	94	8.6	
Heroin	1,784	1,488	83.4	296	16.6	
Marijuana	996	897	90.1	99	9.9	
Methamphetamine	8,456	6,492	76.8	1,964	23.2	
Fentanyl	1,658	1,378	83.1	280	16.9	
Other	603	484	80.3	119	19.7	

¹ Of the 57,287 cases, in 17,692 the offender was sentenced under USSG Chapter Two, Part D (Drugs). Of these, 17,520 offenders were sentenced under §§2D1.1 (Drug Trafficking), 2D1.2 (Protected Locations), 2D1.5 (Continuing Criminal Enterprise), 2D1.6 (Use of a Communication Facility), 2D1.8 (Rent/Manage Drug Establishment), 2D1.10 (Endangering Human Life While Manufacturing), or 2D1.14 (Narco-Terrorism). Descriptions of variables used in this table are provided in Appendix A.

AGE OF DRUG TRAFFICKING OFFENDERS¹ Fiscal Year 2021

	_	Under	21	21 to	25	26 to	30	31 to	35	36 to	40	41 to	50	51 to	60	Over	60
DRUG TYPE	TOTAL	N	%	Ν	%	Ν	%	Ν	%	Ν	%	Ν	%	Ν	%	N	%
TOTAL	17,520	379	2.2	1,949	11.1	3,194	18.2	3,288	18.8	3,018	17.2	3,773	21.5	1,458	8.3	461	2.6
Powder Cocaine	2,935	46	1.6	250	8.5	462	15.7	516	17.6	552	18.8	775	26.4	271	9.2	63	2.1
Crack Cocaine	1,088	8	0.7	120	11.0	196	18.0	204	18.8	188	17.3	244	22.4	99	9.1	29	2.7
Heroin	1,784	32	1.8	177	9.9	379	21.2	361	20.2	274	15.4	375	21.0	143	8.0	43	2.4
Marijuana	996	61	6.1	199	20.0	196	19.7	178	17.9	124	12.4	151	15.2	66	6.6	21	2.1
Methamphetamin	e 8,456	178	2.1	896	10.6	1,483	17.5	1,579	18.7	1,558	18.4	1,835	21.7	732	8.7	195	2.3
Fentanyl	1,658	47	2.8	262	15.8	376	22.7	346	20.9	247	14.9	264	15.9	83	5.0	33	2.0
Other	603	7	1.2	45	7.5	102	16.9	104	17.2	75	12.4	129	21.4	64	10.6	77	12.8

¹ Of the 57,287 cases, in 17,692 the offender was sentenced under USSG Chapter Two, Part D (Drugs). Of these, 17,520 offenders were sentenced under §§2D1.1 (Drug Trafficking), 2D1.2 (Protected Locations), 2D1.5 (Continuing Criminal Enterprise), 2D1.6 (Use of a Communication Facility), 2D1.8 (Rent/Manage Drug Establishment), 2D1.10 (Endangering Human Life While Manufacturing), or 2D1.14 (Narco-Terrorism). Descriptions of variables used in this table are provided in Appendix A.

CITIZENSHIP OF DRUG TRAFFICKING OFFENDERS¹ Fiscal Year 2021

		U.S. CITIZ	EN	NON-U.S. CIT	IZEN
DRUG TYPE	TOTAL	Ν	%	Ν	%
TOTAL	17,518	14,483	82.7	3,035	17.3
Powder Cocaine	2,934	1,981	67.5	953	32.5
Crack Cocaine	1,088	1,064	97.8	24	2.2
Heroin	1,784	1,501	84.1	283	15.9
Marijuana	996	598	60.0	398	40.0
Methamphetamine	8,455	7,343	86.8	1,112	13.2
Fentanyl	1,658	1,432	86.4	226	13.6
Other	603	564	93.5	39	6.5

¹ Of the 57,287 cases, in 17,692 the offender was sentenced under USSG Chapter Two, Part D (Drugs). Of these, 17,520 offenders were sentenced under §§2D1.1 (Drug Trafficking), 2D1.2 (Protected Locations), 2D1.5 (Continuing Criminal Enterprise), 2D1.6 (Use of a Communication Facility), 2D1.8 (Rent/Manage Drug Establishment), 2D1.10 (Endangering Human Life While Manufacturing), or 2D1.14 (Narco-Terrorism). Of these 17,520 cases, two were excluded due to missing information on offender's citizenship status. Descriptions of variables used in this table are provided in Appendix A.

EDUCATION OF DRUG TRAFFICKING OFFENDERS¹ Fiscal Year 2021

		LESS THA HIGH SCH GRADUA	OOL	HIGH SCHOO GRADUA	L	SOME COLLEG		COLLEG GRADUA'	
DRUG TYPE	TOTAL	Ν	%	Ν	%	Ν	%	Ν	%
TOTAL	17,445	6,330	36.3	7,022	40.3	3,514	20.1	579	3.3
Powder Cocaine	2,921	1,160	39.7	1,114	38.1	534	18.3	113	3.9
Crack Cocaine	1,086	406	37.4	528	48.6	141	13.0	11	1.0
Heroin	1,779	664	37.3	703	39.5	363	20.4	49	2.8
Marijuana	987	516	52.3	266	27.0	169	17.1	36	3.6
Methamphetamine	8,423	2,844	33.8	3,562	42.3	1,813	21.5	204	2.4
Fentanyl	1,648	635	38.5	643	39.0	330	20.0	40	2.4
Other	601	105	17.5	206	34.3	164	27.3	126	21.0

¹ Of the 57,287 cases, in 17,692 the offender was sentenced under USSG Chapter Two, Part D (Drugs). Of these, 17,520 offenders were sentenced under §§2D1.1 (Drug Trafficking), 2D1.2 (Protected Locations), 2D1.5 (Continuing Criminal Enterprise), 2D1.6 (Use of a Communication Facility), 2D1.8 (Rent/Manage Drug Establishment), 2D1.10 (Endangering Human Life While Manufacturing), or 2D1.14 (Narco-Terrorism). Of these 17,520 cases, 75 were excluded due to missing information on offender's education. Descriptions of variables used in this table are provided in Appendix A.

CRIMINAL HISTORY CATEGORY OF DRUG TRAFFICKING OFFENDERS¹ Fiscal Year 2021

		I		II		III		IV		V		VI	
DRUG TYPE	TOTAL	Ν	%	N	%	N	%	Ν	%	N	%	N	%
TOTAL	17,520	7,636	43.6	2,054	11.7	2,654	15.1	1,630	9.3	1,065	6.1	2,481	14.2
Powder Cocaine	2,935	1,864	63.5	326	11.1	349	11.9	150	5.1	73	2.5	173	5.9
Crack Cocaine	1,088	206	18.9	149	13.7	214	19.7	152	14.0	113	10.4	254	23.3
Heroin	1,784	690	38.7	228	12.8	321	18.0	188	10.5	95	5.3	262	14.7
Marijuana	996	666	66.9	121	12.1	101	10.1	50	5.0	15	1.5	43	4.3
Methamphetamine	8,456	3,168	37.5	970	11.5	1,300	15.4	884	10.5	654	7.7	1,480	17.5
Fentanyl	1,658	696	42.0	188	11.3	282	17.0	168	10.1	87	5.2	237	14.3
Other	603	346	57.4	72	11.9	87	14.4	38	6.3	28	4.6	32	5.3

CRIMINAL HISTORY CATEGORY

¹ Of the 57,287 cases, in 17,692 the offender was sentenced under USSG Chapter Two, Part D (Drugs). Of these, 17,520 offenders were sentenced under §§2D1.1 (Drug Trafficking), 2D1.2 (Protected Locations), 2D1.5 (Continuing Criminal Enterprise), 2D1.6 (Use of a Communication Facility), 2D1.8 (Rent/Manage Drug Establishment), 2D1.10 (Endangering Human Life While Manufacturing), or 2D1.14 (Narco-Terrorism). Descriptions of variables used in this table are provided in Appendix A.

WEAPON INVOLVEMENT OF DRUG TRAFFICKING OFFENDERS¹ Fiscal Year 2021

		NO WEAI INVOLV		WEAPON INVOLVED		
DRUG TYPE	TOTAL	N	%	N	%	
TOTAL	17,197	13,081	76.1	4,116	23.9	
Powder Cocaine	2,891	2,307	79.8	584	20.2	
Crack Cocaine	1,078	660	61.2	418	38.8	
Heroin	1,757	1,423	81.0	334	19.0	
Marijuana	982	798	81.3	184	18.7	
Methamphetamine	8,266	6,117	74.0	2,149	26.0	
Fentanyl	1,624	1,287	79.2	337	20.8	
Other	599	489	81.6	110	18.4	

¹ Of the 57,287 cases, in 17,692 the offender was sentenced under USSG Chapter Two, Part D (Drugs). Of these, 17,520 offenders were sentenced under §§2D1.1 (Drug Trafficking), 2D1.2 (Protected Locations), 2D1.5 (Continuing Criminal Enterprise), 2D1.6 (Use of a Communication Facility), 2D1.8 (Rent/Manage Drug Establishment), 2D1.10 (Endangering Human Life While Manufacturing), or 2D1.14 (Narco-Terrorism). Of these, 17,197 cases contained complete guideline application information. Descriptions of variables used in this table are provided in Appendix A.

ROLE ADJUSTMENT OF DRUG TRAFFICKING OFFENDERS¹ Fiscal Year 2021

		No Role Adjustment		Mitigating l Adjustme		Aggravating Role Adjustment		
DRUG TYPE	TOTAL	Ν	%	Ν	%	N	%	
TOTAL	17,197	12,675	73.7	3,511	20.4	1,011	5.9	
Powder Cocaine	2,891	2,134	73.8	487	16.8	270	9.3	
Crack Cocaine	1,078	966	89.6	45	4.2	67	6.2	
Heroin	1,757	1,357	77.2	305	17.4	95	5.4	
Marijuana	982	613	62.4	315	32.1	54	5.5	
Methamphetamine	8,266	5,868	71.0	2,008	24.3	390	4.7	
Fentanyl	1,624	1,230	75.7	311	19.2	83	5.1	
Other	599	507	84.6	40	6.7	52	8.7	

¹ Of the 57,287 cases, in 17,692 the offender was sentenced under USSG Chapter Two, Part D (Drugs). Of these, 17,520 offenders were sentenced under §§2D1.1 (Drug Trafficking), 2D1.2 (Protected Locations), 2D1.5 (Continuing Criminal Enterprise), 2D1.6 (Use of a Communication Facility), 2D1.8 (Rent/Manage Drug Establishment), 2D1.10 (Endangering Human Life While Manufacturing), or 2D1.14 (Narco-Terrorism). Of these, 17,197 contained complete guideline application information. Descriptions of variables used in this table are provided in Appendix A.

DRUG AMOUNTS (IN GRAMS) FOR SELECTED BASE OFFENSE LEVELS AND DRUG TYPES¹ Fiscal Year 2021

	Base Offense Level and Quantity Range								
- DRUG TYPE	12	24	30	38					
Powder Cocaine	Less than 50G	500G - 1,999G	5,000G - 14,999G	At least 450,000G					
Ν	54	259	293	194					
Mean	15.8	1,095.5	9,185.0	2,776,527.8					
Median	13.9	1,000.0	9,400.0	810,000.0					
Crack Cocaine	Less than 2.8G	28 G - 111G	280G - 839G	At least 25,200G					
Ν	37	91	25	1					
Mean	0.8	59.4	434.1						
Median	0.5	54.1	400.0						
Heroin	Less than 10G	100G - 399G	1,000G - 2,999G	At least 90,000G					
Ν	44	138	132	1					
Mean	4.3	218.1	1,743.3						
Median	4.1	200.2	1,740.5						
Marijuana	5,000G - 9,999G	100,000G - 399,999G	1,000,000G - 2,999,999G	At least 90,000,000G					
Ν	14	222	35	1					
Mean	7,717.5	190,921.9	1,687,339.1						
Median	7,647.5	172,035.0	1,665,000.0						
Methamphetamine Mix	Less than 5G	50G - 199G	500G - 1,499G	At least 45,000G					
Ν	17	180	206	58					
Mean	2.1	105.4	944.3	190,580.1					
Median	1.5	103.7	907.2	63,804.6					
Methamphetamine Actual	Less than 0.5G	5G - 19G	50G - 149G	At least 4,500G					
Ν	3	127	440	426					
Mean	0.4	11.2	91.9	58,938.8					
Median	0.4	10.9	89.9	12,123.6					
Fentanyl ²	Less than 4G	40G - 159G	400G - 1,199G	At least 36,000G					
Ν	40	131	112	8					
Mean	1.7	92.5	732.8	111,669.9					
Median	1.4	95.2	651.9	43,100.0					

¹ Of the 57,287 cases, 17,241 were sentenced under §2D1.1 (Drug Trafficking). Of these, 16,922 cases had complete guideline application information. Of these 16,922 cases, 14,656 involved powder cocaine, crack cocaine, heroin, marijuana, methamphetamine actual or mix or fentanyl n-phenyl. Of these 14,656 cases, 5,917 had a base offense level of 12, 24, 30, or 38. Of these 5,917 cases, 2,919 were excluded due to one or more of the following reasons: involvement of more than one drug type (1,663), missing drug amount or range (1,388), amendment year earlier than 2014 (1), or logical criteria (4). The methamphetamine actual category also includes ICE. Descriptions of variables used in this table are provided in Appendix A.

² Does not include cases involving Fentanyl Analogue.

LENGTH OF MANDATORY MINIMUM PENALTIES IN DRUG TRAFFICKING CASES¹ Fiscal Year 2021

		No Drug Mandatory Min	, ,	Five-Year Drug Mandatory Minimum		Ten-Year or More Drug Mandatory Minimum ³		
DRUG TYPE	TOTAL	Ν	%	Ν	%	N	%	
TOTAL	17,510	5,774	33.0	4,507	25.7	7,229	41.3	
Powder Cocaine	2,935	837	28.5	818	27.9	1,280	43.6	
Crack Cocaine	1,088	657	60.4	322	29.6	109	10.0	
Heroin	1,784	741	41.5	537	30.1	506	28.4	
Marijuana	996	630	63.3	281	28.2	85	8.5	
Methamphetamine	8,446	1,679	19.9	2,025	24.0	4,742	56.1	
Fentanyl	1,658	673	40.6	498	30.0	487	29.4	
Other	603	557	92.4	26	4.3	20	3.3	

¹ Of the 57,287 cases, in 17,692 the offender was sentenced under USSG Chapter Two, Part D (Drugs). Of these, 17,520 offenders were sentenced under §§2D1.1 (Drug Trafficking), 2D1.2 (Protected Locations), 2D1.5 (Continuing Criminal Enterprise), 2D1.6 (Use of a Communication Facility), 2D1.8 (Rent/Manage Drug Establishment), 2D1.10 (Endangering Human Life While Manufacturing), or 2D1.14 (Narco-Terrorism). Of the remaining cases, ten were excluded because the offender was convicted of a mandatory minimum penalty from one of the following statutes: 21 U.S.C. § 860a or 21 U.S.C. § 865. Descriptions of variables used in this table are provided in Appendix A.

² Includes 126 offenders whose drug mandatory minimum penalty was 12 months or less.

³ Includes 281 offenders whose drug mandatory minimum penalty was greater than ten years.

SOURCE: U.S. Sentencing Commission, 2021 Datafile, USSCFY21.

APPLICATION OF RECIDIVIST PENALTIES IN DRUG TRAFFICKING CASES¹ Fiscal Year 2021

	ENHANCEMENT FILED	ENHANCEN WITHDRA		ENHANCEMENT NOT WITHDRAWN		
DRUG TYPE	Ν	N	%	Ν	%	
TOTAL	827	245	29.6	582	70.4	
Powder Cocaine	121	28	23.1	93	76.9	
Crack Cocaine	96	25	26.0	71	74.0	
Heroin	108	35	32.4	73	67.6	
Marijuana	29	7	24.1	22	75.9	
Methamphetamine	341	121	35.5	220	64.5	
Fentanyl	121	29	24.0	92	76.0	
Other	11	0	0.0	11	100.0	

¹ Of the 833 cases in which notice of an enhanced penalty was given under 21 U.S.C. § 851, six were excluded due to missing or undetermined withdrawal information. Descriptions of variables used in this table are provided in Appendix A.

² Includes 24 cases in which the enhancement was not formally withdrawn but where the court determined that the enhancement did not apply at the time of sentencing.

SOURCE: U.S. Sentencing Commission, 2021 851 Datafile, DRUG851FY21.

DRUG TRAFFICKING OFFENDERS RECEIVING SAFETY VALVE AND MANDATORY MINIMUM PENALTIES^{1, 5} Fiscal Year 2021

]	NO SAFET	Y VALVE	SAFETY VALVE					
		No Drug Mandatory Minimum ²		Drug		No Drug	g	Drug Mandatory Minimum ⁴		
				Mandatory Mi	inimum	Mandatory Mi	nimum ³			
DRUG TYPE	TOTAL	N	%	Ν	%	N	%	N	%	
TOTAL	17,192	4,562	26.5	6,319	36.8	1,096	6.4	5,215	30.3	
Powder Cocaine	2,891	682	23.6	894	30.9	139	4.8	1,176	40.7	
Crack Cocaine	1,078	616	57.1	363	33.7	34	3.2	65	6.0	
Heroin	1,757	621	35.3	553	31.5	111	6.3	472	26.9	
Marijuana	980	367	37.4	128	13.1	254	25.9	231	23.6	
Methamphetamine	8,265	1,321	16.0	3,854	46.6	302	3.7	2,788	33.7	
Fentanyl	1,622	564	34.8	495	30.5	92	5.7	471	29.0	
Other	599	391	65.3	32	5.3	164	27.4	12	2.0	

¹ Of the 57,287 cases, in 17,692 the offender was sentenced under USSG Chapter Two, Part D (Drugs). Of these, 17,520 offenders were sentenced under §§2D1.1 (Drug Trafficking), 2D1.2 (Protected Locations), 2D1.5 (Continuing Criminal Enterprise), 2D1.6 (Use of a Communication Facility), 2D1.8 (Rent/Manage Drug Establishment), 2D1.10 (Endangering Human Life While Manufacturing), or 2D1.14 (Narco-Terrorism). Of these, 17,197 cases contained complete guideline application information. Of these 17,197 cases, five were excluded due to missing safety valve or mandatory minimum information. Descriptions of variables used in this table are provided in Appendix A.

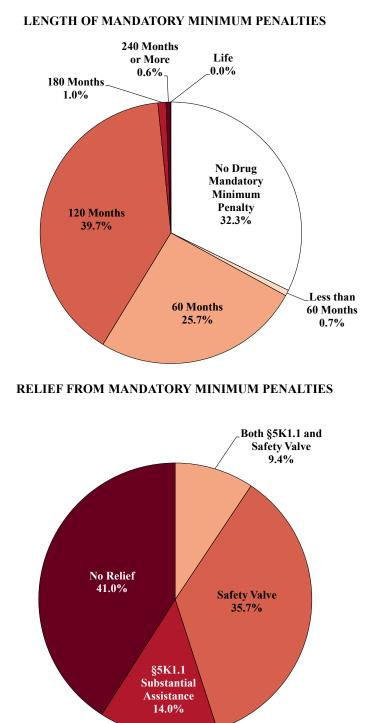
² This column includes 244 cases where the court indicated a variance based on the expanded safety valve eligibility under the First Step Act, but the offender was not eligible to receive the guideline safety valve reduction.

³ For offenders with no drug mandatory minimum penalty, use of the term 'safety valve' on this table means that the court indicated that the two-level reduction at §2D1.1 applied because the offender met the criteria set forth at §5C1.2.

⁴ For offenders with a drug mandatory minimum penalty, use of the term 'safety valve' on this table means that the court sentenced the offender without regard to any applicable mandatory minimum penalty (in accordance with the 'safety valve' provision of 18 U.S.C. § 3553(f), incorporated into the guidelines at §5C1.2).

⁵ Effective November 1, 2012, the safety valve reduction was added to §2D1.11 (Unlawfully Distributing a Listed Chemical). There were two offenders sentenced under §2D1.11 as the primary sentencing guideline in which the 2012 or later *Guidelines Manual* was applied with complete guideline application information. Of these cases, the safety valve reduction was not applied to any offenders.

Figure D-2



MANDATORY MINIMUM PENALTIES IN DRUG TRAFFICKING CASES¹ Fiscal Year 2021

¹ Of the 57,287 cases, in 17,692 the offender was sentenced under USSG Chapter Two, Part D (Drugs). Of these, 17,520 offenders were sentenced under §§2D1.1 (Drug Trafficking), 2D1.2 (Protected Locations), 2D1.5 (Continuing Criminal Enterprise), 2D1.6 (Use of a Communication Facility), 2D1.8 (Rent/Manage Drug Establishment), 2D1.10 (Endangering Human Life While Manufacturing), or 2D1.14 (Narco-Terrorism). Of these 17,520 cases, ten were excluded because the offender was convicted of a mandatory minimum penalty from one of the following statutes: 21 U.S.C. § 860a or 21 U.S.C. § 865. Descriptions of variables used in this figure are provided in Appendix A.

SENTENCE IMPOSED RELATIVE TO THE GUIDELINE RANGE FOR DRUG TRAFFICKING OFFENDERS¹ Fiscal Year 2021

		WITH GUIDEI		DEPARTURE									
		RANGE		UPWARD		§5K1.1		§5K3.1		DOWNWARD		VARIANCE ²	
DRUG TYPE	TOTAL	N	%	Ν	%	N	%	N	%	N	%	Ν	%
TOTAL	17,516	4,970	28.4	56	0.3	3,482	19.9	1,732	9.9	827	4.7	6,449	36.8
Powder Cocaine	2,934	1,035	35.3	7	0.2	557	19.0	130	4.4	124	4.2	1,081	36.8
Crack Cocaine	1,088	351	32.3	3	0.3	164	15.1	0	0.0	50	4.6	520	47.8
Heroin	1,783	547	30.7	16	0.9	359	20.1	110	6.2	84	4.7	667	37.4
Marijuana	996	443	44.5	2	0.2	110	11.0	47	4.7	38	3.8	356	35.7
Methamphetamine	8,455	1,992	23.6	12	0.1	1,867	22.1	1,260	14.9	431	5.1	2,893	34.2
Fentanyl	1,657	447	27.0	12	0.7	282	17.0	176	10.6	73	4.4	667	40.3
Other	603	155	25.7	4	0.7	143	23.7	9	1.5	27	4.5	265	43.9

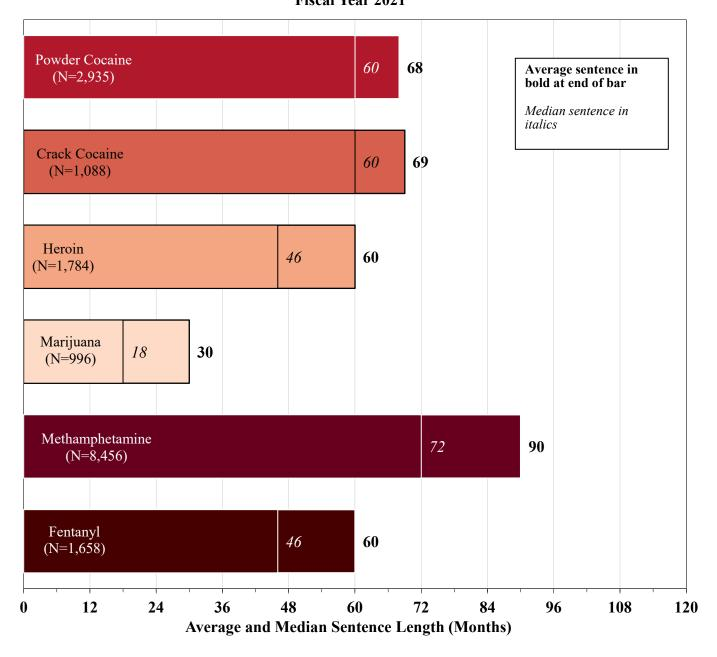
¹ Of the 57,287 cases, in 17,692 the offender was sentenced under USSG Chapter Two, Part D (Drugs). Of these, 17,520 offenders were sentenced under §§2D1.1 (Drug Trafficking), 2D1.2 (Protected Locations), 2D1.5 (Continuing Criminal Enterprise), 2D1.6 (Use of a Communication Facility), 2D1.8 (Rent/Manage Drug Establishment), 2D1.10 (Endangering Human Life While Manufacturing), or 2D1.14 (Narco-Terrorism). Of these 17,520 cases, four were excluded due to missing information from the submitted documents that prevented the comparison of the sentence and the guideline range. Descriptions of variables used in this table are provided in Appendix A.

 2 Of the 6,449 variance cases, in 593 cases the court cited First Step Act safety valve expansion as a reason for the sentence.

SOURCE: U.S. Sentencing Commission, 2021 Datafile, USSCFY21.

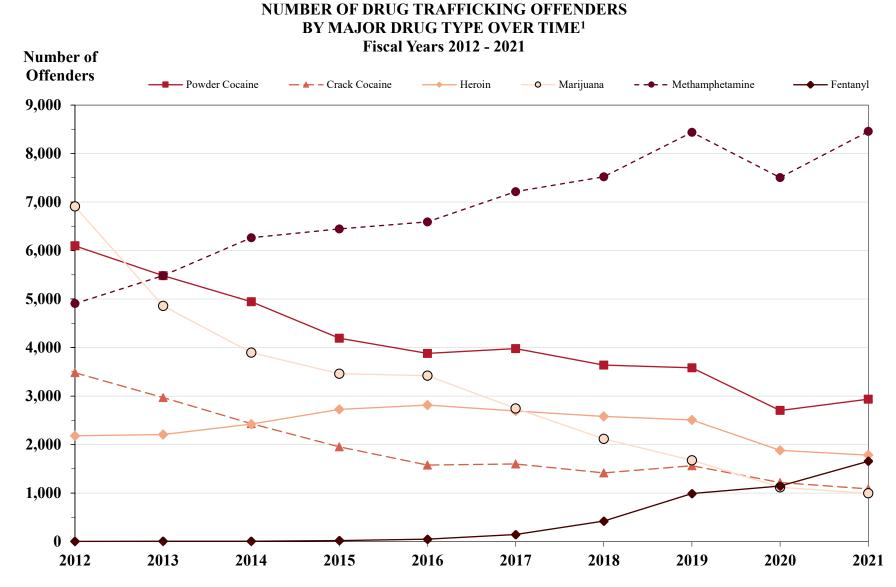
Figure D-3

SENTENCE LENGTH OF DRUG TRAFFICKING OFFENDERS BY MAJOR DRUG TYPE¹ Fiscal Year 2021



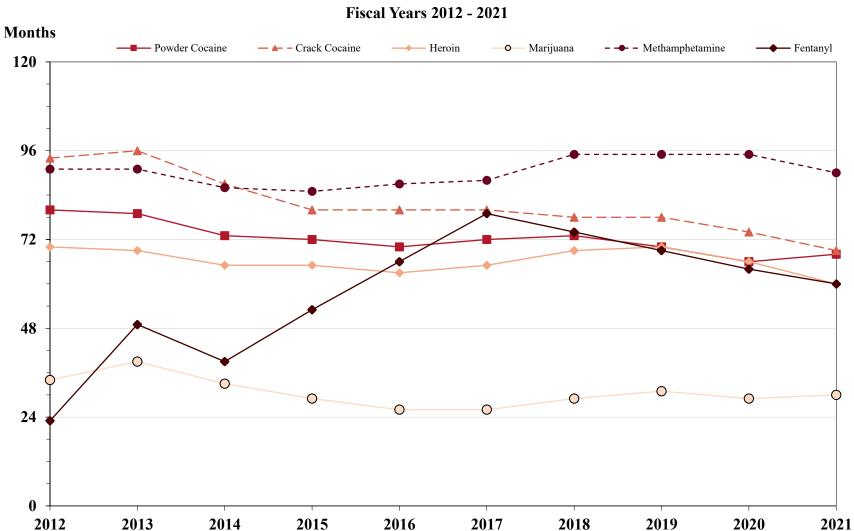
¹ Of the 57,287 cases, in 17,692 the offender was sentenced under USSG Chapter Two, Part D (Drugs). Of these, 17,520 offenders were sentenced under §§2D1.1 (Drug Trafficking), 2D1.2 (Protected Locations), 2D1.5 (Continuing Criminal Enterprise), 2D1.6 (Use of a Communication Facility), 2D1.8 (Rent/Manage Drug Establishment), 2D1.10 (Endangering Human Life While Manufacturing), or 2D1.14 (Narco-Terrorism). Sentences of 470 months or greater (including life) and probation were included in the sentence average computations as 470 months and zero months, respectively. The information in this figure includes conditions of confinement as described in USSG §5C1.1. Italicized numbers depict median values and the bolded numbers at the end of the bar indicate average values. Descriptions of variables used in this figure are provided in Appendix A.





¹ Only offenders sentenced under §§2D1.1 (Drug Trafficking), 2D1.2 (Protected Locations), 2D1.5 (Continuing Criminal Enterprise), 2D1.6 (Use of a Communication Facility), 2D1.8 (Rent/Manage Drug Establishment), 2D1.10 (Endangering Human Life While Manufacturing), or 2D1.14 (Narco-Terrorism) are depicted in this figure. Additional cases were excluded due to missing information on drug type. Descriptions of variables used in this figure are provided in Appendix A.






SENTENCE LENGTH OF DRUG TRAFFICKING OFFENDERS BY MAJOR DRUG TYPE OVER TIME¹ Fiscal Years 2012 - 2021


¹ Only offenders sentenced under §§2D1.1 (Drug Trafficking), 2D1.2 (Protected Locations), 2D1.5 (Continuing Criminal Enterprise), 2D1.6 (Use of a Communication Facility), 2D1.8 (Rent/Manage Drug Establishment), 2D1.10 (Endangering Human Life While Manufacturing), or 2D1.14 (Narco-Terrorism) are depicted in this figure. Sentences of 470 months or greater (including life) and probation were included in the sentence average computations as 470 months and zero months, respectively. The information in this figure includes conditions of confinement as described in USSG §5C1.1. Cases missing drug type or sentencing information were also excluded. Descriptions of variables used in this figure are provided in Appendix A.





¹ Only offenders sentenced under §§2D1.1 (Drug Trafficking), 2D1.2 (Protected Locations), 2D1.5 (Continuing Criminal Enterprise), 2D1.6 (Use of a Communication Facility), 2D1.8 (Rent/Manage Drug Establishment), 2D1.10 (Endangering Human Life While Manufacturing), or 2D1.14 (Narco-Terrorism) are depicted in this figure. Additional cases were excluded due to missing information on drug type. Descriptions of variables used in this figure are provided in Appendix A.





SENTENCE LENGTH OF DRUG TRAFFICKING OFFENDERS BY MAJOR DRUG TYPE OVER TIME¹ Fiscal Years 2012 - 2021

¹ Only offenders sentenced under §§2D1.1 (Drug Trafficking), 2D1.2 (Protected Locations), 2D1.5 (Continuing Criminal Enterprise), 2D1.6 (Use of a Communication Facility), 2D1.8 (Rent/Manage Drug Establishment), 2D1.10 (Endangering Human Life While Manufacturing), or 2D1.14 (Narco-Terrorism) are depicted in this figure. Sentences of 470 months or greater (including life) and probation were included in the sentence average computations as 470 months and zero months, respectively. The information in this figure includes conditions of confinement as described in USSG §5C1.1. Cases missing drug type or sentencing information were also excluded. Descriptions of variables used in this figure are provided in Appendix A.