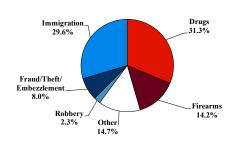
National

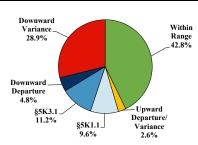
Fiscal Year 2021



Type of Crime

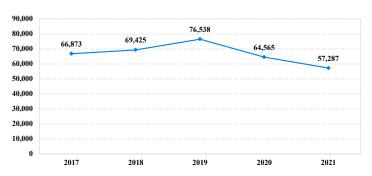


Sentence Imposed Relative to the Guideline Range

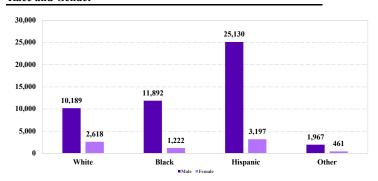


SENTENCING INFORMATION BY TYPE OF CRIME

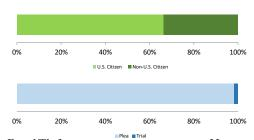
Number of Federal Offenders Over Time



Race and Gender



Citizenship, Guilty Pleas, and Trials



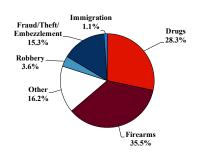
			Drug Fraud/Thef					Money	
_	TOTAL	Immigration	Trafficking	Firearms	/Embezzle	Robbery	Child Porn	Laundering	All Other
	57,287	16,937	17,608	8,151	4,571	1,300	1,215	1,028	6,477
Mean Sentence (months)	48	13	74	48	20	104	108	57	63
Median Sentence (months)	24	8	60	37	12	90	90	30	15
IMPRISONMENT									
Total Receiving Imprisonment	52,301	16,164	16,990	7,676	3,202	1,275	1,199	908	4,887
Prison Only	50,648	15,897	16,307	7,515	2,982	1,245	1,179	867	4,656
Up to 12 Months	13,306	9,091	1,311	567	889	31	21	147	1,249
13 to 60 Months	23,318	6,628	7,023	4,941	1,771	346	325	413	1,871
61 to 120 Months	8,709	170	5,023	1,659	256	477	463	168	493
Over 120 Months	5,315	8	2,950	348	66	391	370	139	1,043
Prison and Alternatives	1,653	267	683	161	220	30	20	41	231
PROBATION									
Total Receiving Probation	4,576	772	618	473	1,315	25	16	120	1,237
Probation Only	3,527	573	450	370	1,014	20	12	88	1,000
Probation and Alternatives	1,049	199	168	103	301	5	4	32	237
FINE ONLY	410	1	0	2	54	0	0	0	353

Northern District of Alabama

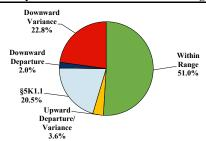
Fiscal Year 2021



Type of Crime

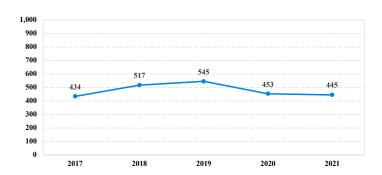


Sentence Imposed Relative to the Guideline Range

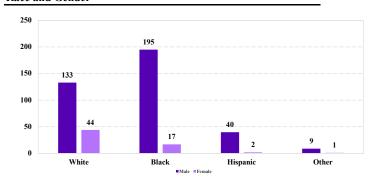


SENTENCING INFORMATION BY TYPE OF CRIME

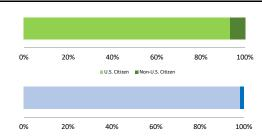
Number of Federal Offenders Over Time



Race and Gender



Citizenship, Guilty Pleas, and Trials



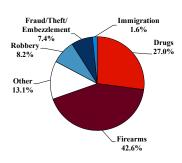
		Drug			Fraud/Theft	■ Plea ■ Trial		Money	
_	TOTAL	Immigration	Trafficking	Firearms	/Embezzle	Robbery	Child Porn	Laundering	All Other
	445	5	118	158	68	16	12	9	59
Mean Sentence (months)	64	27	98	51	22	96	127	70	61
Median Sentence (months)	37	21	81	37	13	78	123	37	0
IMPRISONMENT									
Total Receiving Imprisonment	371	5	114	141	48	16	12	8	27
Prison Only	361	5	111	138	46	16	12	6	27
Up to 12 Months	29	1	3	7	12	0	0	0	6
13 to 60 Months	176	4	35	88	29	6	0	4	10
61 to 120 Months	91	0	42	32	2	7	6	0	2
Over 120 Months	65	0	31	11	3	3	6	2	9
Prison and Alternatives	10	0	3	3	2	0	0	2	0
PROBATION									
Total Receiving Probation	54	0	4	17	20	0	0	1	12
Probation Only	32	0	2	11	13	0	0	0	6
Probation and Alternatives	22	0	2	6	7	0	0	1	6
FINE ONLY	20	0	0	0	0	0	0	0	20

Middle District of Alabama

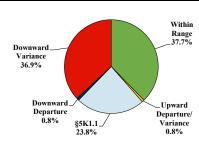
Fiscal Year 2021



Type of Crime

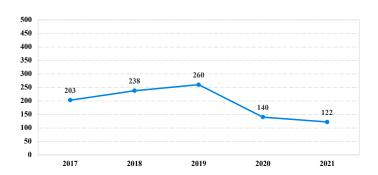


Sentence Imposed Relative to the Guideline Range

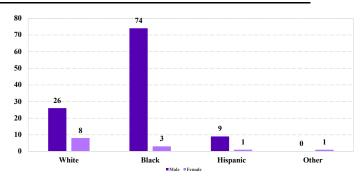


SENTENCING INFORMATION BY TYPE OF CRIME

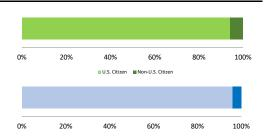
Number of Federal Offenders Over Time



Race and Gender



Citizenship, Guilty Pleas, and Trials



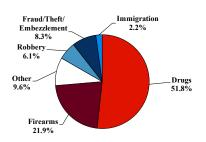
					Fraud/Theft			Money		
_	TOTAL	Immigration		Firearms	/Embezzle	Robbery	Child Porn	Laundering	All Other	
	122	2	32	52	9	10	3	4	10	
Mean Sentence (months)	63		94	49	17	95	98	138	9	
Median Sentence (months)	49		89	44	12	84	78	174	9	
IMPRISONMENT										
Total Receiving Imprisonment	111	2	31	50	6	10	3	4	5	
Prison Only	109	2	31	49	5	10	3	4	5	
Up to 12 Months	6	1	0	3	0	0	0	0	2	
13 to 60 Months	56	1	9	33	5	4	0	1	3	
61 to 120 Months	29	0	15	10	0	2	2	0	0	
Over 120 Months	18	0	7	3	0	4	1	3	0	
Prison and Alternatives	2	0	0	1	1	0	0	0	0	
PROBATION										
Total Receiving Probation	11	0	1	2	3	0	0	0	5	
Probation Only	9	0	0	2	3	0	0	0	4	
Probation and Alternatives	2	0	1	0	0	0	0	0	1	
FINE ONLY	0	0	0	0	0	0	0	0	0	

Southern District of Alabama

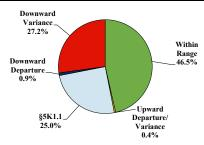
Fiscal Year 2021



Type of Crime

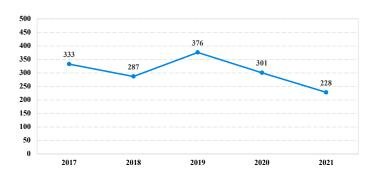


Sentence Imposed Relative to the Guideline Range

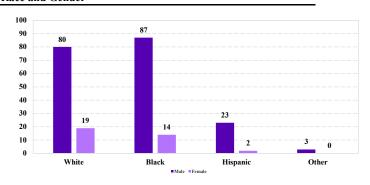


SENTENCING INFORMATION BY TYPE OF CRIME

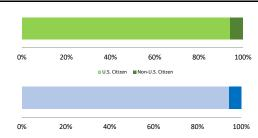
Number of Federal Offenders Over Time



Race and Gender



Citizenship, Guilty Pleas, and Trials



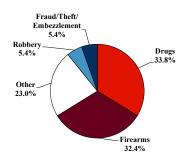
					Fraud/Theft			Money		
_	TOTAL	Immigration	Trafficking	Firearms	/Embezzle	Robbery	Child Porn	Laundering	All Other	
	228	5	118	50	19	14	3	1	18	
Mean Sentence (months)	71	19	86	45	10	118	210		64	
Median Sentence (months)	60	6	77	37	8	116	151		18	
IMPRISONMENT										
Total Receiving Imprisonment	220	5	117	49	17	14	3	1	14	
Prison Only	205	4	110	47	13	14	3	1	13	
Up to 12 Months	22	2	4	4	8	1	0	1	2	
13 to 60 Months	81	1	36	30	5	2	1	0	6	
61 to 120 Months	71	1	48	12	0	7	0	0	3	
Over 120 Months	31	0	22	1	0	4	2	0	2	
Prison and Alternatives	15	1	7	2	4	0	0	0	1	
PROBATION										
Total Receiving Probation	8	0	1	1	2	0	0	0	4	
Probation Only	7	0	1	0	2	0	0	0	4	
Probation and Alternatives	1	0	0	1	0	0	0	0	0	
FINE ONLY	0	0	0	0	0	0	0	0	0	

District of Alaska

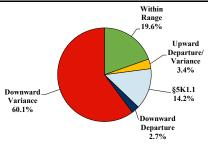
Fiscal Year 2021



Type of Crime

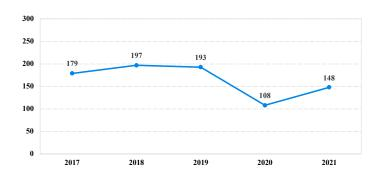


Sentence Imposed Relative to the Guideline Range

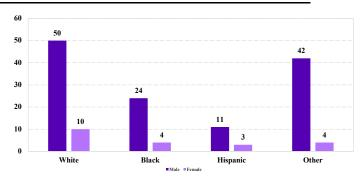


SENTENCING INFORMATION BY TYPE OF CRIME

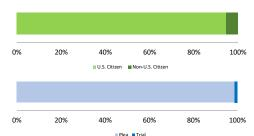
Number of Federal Offenders Over Time



Race and Gender



Citizenship, Guilty Pleas, and Trials



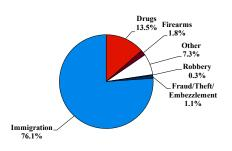
			Drug		Fraud/Theft	■ Plea	a ■ Trial	Money	
_	TOTAL	Immigration	Trafficking	Firearms	/Embezzle	Robbery	Child Porn	Laundering	All Other
	148	0	50	48	8	8	4	3	27
Mean Sentence (months)	53		62	40	8	71	129	22	60
Median Sentence (months)	36		49	33	3	58	150	6	10
IMPRISONMENT									
Total Receiving Imprisonment	134	0	50	47	4	8	4	3	18
Prison Only	125	0	44	46	3	8	4	3	17
Up to 12 Months	14	0	2	5	1	0	0	2	4
13 to 60 Months	69	0	23	32	2	4	1	1	6
61 to 120 Months	31	0	16	9	0	2	1	0	3
Over 120 Months	11	0	3	0	0	2	2	0	4
Prison and Alternatives	9	0	6	1	1	0	0	0	1
PROBATION									
Total Receiving Probation	14	0	0	1	4	0	0	0	9
Probation Only	14	0	0	1	4	0	0	0	9
Probation and Alternatives	0	0	0	0	0	0	0	0	0
FINE ONLY	0	0	0	0	0	0	0	0	0

District of Arizona

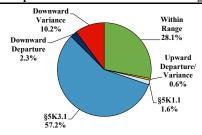
Fiscal Year 2021



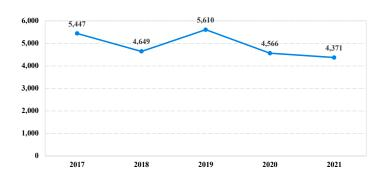
Type of Crime



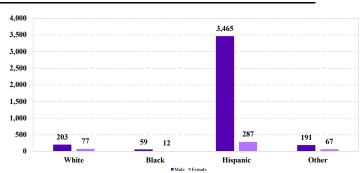
Sentence Imposed Relative to the Guideline Range



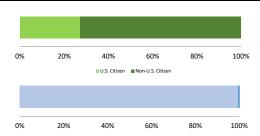
Number of Federal Offenders Over Time



Race and Gender



Citizenship, Guilty Pleas, and Trials



SENTENCING INFORMATION BY TYPE OF CRIME

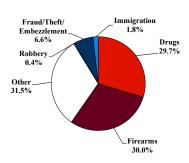
SERVIER CONVENTION		or ename	Drug		Fraud/Theft		■ Plea ■ Trial		
_	TOTAL	Immigration		Firearms	/Embezzle	Robbery	Child Porn	Laundering	All Other
	4,371	3,326	581	80	46	11	19	24	284
Mean Sentence (months)	15	10	24	25	10	80	82	51	40
Median Sentence (months)	8	6	18	18	0	57	90	33	21
IMPRISONMENT									
Total Receiving Imprisonment	4,099	3,191	534	64	22	11	19	19	239
Prison Only	3,976	3,166	465	60	21	11	17	19	217
Up to 12 Months	2,355	2,140	136	13	11	0	1	2	52
13 to 60 Months	1,508	1,025	290	42	9	6	5	9	122
61 to 120 Months	79	1	33	3	1	4	9	4	24
Over 120 Months	34	0	6	2	0	1	2	4	19
Prison and Alternatives	123	25	69	4	1	0	2	0	22
PROBATION									
Total Receiving Probation	271	135	47	16	24	0	0	5	44
Probation Only	256	129	43	15	24	0	0	5	40
Probation and Alternatives	15	6	4	1	0	0	0	0	4
FINE ONLY	1	0	0	0	0	0	0	0	1

Eastern District of Arkansas

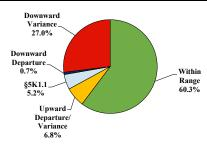
Fiscal Year 2021



Type of Crime

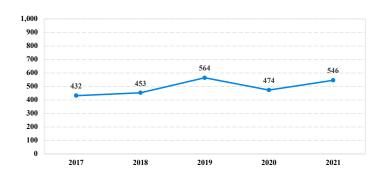


Sentence Imposed Relative to the Guideline Range

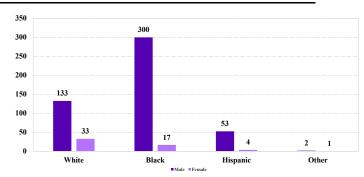


SENTENCING INFORMATION BY TYPE OF CRIME

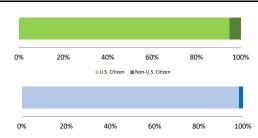
Number of Federal Offenders Over Time



Race and Gender



Citizenship, Guilty Pleas, and Trials



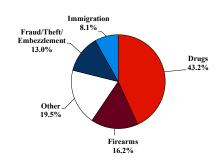
			Drug		Fraud/Theft	■ Ple	a Iriai	Money	
_	TOTAL	Immigration	Trafficking	Firearms	/Embezzle	Robbery	Child Porn	Laundering	All Other
	546	10	162	164	36	2	6	3	163
Mean Sentence (months)	56	10	79	74	13		101	41	25
Median Sentence (months)	36	7	63	60	6		88	33	4
IMPRISONMENT									
Total Receiving Imprisonment	496	10	147	158	18	1	6	2	154
Prison Only	491	10	145	158	18	1	6	2	151
Up to 12 Months	134	7	7	5	2	0	0	0	113
13 to 60 Months	181	3	54	79	16	0	2	1	26
61 to 120 Months	116	0	54	53	0	1	2	1	5
Over 120 Months	60	0	30	21	0	0	2	0	7
Prison and Alternatives	5	0	2	0	0	0	0	0	3
PROBATION									
Total Receiving Probation	50	0	15	6	18	1	0	1	9
Probation Only	45	0	13	5	16	1	0	1	9
Probation and Alternatives	5	0	2	1	2	0	0	0	0
FINE ONLY	0	0	0	0	0	0	0	0	0

Western District of Arkansas

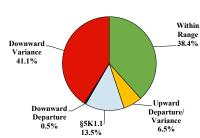
Fiscal Year 2021



Type of Crime



Sentence Imposed Relative to the Guideline Range

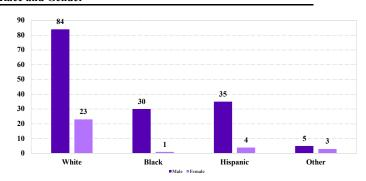


SENTENCING INFORMATION BY TYPE OF CRIME

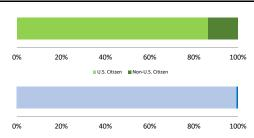
Number of Federal Offenders Over Time



Race and Gender



Citizenship, Guilty Pleas, and Trials



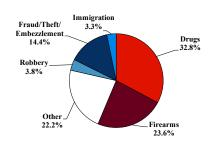
		Drug			Fraud/Theft	■ Pie	a Inai	Money	
_	TOTAL	Immigration	Trafficking	Firearms	/Embezzle	Robbery	Child Porn	Laundering	All Other
	185	15	79	30	24	0	8	5	24
Mean Sentence (months)	84	19	111	67	25		85	89	112
Median Sentence (months)	66	15	100	53	12		87	84	59
IMPRISONMENT									
Total Receiving Imprisonment	168	13	79	27	15	0	8	4	22
Prison Only	167	13	78	27	15	0	8	4	22
Up to 12 Months	9	3	1	1	3	0	0	0	1
13 to 60 Months	60	8	16	14	10	0	1	0	11
61 to 120 Months	60	2	38	8	1	0	6	3	2
Over 120 Months	38	0	23	4	1	0	1	1	8
Prison and Alternatives	1	0	1	0	0	0	0	0	0
PROBATION									
Total Receiving Probation	17	2	0	3	9	0	0	1	2
Probation Only	13	2	0	3	6	0	0	1	1
Probation and Alternatives	4	0	0	0	3	0	0	0	1
FINE ONLY	0	0	0	0	0	0	0	0	0

Northern District of California

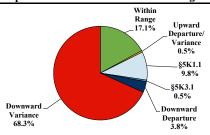
Fiscal Year 2021



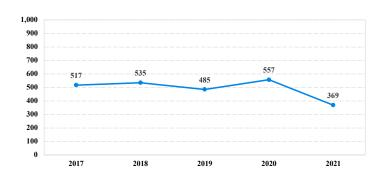
Type of Crime



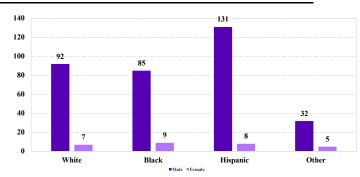
Sentence Imposed Relative to the Guideline Range



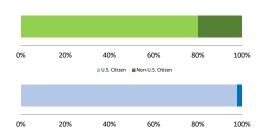
Number of Federal Offenders Over Time



Race and Gender



Citizenship, Guilty Pleas, and Trials



SENTENCING INFORMATION BY TYPE OF CRIME

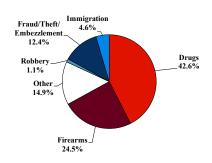
SEIVIENCHIO INFORMATIO	VDI IIII	or emine	Drug		Fraud/Theft	■ Ple	a Trial	Money	
_	TOTAL	Immigration		Firearms	/Embezzle	Robbery	Child Porn	Laundering	All Other
	369	12	121	87	53	14	22	7	53
Mean Sentence (months)	40	19	41	33	20	53	53	66	61
Median Sentence (months)	24	19	24	30	10	51	42	48	14
IMPRISONMENT									
Total Receiving Imprisonment	315	11	106	80	37	12	21	6	42
Prison Only	305	11	103	78	32	12	21	6	42
Up to 12 Months	59	2	24	14	10	0	0	0	9
13 to 60 Months	182	9	51	57	19	10	14	3	19
61 to 120 Months	45	0	23	5	2	1	6	1	7
Over 120 Months	19	0	5	2	1	1	1	2	7
Prison and Alternatives	10	0	3	2	5	0	0	0	0
PROBATION									
Total Receiving Probation	53	1	15	7	15	2	1	1	11
Probation Only	31	1	12	2	7	1	0	1	7
Probation and Alternatives	22	0	3	5	8	1	1	0	4
FINE ONLY	1	0	0	0	1	0	0	0	0

Eastern District of California

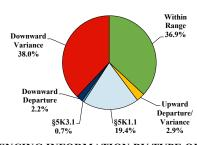
Fiscal Year 2021



Type of Crime

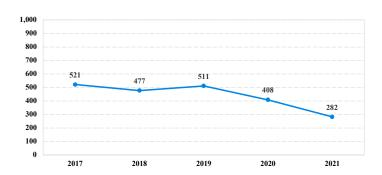


Sentence Imposed Relative to the Guideline Range

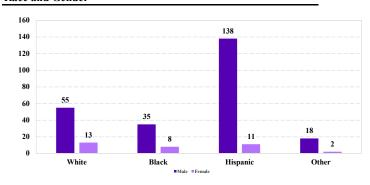


SENTENCING INFORMATION BY TYPE OF CRIME

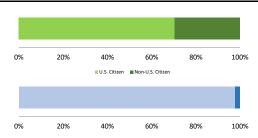
Number of Federal Offenders Over Time



Race and Gender



Citizenship, Guilty Pleas, and Trials



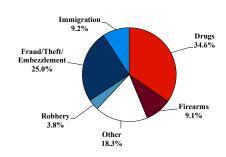
			Drug		Fraud/Theft	Title Title		Money	
_	TOTAL	Immigration	Trafficking	Firearms	/Embezzle	Robbery	Child Porn	Laundering	All Other
	282	13	120	69	35	3	5	2	35
Mean Sentence (months)	57	21	67	49	34	110	116		59
Median Sentence (months)	42	18	57	42	24	60	126		21
IMPRISONMENT									
Total Receiving Imprisonment	265	13	119	65	31	3	5	2	27
Prison Only	258	13	115	64	31	3	5	2	25
Up to 12 Months	31	1	10	5	10	0	0	0	5
13 to 60 Months	135	11	53	42	12	2	2	1	12
61 to 120 Months	66	1	40	15	8	0	0	1	1
Over 120 Months	26	0	12	2	1	1	3	0	7
Prison and Alternatives	7	0	4	1	0	0	0	0	2
PROBATION									
Total Receiving Probation	16	0	1	4	3	0	0	0	8
Probation Only	12	0	0	4	2	0	0	0	6
Probation and Alternatives	4	0	1	0	1	0	0	0	2
FINE ONLY	1	0	0	0	1	0	0	0	0

Central District of California

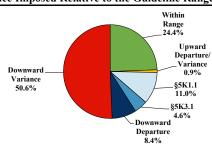
Fiscal Year 2021



Type of Crime

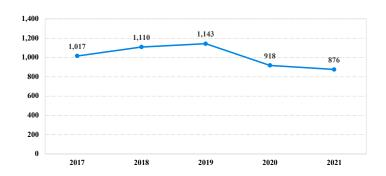


Sentence Imposed Relative to the Guideline Range



SENTENCING INFORMATION BY TYPE OF CRIME

Number of Federal Offenders Over Time



Hispanic

Other

Citizenship, Guilty Pleas, and Trials

White



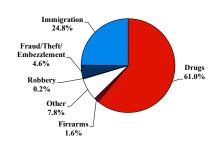
			9			Fraud/Theft			Money		
	TOTAL	Immigration	Trafficking	Firearms	/Embezzle	Robbery	Child Porn	Laundering	All Other		
	876	81	301	80	219	33	26	20	116		
Mean Sentence (months)	46	20	69	35	23	83	77	47	40		
Median Sentence (months)	27	15	57	30	12	72	53	15	12		
IMPRISONMENT											
Total Receiving Imprisonment	734	74	280	73	162	33	25	17	70		
Prison Only	675	74	266	72	132	31	25	15	60		
Up to 12 Months	86	24	12	6	29	0	0	4	11		
13 to 60 Months	389	48	132	54	86	14	14	9	32		
61 to 120 Months	131	2	82	12	10	12	7	1	5		
Over 120 Months	69	0	40	0	7	5	4	1	12		
Prison and Alternatives	59	0	14	1	30	2	0	2	10		
PROBATION											
Total Receiving Probation	136	7	21	7	56	0	1	3	41		
Probation Only	88	5	14	4	41	0	0	1	23		
Probation and Alternatives	48	2	7	3	15	0	1	2	18		
FINE ONLY	6	0	0	0	1	0	0	0	5		

Southern District of California

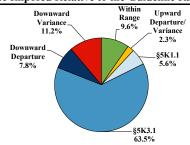
Fiscal Year 2021



Type of Crime

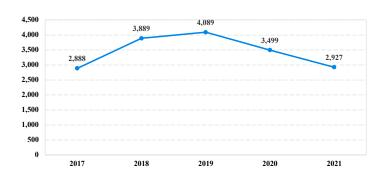


Sentence Imposed Relative to the Guideline Range

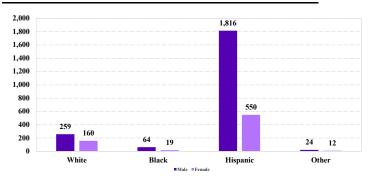


SENTENCING INFORMATION BY TYPE OF CRIME

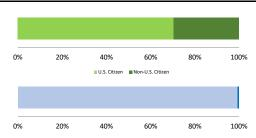
Number of Federal Offenders Over Time



Race and Gender



Citizenship, Guilty Pleas, and Trials



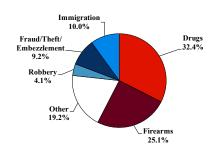
		Drug			Fraud/Theft	■Plea ■Trial		Money		
_	TOTAL	Immigration	Trafficking	Firearms	/Embezzle	Robbery	Child Porn	Laundering	All Other	
	2,927	726	1,761	48	134	7	16	87	148	
Mean Sentence (months)	25	11	32	27	13	56	58	36	7	
Median Sentence (months)	18	8	24	24	10	52	54	15	0	
IMPRISONMENT										
Total Receiving Imprisonment	2,799	697	1,730	43	115	7	16	81	110	
Prison Only	2,581	673	1,568	42	100	7	15	69	107	
Up to 12 Months	759	421	173	7	48	0	0	18	92	
13 to 60 Months	1,579	244	1,194	32	50	5	8	34	12	
61 to 120 Months	213	8	182	3	1	2	7	9	1	
Over 120 Months	30	0	19	0	1	0	0	8	2	
Prison and Alternatives	218	24	162	1	15	0	1	12	3	
PROBATION										
Total Receiving Probation	128	29	31	5	19	0	0	6	38	
Probation Only	91	21	17	4	11	0	0	2	36	
Probation and Alternatives	37	8	14	1	8	0	0	4	2	
FINE ONLY	0	0	0	0	0	0	0	0	0	

District of Colorado

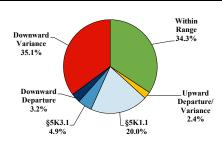
Fiscal Year 2021



Type of Crime

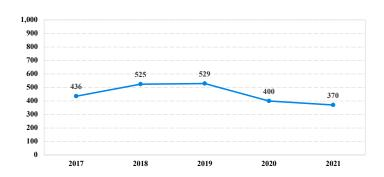


Sentence Imposed Relative to the Guideline Range

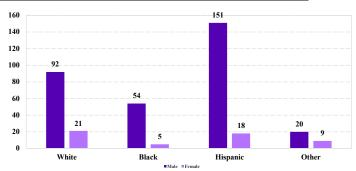


SENTENCING INFORMATION BY TYPE OF CRIME

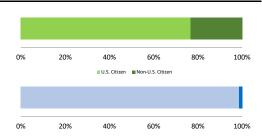
Number of Federal Offenders Over Time



Race and Gender



Citizenship, Guilty Pleas, and Trials



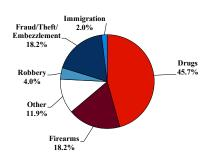
			Drug		Fraud/Theft	■ Ple	a Trial	Money	
	TOTAL	Immigration	Trafficking	Firearms	/Embezzle	Robbery	Child Porn	Laundering	All Other
	370	37	119	93	34	15	3	9	60
Mean Sentence (months)	45	23	60	47	22	94	101	20	25
Median Sentence (months)	31	21	51	41	6	96	90	9	12
IMPRISONMENT									
Total Receiving Imprisonment	331	36	114	88	21	15	3	7	47
Prison Only	325	36	113	88	18	14	3	7	46
Up to 12 Months	39	7	8	4	4	0	0	3	13
13 to 60 Months	193	29	57	61	11	4	1	3	27
61 to 120 Months	69	0	34	21	3	5	1	1	4
Over 120 Months	24	0	14	2	0	5	1	0	2
Prison and Alternatives	6	0	1	0	3	1	0	0	1
PROBATION									
Total Receiving Probation	39	1	5	5	13	0	0	2	13
Probation Only	31	1	5	3	10	0	0	2	10
Probation and Alternatives	8	0	0	2	3	0	0	0	3
FINE ONLY	0	0	0	0	0	0	0	0	0

District of Connecticut

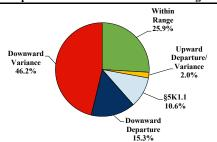
Fiscal Year 2021



Type of Crime

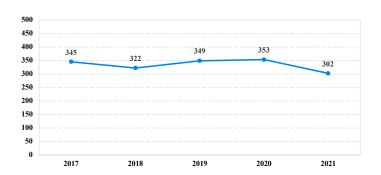


Sentence Imposed Relative to the Guideline Range

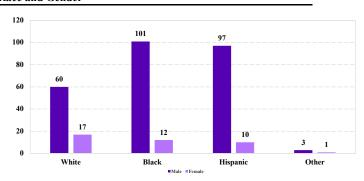


SENTENCING INFORMATION BY TYPE OF CRIME

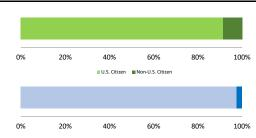
Number of Federal Offenders Over Time



Race and Gender



Citizenship, Guilty Pleas, and Trials



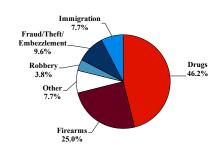
			Drug		Fraud/Theft	■ Pie	a Iriai	Money	
_	TOTAL	Immigration	Trafficking	Firearms	/Embezzle	Robbery	Child Porn	Laundering	All Other
	302	6	137	55	55	12	3	4	30
Mean Sentence (months)	36	6	40	31	16	65	74	32	58
Median Sentence (months)	24	3	32	30	6	41	70	15	19
IMPRISONMENT									
Total Receiving Imprisonment	245	6	121	45	35	11	3	4	20
Prison Only	225	6	110	43	32	10	3	4	17
Up to 12 Months	50	4	20	7	14	1	0	1	3
13 to 60 Months	122	2	60	30	15	5	1	2	7
61 to 120 Months	42	0	25	6	3	2	2	1	3
Over 120 Months	11	0	5	0	0	2	0	0	4
Prison and Alternatives	20	0	11	2	3	1	0	0	3
PROBATION									
Total Receiving Probation	57	0	16	10	20	1	0	0	10
Probation Only	43	0	12	10	12	1	0	0	8
Probation and Alternatives	14	0	4	0	8	0	0	0	2
FINE ONLY	0	0	0	0	0	0	0	0	0

District of Delaware

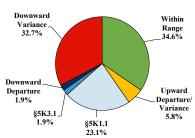
Fiscal Year 2021



Type of Crime



Sentence Imposed Relative to the Guideline Range

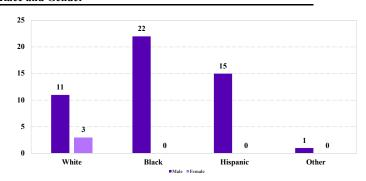


SENTENCING INFORMATION BY TYPE OF CRIME

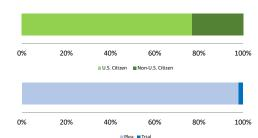
Number of Federal Offenders Over Time



Race and Gender



Citizenship, Guilty Pleas, and Trials



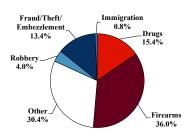
			Drug		Fraud/Theft	Ple	a Trial	Money	
_	TOTAL	Immigration	Trafficking	Firearms	/Embezzle	Robbery	Child Porn	Laundering	All Other
	52	4	24	13	5	2	1	0	3
Mean Sentence (months)	55	20	66	49	9				72
Median Sentence (months)	49	16	64	36	5				60
IMPRISONMENT									
Total Receiving Imprisonment	48	4	24	12	2	2	1	0	3
Prison Only	46	4	22	12	2	2	1	0	3
Up to 12 Months	6	2	0	3	1	0	0	0	0
13 to 60 Months	19	2	9	4	1	0	1	0	2
61 to 120 Months	18	0	10	5	0	2	0	0	1
Over 120 Months	3	0	3	0	0	0	0	0	0
Prison and Alternatives	2	0	2	0	0	0	0	0	0
PROBATION									
Total Receiving Probation	4	0	0	1	3	0	0	0	0
Probation Only	2	0	0	1	1	0	0	0	0
Probation and Alternatives	2	0	0	0	2	0	0	0	0
FINE ONLY	0	0	0	0	0	0	0	0	0

District of Columbia

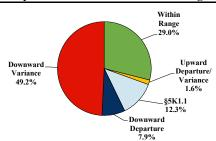
Fiscal Year 2021



Type of Crime

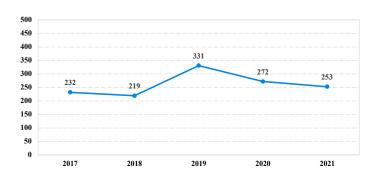


Sentence Imposed Relative to the Guideline Range

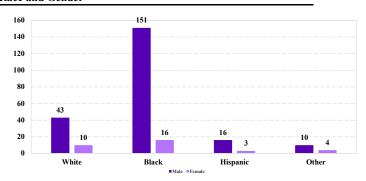


SENTENCING INFORMATION BY TYPE OF CRIME

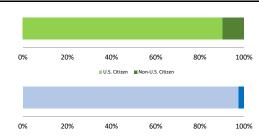
Number of Federal Offenders Over Time



Race and Gender



Citizenship, Guilty Pleas, and Trials



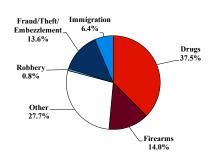
			Drug		Fraud/Theft	■ Ple	a Trial	Money	
_	TOTAL	Immigration	Trafficking	Firearms	/Embezzle	Robbery	Child Porn	Laundering	All Other
	253	2	38	91	34	10	21	12	45
Mean Sentence (months)	38		53	28	20	70	81	42	30
Median Sentence (months)	24		25	24	14	50	71	33	12
IMPRISONMENT									
Total Receiving Imprisonment	228	2	37	88	25	10	21	9	36
Prison Only	215	2	32	86	22	8	21	9	35
Up to 12 Months	33	0	5	11	2	0	0	1	14
13 to 60 Months	142	2	18	70	19	4	8	4	17
61 to 120 Months	27	0	3	5	1	3	10	3	2
Over 120 Months	13	0	6	0	0	1	3	1	2
Prison and Alternatives	13	0	5	2	3	2	0	0	1
PROBATION									
Total Receiving Probation	25	0	1	3	9	0	0	3	9
Probation Only	20	0	1	3	7	0	0	3	6
Probation and Alternatives	5	0	0	0	2	0	0	0	3
FINE ONLY	0	0	0	0	0	0	0	0	0

Northern District of Florida

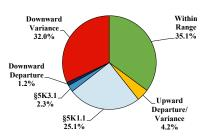
Fiscal Year 2021



Type of Crime

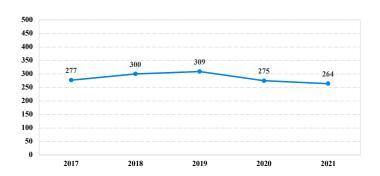


Sentence Imposed Relative to the Guideline Range

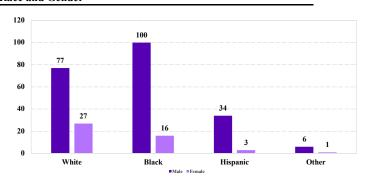


SENTENCING INFORMATION BY TYPE OF CRIME

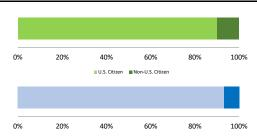
Number of Federal Offenders Over Time



Race and Gender



Citizenship, Guilty Pleas, and Trials



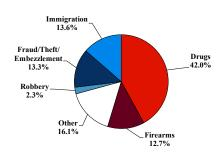
			Drug Fraud/Theft		■ Plea ■ Trial		Money		
_	TOTAL	Immigration	Trafficking	Firearms	/Embezzle	Robbery	Child Porn	Laundering	All Other
	264	17	95	37	36	2	14	11	52
Mean Sentence (months)	79	11	98	83	18		120	60	96
Median Sentence (months)	40	4	60	72	12		120	58	21
IMPRISONMENT									
Total Receiving Imprisonment	238	17	93	36	27	2	14	11	38
Prison Only	227	17	85	36	25	2	14	11	37
Up to 12 Months	35	11	8	1	7	0	0	0	8
13 to 60 Months	91	6	29	16	16	0	5	7	12
61 to 120 Months	50	0	25	11	2	1	4	4	3
Over 120 Months	51	0	23	8	0	1	5	0	14
Prison and Alternatives	11	0	8	0	2	0	0	0	1
PROBATION									
Total Receiving Probation	23	0	2	1	9	0	0	0	11
Probation Only	21	0	2	1	7	0	0	0	11
Probation and Alternatives	2	0	0	0	2	0	0	0	0
FINE ONLY	3	0	0	0	0	0	0	0	3

Middle District of Florida

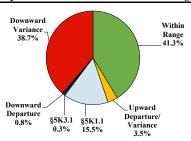
Fiscal Year 2021



Type of Crime

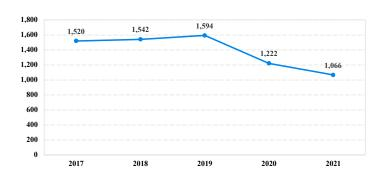


Sentence Imposed Relative to the Guideline Range

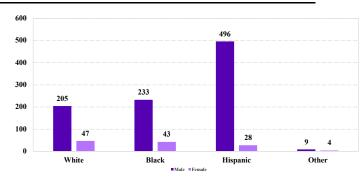


SENTENCING INFORMATION BY TYPE OF CRIME

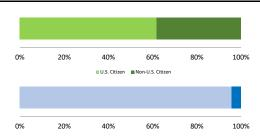
Number of Federal Offenders Over Time



Race and Gender



Citizenship, Guilty Pleas, and Trials



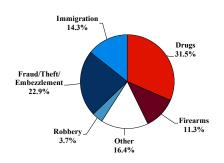
			Drug		Fraud/Theft	■ Pie	a Inai	Money	
_	TOTAL	Immigration	Trafficking	Firearms	/Embezzle	Robbery	Child Porn	Laundering	All Other
	1,066	145	445	135	142	24	39	19	117
Mean Sentence (months)	79	9	100	81	23	136	122	52	129
Median Sentence (months)	60	6	87	60	12	98	110	37	40
IMPRISONMENT									
Total Receiving Imprisonment	948	125	437	131	82	23	39	16	95
Prison Only	941	125	432	130	81	23	39	16	95
Up to 12 Months	131	84	6	9	15	1	0	2	14
13 to 60 Months	306	41	109	59	49	4	6	7	31
61 to 120 Months	307	0	213	36	14	8	19	6	11
Over 120 Months	197	0	104	26	3	10	14	1	39
Prison and Alternatives	7	0	5	1	1	0	0	0	0
PROBATION									
Total Receiving Probation	117	20	8	4	60	1	0	3	21
Probation Only	79	20	6	3	36	0	0	2	12
Probation and Alternatives	38	0	2	1	24	1	0	1	9
FINE ONLY	1	0	0	0	0	0	0	0	1

Southern District of Florida

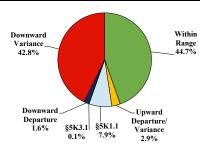
Fiscal Year 2021



Type of Crime

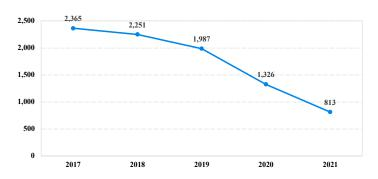


Sentence Imposed Relative to the Guideline Range



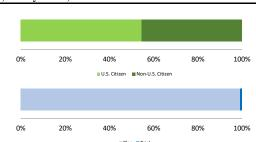
SENTENCING INFORMATION BY TYPE OF CRIME

Number of Federal Offenders Over Time



| A00 | 378 | 378 | 378 | 378 | 378 | 378 | 378 | 378 | 378 | 378 | 378 | 378 | 378 | 378 | 378 | 378 | 378 | 378 | 378 | 378 | 378 | 378 | 378 | 378 | 378 | 378 | 378 | 378 | 378 | 378 | 378 | 378 | 378 | 378 | 378 | 378 | 378 | 378 | 378 | 378 | 378 | 378 | 378 | 378 | 378 | 378 | 378 | 378 | 378 | 378 | 378 | 378 | 378 | 378 | 378 | 378 | 378 | 378 | 378 | 378 | 378 | 378 | 378 | 378 | 378 | 378 | 378 | 378 | 378 | 378 | 378 | 378 | 378 | 378 | 378 | 378 | 378 | 378 | 378 | 378 | 378 | 378 | 378 | 378 | 378 | 378 | 378 | 378 | 378 | 378 | 378 | 378 | 378 | 378 | 378 | 378 | 378 | 378 | 378 | 378 | 378 | 378 | 378 | 378 | 378 | 378 | 378 | 378 | 378 | 378 | 378 | 378 | 378 | 378 | 378 | 378 | 378 | 378 | 378 | 378 | 378 | 378 | 378 | 378 | 378 | 378 | 378 | 378 | 378 | 378 | 378 | 378 | 378 | 378 | 378 | 378 | 378 | 378 | 378 | 378 | 378 | 378 | 378 | 378 | 378 | 378 | 378 | 378 | 378 | 378 | 378 | 378 | 378 | 378 | 378 | 378 | 378 | 378 | 378 | 378 | 378 | 378 | 378 | 378 | 378 | 378 | 378 | 378 | 378 | 378 | 378 | 378 | 378 | 378 | 378 | 378 | 378 | 378 | 378 | 378 | 378 | 378 | 378 | 378 | 378 | 378 | 378 | 378 | 378 | 378 | 378 | 378 | 378 | 378 | 378 | 378 | 378 | 378 | 378 | 378 | 378 | 378 | 378 | 378 | 378 | 378 | 378 | 378 | 378 | 378 | 378 | 378 | 378 | 378 | 378 | 378 | 378 | 378 | 378 | 378 | 378 | 378 | 378 | 378 | 378 | 378 | 378 | 378 | 378 | 378 | 378 | 378 | 378 | 378 | 378 | 378 | 378 | 378 | 378 | 378 | 378 | 378 | 378 | 378 | 378 | 378 | 378 | 378 | 378 | 378 | 378 | 378 | 378 | 378 | 378 | 378 | 378 | 378 | 378 | 378 | 378 | 378 | 378 | 378 | 378 | 378 | 378 | 378 | 378 | 378 | 378 | 378 | 378 | 378 | 378 | 378 | 378 | 378 | 378 | 378 | 378 | 378 | 378 | 378 | 378 | 378 | 378 | 378 | 378 | 378 | 378 | 378 | 378 | 378 | 378 | 378 | 378 | 378 | 378 | 378 | 378 | 378 | 378 | 378 | 378 | 378 | 378 | 378 | 378 | 378 | 378 | 378 | 378 | 378 | 378 | 378 | 378 | 378 | 378 | 378 | 378 | 378 | 378 | 378 | 378 | 378 | 378 | 378 | 378 | 378 | 378 | 378 | 378 | 378 | 378 | 378 | 378 | 378 | 378 | 378

Citizenship, Guilty Pleas, and Trials



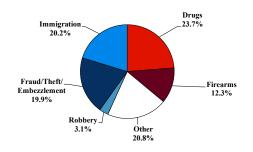
			Drug		Fraud/Theft	■ Pie	a Iriai	Money	
_	TOTAL	Immigration	Trafficking	Firearms	/Embezzle	Robbery	Child Porn	Laundering	All Other
	813	116	256	92	186	30	18	56	59
Mean Sentence (months)	54	13	71	63	34	95	76	40	99
Median Sentence (months)	36	6	65	41	24	75	70	32	27
IMPRISONMENT									
Total Receiving Imprisonment	762	114	252	89	158	30	18	49	52
Prison Only	725	111	244	86	149	29	17	45	44
Up to 12 Months	119	71	12	6	16	0	0	4	10
13 to 60 Months	351	36	97	50	108	11	6	30	13
61 to 120 Months	173	2	104	19	17	8	7	10	6
Over 120 Months	82	2	31	11	8	10	4	1	15
Prison and Alternatives	37	3	8	3	9	1	1	4	8
PROBATION									
Total Receiving Probation	50	2	4	3	28	0	0	7	6
Probation Only	30	0	0	2	21	0	0	3	4
Probation and Alternatives	20	2	4	1	7	0	0	4	2
FINE ONLY	1	0	0	0	0	0	0	0	1

Northern District of Georgia

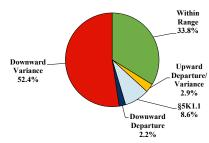
Fiscal Year 2021



Type of Crime

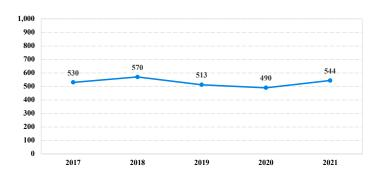


Sentence Imposed Relative to the Guideline Range

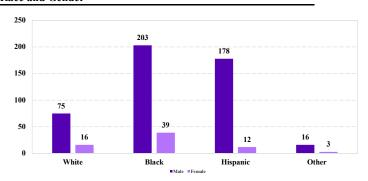


SENTENCING INFORMATION BY TYPE OF CRIME

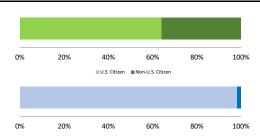
Number of Federal Offenders Over Time



Race and Gender



Citizenship, Guilty Pleas, and Trials



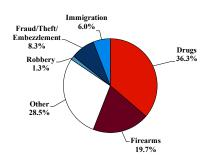
			Drug		Fraud/Theft	■ Pie	a Inai	Money	
_	TOTAL	Immigration	Trafficking	Firearms	/Embezzle	Robbery	Child Porn	Laundering	All Other
	544	110	129	67	108	17	20	25	68
Mean Sentence (months)	57	5	89	49	27	139	89	67	104
Median Sentence (months)	31	3	70	42	21	120	60	46	24
IMPRISONMENT									
Total Receiving Imprisonment	493	107	127	60	82	17	20	24	56
Prison Only	476	107	121	57	77	16	20	24	54
Up to 12 Months	106	85	1	4	8	0	0	1	7
13 to 60 Months	210	22	47	35	57	3	12	16	18
61 to 120 Months	91	0	40	16	11	6	6	3	9
Over 120 Months	69	0	33	2	1	7	2	4	20
Prison and Alternatives	17	0	6	3	5	1	0	0	2
PROBATION									
Total Receiving Probation	51	3	2	7	26	0	0	1	12
Probation Only	24	0	1	4	10	0	0	1	8
Probation and Alternatives	27	3	1	3	16	0	0	0	4
FINE ONLY	0	0	0	0	0	0	0	0	0

Middle District of Georgia

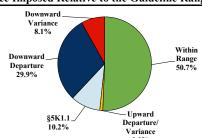
Fiscal Year 2021



Type of Crime

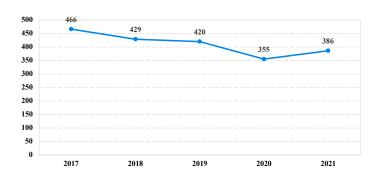


Sentence Imposed Relative to the Guideline Range

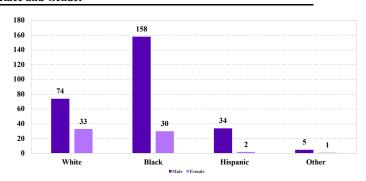


SENTENCING INFORMATION BY TYPE OF CRIME

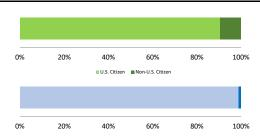
Number of Federal Offenders Over Time



Race and Gender



Citizenship, Guilty Pleas, and Trials



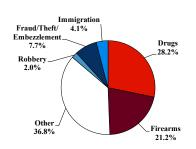
			Drug		Fraud/Theft	■ Ple	a Trial	Money	
_	TOTAL	Immigration	Trafficking	Firearms	/Embezzle	Robbery	Child Porn	Laundering	All Other
	386	23	135	76	32	5	5	1	109
Mean Sentence (months)	53	7	84	66	16	60	105		22
Median Sentence (months)	30	5	60	60	7	72	108		0
IMPRISONMENT									
Total Receiving Imprisonment	299	23	128	73	22	5	5	1	42
Prison Only	298	23	128	73	21	5	5	1	42
Up to 12 Months	48	17	7	2	7	0	0	0	15
13 to 60 Months	131	6	56	34	13	2	1	1	18
61 to 120 Months	77	0	34	33	1	3	3	0	3
Over 120 Months	42	0	31	4	0	0	1	0	6
Prison and Alternatives	1	0	0	0	1	0	0	0	0
PROBATION									
Total Receiving Probation	56	0	7	3	9	0	0	0	37
Probation Only	52	0	6	2	9	0	0	0	35
Probation and Alternatives	4	0	1	1	0	0	0	0	2
FINE ONLY	31	0	0	0	1	0	0	0	30

Southern District of Georgia

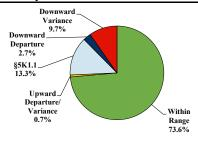
Fiscal Year 2021



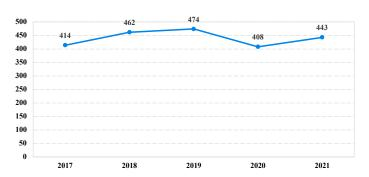
Type of Crime



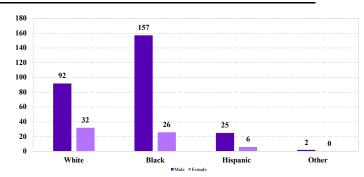
Sentence Imposed Relative to the Guideline Range



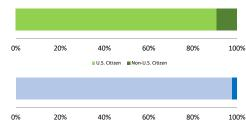
Number of Federal Offenders Over Time



Race and Gender



Citizenship, Guilty Pleas, and Trials



SENTENCING INFORMATION BY TYPE OF CRIME

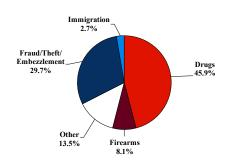
		Drug		Fraud/Theft	■ Ple	a Trial			
_	TOTAL	Immigration		Firearms	/Embezzle	Robbery	Child Porn	Laundering	All Other
	443	18	119	94	34	9	9	3	157
Mean Sentence (months)	53	5	94	62	23	132	97	186	19
Median Sentence (months)	27	1	84	56	12	111	68	140	0
IMPRISONMENT									
Total Receiving Imprisonment	352	18	110	92	28	9	9	3	83
Prison Only	347	18	109	92	26	9	9	3	81
Up to 12 Months	84	15	6	4	8	0	0	0	51
13 to 60 Months	131	3	33	55	15	1	3	1	20
61 to 120 Months	76	0	33	29	3	4	4	0	3
Over 120 Months	56	0	37	4	0	4	2	2	7
Prison and Alternatives	5	0	1	0	2	0	0	0	2
PROBATION									
Total Receiving Probation	57	0	9	2	6	0	0	0	40
Probation Only	53	0	7	2	5	0	0	0	39
Probation and Alternatives	4	0	2	0	1	0	0	0	1
FINE ONLY	34	0	0	0	0	0	0	0	34

District of Guam

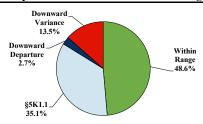
Fiscal Year 2021



Type of Crime

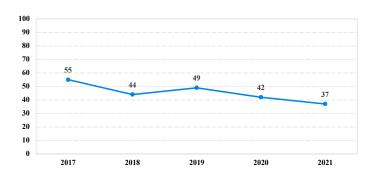


Sentence Imposed Relative to the Guideline Range

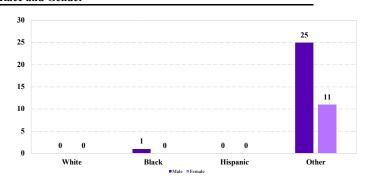


SENTENCING INFORMATION BY TYPE OF CRIME

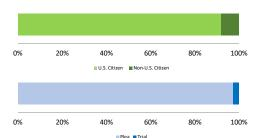
Number of Federal Offenders Over Time



Race and Gender



Citizenship, Guilty Pleas, and Trials



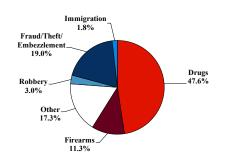
			Drug		Fraud/Theft	■ Ple	a Trial	Money	
_	TOTAL	Immigration	Trafficking	Firearms	/Embezzle	Robbery	Child Porn	Laundering	All Other
	37	1	17	3	11	0	0	1	4
Mean Sentence (months)	35		48	35	19				9
Median Sentence (months)	30		57	37	6				0
IMPRISONMENT									
Total Receiving Imprisonment	29	1	15	3	8	0	0	1	1
Prison Only	28	1	14	3	8	0	0	1	1
Up to 12 Months	7	1	1	0	5	0	0	0	0
13 to 60 Months	12	0	6	3	2	0	0	0	1
61 to 120 Months	9	0	7	0	1	0	0	1	0
Over 120 Months	0	0	0	0	0	0	0	0	0
Prison and Alternatives	1	0	1	0	0	0	0	0	0
PROBATION									
Total Receiving Probation	8	0	2	0	3	0	0	0	3
Probation Only	8	0	2	0	3	0	0	0	3
Probation and Alternatives	0	0	0	0	0	0	0	0	0
FINE ONLY	0	0	0	0	0	0	0	0	0

District of Hawaii

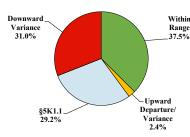
Fiscal Year 2021



Type of Crime

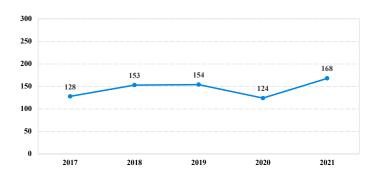


Sentence Imposed Relative to the Guideline Range

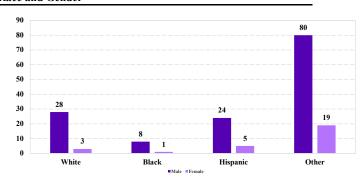


SENTENCING INFORMATION BY TYPE OF CRIME

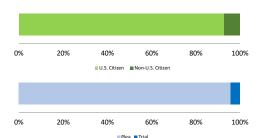
Number of Federal Offenders Over Time



Race and Gender



Citizenship, Guilty Pleas, and Trials



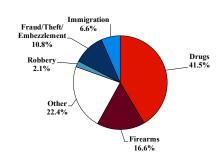
			Drug		Fraud/Theft	Ple	a Trial	Money	
_	TOTAL	Immigration	Trafficking	Firearms	/Embezzle	Robbery	Child Porn	Laundering	All Other
	168	3	79	19	32	5	3	1	26
Mean Sentence (months)	55	7	81	26	31	62	78		28
Median Sentence (months)	36	5	65	27	18	51	84		12
IMPRISONMENT									
Total Receiving Imprisonment	151	3	76	18	27	5	3	1	18
Prison Only	143	3	73	17	27	4	3	1	15
Up to 12 Months	19	3	3	2	7	0	0	1	3
13 to 60 Months	72	0	28	15	17	3	1	0	8
61 to 120 Months	32	0	27	0	1	0	1	0	3
Over 120 Months	20	0	15	0	2	1	1	0	1
Prison and Alternatives	8	0	3	1	0	1	0	0	3
PROBATION									
Total Receiving Probation	17	0	3	1	5	0	0	0	8
Probation Only	11	0	1	0	4	0	0	0	6
Probation and Alternatives	6	0	2	1	1	0	0	0	2
FINE ONLY	0	0	0	0	0	0	0	0	0

District of Idaho

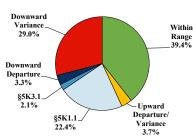
Fiscal Year 2021



Type of Crime

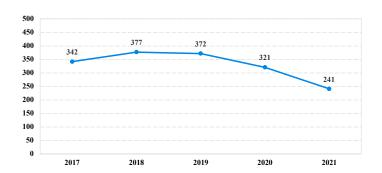


Sentence Imposed Relative to the Guideline Range

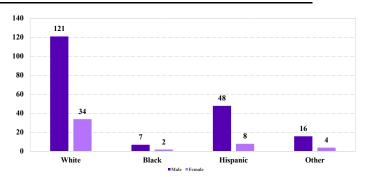


SENTENCING INFORMATION BY TYPE OF CRIME

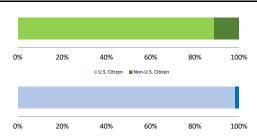
Number of Federal Offenders Over Time



Race and Gender



Citizenship, Guilty Pleas, and Trials



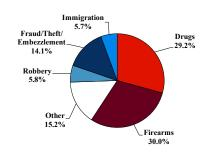
			Drug		Fraud/Theft	■ Ple	a Trial	Money	
_	TOTAL	Immigration	Trafficking	Firearms	/Embezzle	Robbery	Child Porn	Laundering	All Other
	241	16	98	40	26	5	7	0	49
Mean Sentence (months)	57	2	69	29	17	45	121		89
Median Sentence (months)	36	2	60	29	12	42	97		33
IMPRISONMENT									
Total Receiving Imprisonment	211	16	92	36	14	4	7	0	42
Prison Only	203	16	89	34	12	4	7	0	41
Up to 12 Months	27	16	3	3	0	0	0	0	5
13 to 60 Months	111	0	44	28	12	2	3	0	22
61 to 120 Months	38	0	29	3	0	2	2	0	2
Over 120 Months	27	0	13	0	0	0	2	0	12
Prison and Alternatives	8	0	3	2	2	0	0	0	1
PROBATION									
Total Receiving Probation	29	0	6	4	12	1	0	0	6
Probation Only	21	0	4	3	11	1	0	0	2
Probation and Alternatives	8	0	2	1	1	0	0	0	4
FINE ONLY	1	0	0	0	0	0	0	0	1

Northern District of Illinois

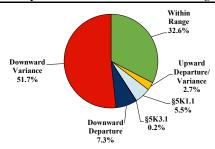
Fiscal Year 2021



Type of Crime

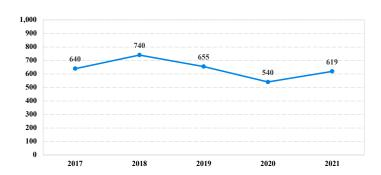


Sentence Imposed Relative to the Guideline Range

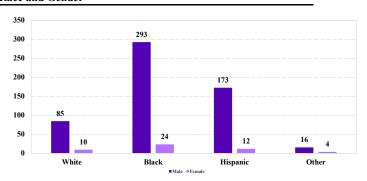


SENTENCING INFORMATION BY TYPE OF CRIME

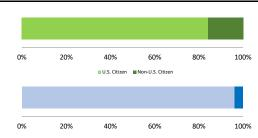
Number of Federal Offenders Over Time



Race and Gender



Citizenship, Guilty Pleas, and Trials



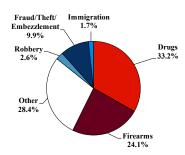
			Drug Fraud/Theft			■ Ple	a Trial	Money	
_	TOTAL	Immigration	Trafficking	Firearms	/Embezzle	Robbery	Child Porn	Laundering	All Other
	619	35	181	186	87	36	6	12	76
Mean Sentence (months)	53	20	65	44	14	83	130	52	82
Median Sentence (months)	36	17	60	38	0	81	114	40	20
IMPRISONMENT									
Total Receiving Imprisonment	555	34	177	182	52	32	6	12	60
Prison Only	544	34	174	179	47	32	6	12	60
Up to 12 Months	72	13	14	14	16	1	0	2	12
13 to 60 Months	305	20	88	129	28	10	0	7	23
61 to 120 Months	109	1	49	32	2	14	4	2	5
Over 120 Months	58	0	23	4	1	7	2	1	20
Prison and Alternatives	11	0	3	3	5	0	0	0	0
PROBATION									
Total Receiving Probation	64	1	4	4	35	4	0	0	16
Probation Only	54	1	3	4	29	4	0	0	13
Probation and Alternatives	10	0	1	0	6	0	0	0	3
FINE ONLY	0	0	0	0	0	0	0	0	0

Central District of Illinois

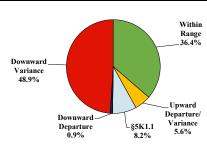
Fiscal Year 2021



Type of Crime

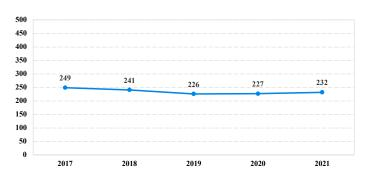


Sentence Imposed Relative to the Guideline Range

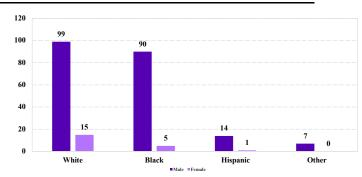


SENTENCING INFORMATION BY TYPE OF CRIME

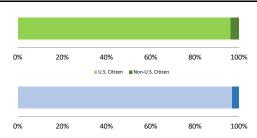




Race and Gender



Citizenship, Guilty Pleas, and Trials



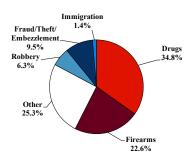
			Drug		Fraud/Theft	■ Ple	a Trial	Money	
_	TOTAL	Immigration	Trafficking	Firearms	/Embezzle	Robbery	Child Porn	Laundering	All Other
	232	4	77	56	23	6	20	1	45
Mean Sentence (months)	94	11	111	51	29	115	105		151
Median Sentence (months)	60	8	120	37	27	114	78		120
IMPRISONMENT									
Total Receiving Imprisonment	227	3	77	56	21	6	20	1	43
Prison Only	221	3	76	55	19	6	20	1	41
Up to 12 Months	15	2	2	2	1	0	0	0	8
13 to 60 Months	91	1	23	37	17	1	4	1	7
61 to 120 Months	64	0	26	15	1	3	11	0	8
Over 120 Months	51	0	25	1	0	2	5	0	18
Prison and Alternatives	6	0	1	1	2	0	0	0	2
PROBATION									
Total Receiving Probation	4	1	0	0	1	0	0	0	2
Probation Only	4	1	0	0	1	0	0	0	2
Probation and Alternatives	0	0	0	0	0	0	0	0	0
FINE ONLY	1	0	0	0	1	0	0	0	0

Southern District of Illinois

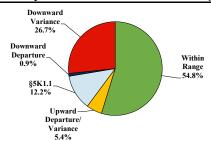
Fiscal Year 2021



Type of Crime

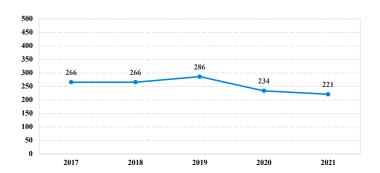


Sentence Imposed Relative to the Guideline Range

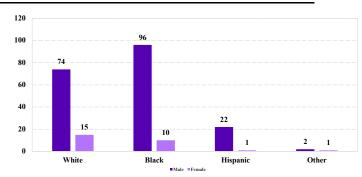


SENTENCING INFORMATION BY TYPE OF CRIME

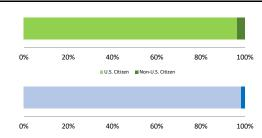
Number of Federal Offenders Over Time



Race and Gender



Citizenship, Guilty Pleas, and Trials



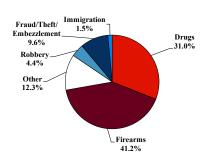
			Drug		Fraud/Theft			Money	
	TOTAL	Immigration	Trafficking	Firearms	/Embezzle	Robbery	Child Porn	Laundering	All Other
	221	3	77	50	21	14	12	5	39
Mean Sentence (months)	82	7	105	55	15	165	78	102	80
Median Sentence (months)	70	4	90	46	12	146	75	135	48
IMPRISONMENT									
Total Receiving Imprisonment	200	3	73	48	12	14	12	4	34
Prison Only	198	3	73	48	10	14	12	4	34
Up to 12 Months	13	2	4	1	0	0	0	1	5
13 to 60 Months	68	1	9	29	9	2	5	0	13
61 to 120 Months	65	0	32	16	1	4	6	0	6
Over 120 Months	52	0	28	2	0	8	1	3	10
Prison and Alternatives	2	0	0	0	2	0	0	0	0
PROBATION									
Total Receiving Probation	21	0	4	2	9	0	0	1	5
Probation Only	17	0	2	2	9	0	0	1	3
Probation and Alternatives	4	0	2	0	0	0	0	0	2
FINE ONLY	0	0	0	0	0	0	0	0	0

Northern District of Indiana

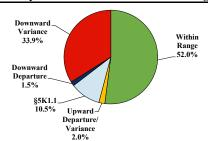
Fiscal Year 2021



Type of Crime

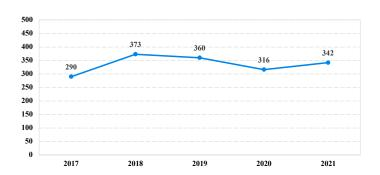


Sentence Imposed Relative to the Guideline Range

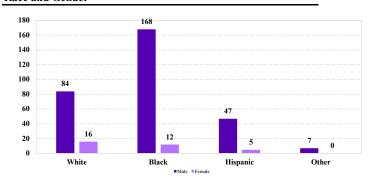


SENTENCING INFORMATION BY TYPE OF CRIME

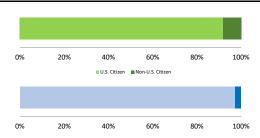
Number of Federal Offenders Over Time



Race and Gender



Citizenship, Guilty Pleas, and Trials



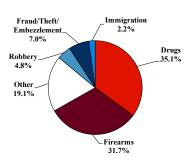
			Drug		Fraud/Theft	Ple	a Trial	Money	
_	TOTAL	Immigration	Trafficking	Firearms	/Embezzle	Robbery	Child Porn	Laundering	All Other
	342	5	106	141	33	15	5	0	37
Mean Sentence (months)	77	16	94	45	16	143	171		173
Median Sentence (months)	46	24	72	37	8	102	168		168
IMPRISONMENT									
Total Receiving Imprisonment	311	5	103	131	18	15	5	0	34
Prison Only	301	5	102	123	17	15	5	0	34
Up to 12 Months	25	2	8	7	4	0	0	0	4
13 to 60 Months	145	3	37	81	13	3	0	0	8
61 to 120 Months	63	0	25	30	0	5	1	0	2
Over 120 Months	68	0	32	5	0	7	4	0	20
Prison and Alternatives	10	0	1	8	1	0	0	0	0
PROBATION									
Total Receiving Probation	31	0	3	10	15	0	0	0	3
Probation Only	16	0	2	3	10	0	0	0	1
Probation and Alternatives	15	0	1	7	5	0	0	0	2
FINE ONLY	0	0	0	0	0	0	0	0	0

Southern District of Indiana

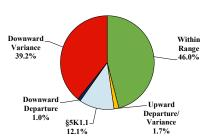
Fiscal Year 2021



Type of Crime

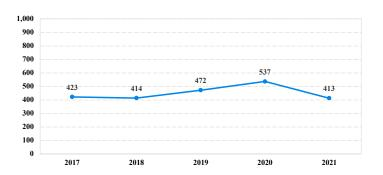


Sentence Imposed Relative to the Guideline Range

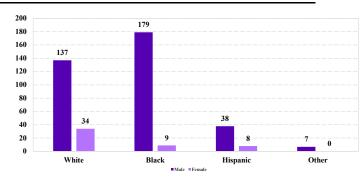


SENTENCING INFORMATION BY TYPE OF CRIME

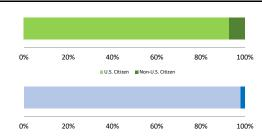
Number of Federal Offenders Over Time



Race and Gender



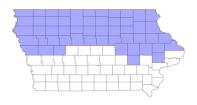
Citizenship, Guilty Pleas, and Trials



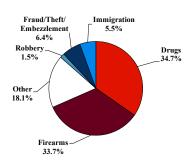
	· -		Fraud/Theft Trial			Money			
_	TOTAL	Immigration	Trafficking	Firearms	/Embezzle	Robbery	Child Porn	Laundering	All Other
	413	9	145	131	29	20	17	19	43
Mean Sentence (months)	87	12	110	40	27	119	164	81	164
Median Sentence (months)	60	10	87	36	13	99	144	31	120
IMPRISONMENT									
Total Receiving Imprisonment	393	9	145	122	20	20	17	18	42
Prison Only	390	9	145	121	19	20	17	18	41
Up to 12 Months	32	6	8	10	4	0	0	2	2
13 to 60 Months	167	3	33	84	13	4	2	11	17
61 to 120 Months	106	0	60	27	2	8	6	2	1
Over 120 Months	85	0	44	0	0	8	9	3	21
Prison and Alternatives	3	0	0	1	1	0	0	0	1
PROBATION									
Total Receiving Probation	20	0	0	9	9	0	0	1	1
Probation Only	13	0	0	8	5	0	0	0	0
Probation and Alternatives	7	0	0	1	4	0	0	1	1
FINE ONLY	0	0	0	0	0	0	0	0	0

Northern District of Iowa

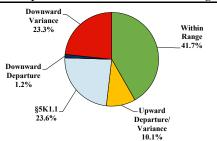
Fiscal Year 2021



Type of Crime

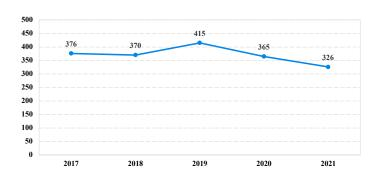


Sentence Imposed Relative to the Guideline Range

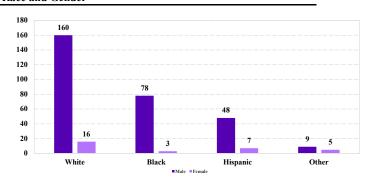


SENTENCING INFORMATION BY TYPE OF CRIME

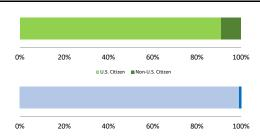
Number of Federal Offenders Over Time



Race and Gender



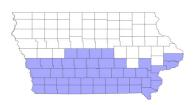
Citizenship, Guilty Pleas, and Trials



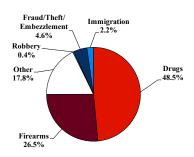
			Drug		Fraud/Theft	■ Pie	a Iriai	Money	
_	TOTAL	Immigration	Trafficking	Firearms	/Embezzle	Robbery	Child Porn	Laundering	All Other
	326	18	112	110	21	5	14	3	43
Mean Sentence (months)	87	6	137	55	18	126	120	262	77
Median Sentence (months)	61	5	120	47	10	117	114	360	24
IMPRISONMENT									
Total Receiving Imprisonment	314	17	112	107	18	5	14	3	38
Prison Only	311	17	112	107	18	5	14	3	35
Up to 12 Months	38	13	1	6	8	0	1	0	9
13 to 60 Months	109	4	20	60	9	0	2	1	13
61 to 120 Months	84	0	38	35	1	3	5	0	2
Over 120 Months	80	0	53	6	0	2	6	2	11
Prison and Alternatives	3	0	0	0	0	0	0	0	3
PROBATION									
Total Receiving Probation	12	1	0	3	3	0	0	0	5
Probation Only	9	1	0	3	3	0	0	0	2
Probation and Alternatives	3	0	0	0	0	0	0	0	3
FINE ONLY	0	0	0	0	0	0	0	0	0

Southern District of Iowa

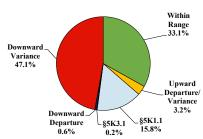
Fiscal Year 2021



Type of Crime

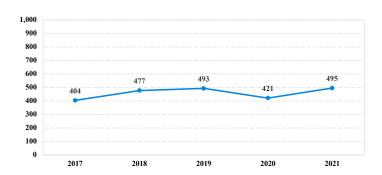


Sentence Imposed Relative to the Guideline Range

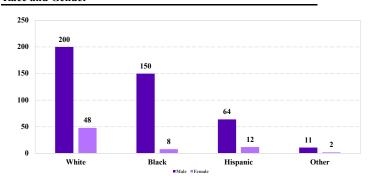


SENTENCING INFORMATION BY TYPE OF CRIME

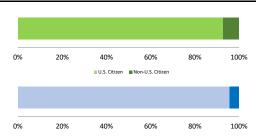
Number of Federal Offenders Over Time



Race and Gender



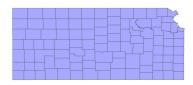
Citizenship, Guilty Pleas, and Trials



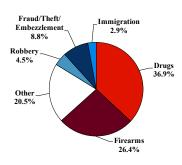
			Drug		Fraud/Theft	■ Pie	a Iriai	Money	
_	TOTAL	Immigration	Trafficking	Firearms	/Embezzle	Robbery	Child Porn	Laundering	All Other
	495	11	238	131	23	2	37	4	49
Mean Sentence (months)	105	22	136	64	15		133	66	101
Median Sentence (months)	84	15	126	50	6		108	35	60
IMPRISONMENT									
Total Receiving Imprisonment	474	11	234	126	18	2	37	3	43
Prison Only	468	11	229	126	18	2	37	3	42
Up to 12 Months	22	5	2	2	9	0	1	0	3
13 to 60 Months	155	6	36	78	8	0	8	2	17
61 to 120 Months	124	0	68	33	1	1	11	0	10
Over 120 Months	167	0	123	13	0	1	17	1	12
Prison and Alternatives	6	0	5	0	0	0	0	0	1
PROBATION									
Total Receiving Probation	21	0	4	5	5	0	0	1	6
Probation Only	18	0	4	5	4	0	0	0	5
Probation and Alternatives	3	0	0	0	1	0	0	1	1
FINE ONLY	0	0	0	0	0	0	0	0	0

District of Kansas

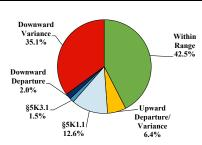
Fiscal Year 2021



Type of Crime

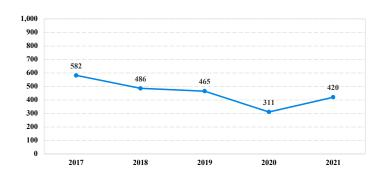


Sentence Imposed Relative to the Guideline Range



SENTENCING INFORMATION BY TYPE OF CRIME

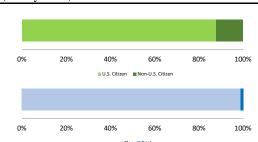
Number of Federal Offenders Over Time



Race and Gender 140 133 120 100 80 60 40 20 14 14 14 14 7 7 7

Citizenship, Guilty Pleas, and Trials

White



Hispanic

Other

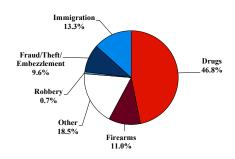
			Drug		Fraud/Theft	Ple	a ■Trial	Money	
_	TOTAL	Immigration	Trafficking	Firearms	/Embezzle	Robbery	Child Porn	Laundering	All Other
	420	12	142	111	37	19	17	10	72
Mean Sentence (months)	53	9	80	45	13	78	123	2	26
Median Sentence (months)	36	11	70	41	3	68	120	0	2
IMPRISONMENT									
Total Receiving Imprisonment	345	12	131	102	21	19	17	5	38
Prison Only	334	12	130	100	17	19	17	4	35
Up to 12 Months	37	7	8	4	3	0	0	3	12
13 to 60 Months	169	5	48	73	14	8	4	1	16
61 to 120 Months	85	0	47	22	0	7	6	0	3
Over 120 Months	43	0	27	1	0	4	7	0	4
Prison and Alternatives	11	0	1	2	4	0	0	1	3
PROBATION									
Total Receiving Probation	59	0	11	9	10	0	0	5	24
Probation Only	55	0	11	8	9	0	0	5	22
Probation and Alternatives	4	0	0	1	1	0	0	0	2
FINE ONLY	16	0	0	0	6	0	0	0	10

Eastern District of Kentucky

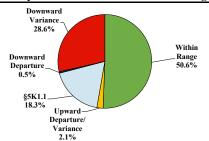
Fiscal Year 2021



Type of Crime

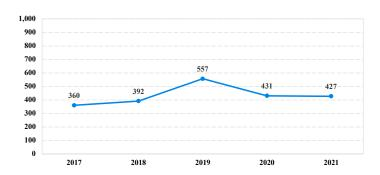


Sentence Imposed Relative to the Guideline Range

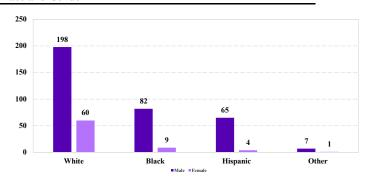


SENTENCING INFORMATION BY TYPE OF CRIME

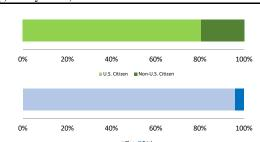
Number of Federal Offenders Over Time



Race and Gender



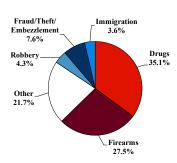
Citizenship, Guilty Pleas, and Trials



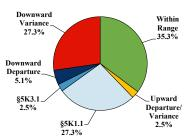
			Drug		Fraud/Theft	■ Pie	a Iriai	Money	
_	TOTAL	Immigration	Trafficking	Firearms	/Embezzle	Robbery	Child Porn	Laundering	All Other
	427	57	199	47	41	3	10	28	42
Mean Sentence (months)	79	9	101	74	20	76	165	62	125
Median Sentence (months)	54	6	84	63	12	46	150	47	44
IMPRISONMENT									
Total Receiving Imprisonment	409	56	199	46	35	3	10	27	33
Prison Only	402	56	199	46	30	3	10	26	32
Up to 12 Months	62	45	4	1	8	1	0	1	2
13 to 60 Months	145	11	67	21	19	1	0	16	10
61 to 120 Months	98	0	62	19	3	0	5	4	5
Over 120 Months	97	0	66	5	0	1	5	5	15
Prison and Alternatives	7	0	0	0	5	0	0	1	1
PROBATION									
Total Receiving Probation	18	1	0	1	6	0	0	1	9
Probation Only	7	0	0	1	3	0	0	0	3
Probation and Alternatives	11	1	0	0	3	0	0	1	6
FINE ONLY	0	0	0	0	0	0	0	0	0

Western District of Kentucky Fiscal Year 2021

Type of Crime

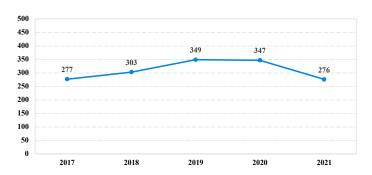


Sentence Imposed Relative to the Guideline Range

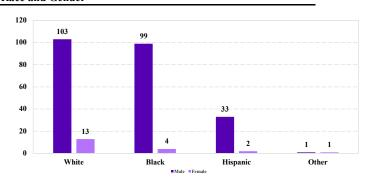


SENTENCING INFORMATION BY TYPE OF CRIME

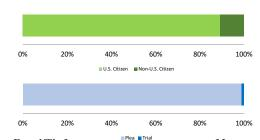




Race and Gender



Citizenship, Guilty Pleas, and Trials



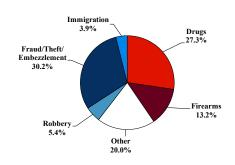
			Drug		Fraud/Theft	■ Pie	a Iriai	Money	
_	TOTAL	Immigration		Firearms	/Embezzle	Robbery	Child Porn	Laundering	All Other
	276	10	93	76	21	12	6	7	51
Mean Sentence (months)	72	4	104	52	15	90	139	112	61
Median Sentence (months)	57	1	110	42	0	81	123	87	7
IMPRISONMENT									
Total Receiving Imprisonment	231	8	92	73	8	12	6	5	27
Prison Only	229	8	91	73	8	12	5	5	27
Up to 12 Months	21	7	0	6	2	0	0	0	6
13 to 60 Months	85	1	24	46	4	2	1	0	7
61 to 120 Months	74	0	39	15	2	8	2	3	5
Over 120 Months	49	0	28	6	0	2	2	2	9
Prison and Alternatives	2	0	1	0	0	0	1	0	0
PROBATION									
Total Receiving Probation	28	2	1	3	8	0	0	2	12
Probation Only	20	2	1	2	7	0	0	2	6
Probation and Alternatives	8	0	0	1	1	0	0	0	6
FINE ONLY	17	0	0	0	5	0	0	0	12

Eastern District of Louisiana

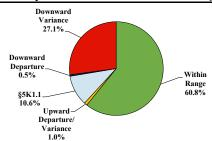
Fiscal Year 2021



Type of Crime

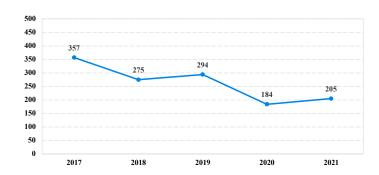


Sentence Imposed Relative to the Guideline Range

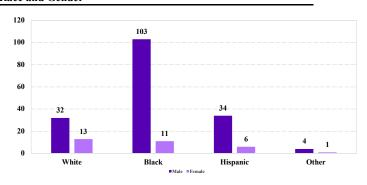


SENTENCING INFORMATION BY TYPE OF CRIME

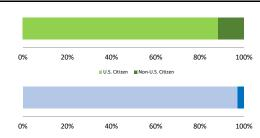
Number of Federal Offenders Over Time



Race and Gender



Citizenship, Guilty Pleas, and Trials



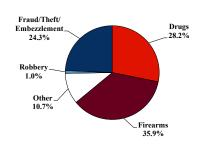
			Drug		Fraud/Theft	Pie	a Iriai	Money	
	TOTAL	Immigration		Firearms	/Embezzle	Robbery	Child Porn	Laundering	All Other
	205	8	56	27	62	11	5	2	34
Mean Sentence (months)	63	12	81	94	16	91	124		87
Median Sentence (months)	37	11	69	70	6	87	120		19
IMPRISONMENT									
Total Receiving Imprisonment	154	8	52	27	29	11	5	2	20
Prison Only	149	8	50	27	28	10	5	2	19
Up to 12 Months	11	5	1	0	4	0	0	0	1
13 to 60 Months	66	3	17	12	20	4	1	0	9
61 to 120 Months	40	0	20	9	3	4	2	2	0
Over 120 Months	32	0	12	6	1	2	2	0	9
Prison and Alternatives	5	0	2	0	1	1	0	0	1
PROBATION									
Total Receiving Probation	49	0	4	0	33	0	0	0	12
Probation Only	44	0	3	0	29	0	0	0	12
Probation and Alternatives	5	0	1	0	4	0	0	0	0
FINE ONLY	2	0	0	0	0	0	0	0	2

Middle District of Louisiana

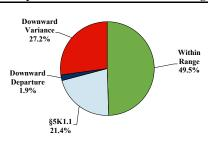
Fiscal Year 2021



Type of Crime

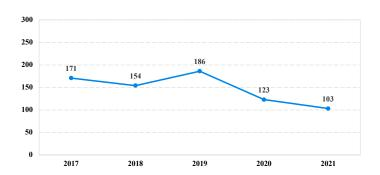


Sentence Imposed Relative to the Guideline Range

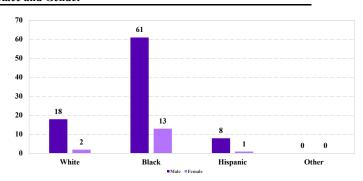


SENTENCING INFORMATION BY TYPE OF CRIME

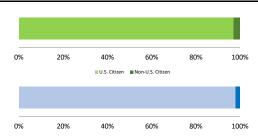
Number of Federal Offenders Over Time



Race and Gender



Citizenship, Guilty Pleas, and Trials



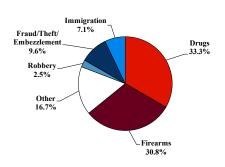
			Drug		Fraud/Theft	■ Pie	a Inai	Money	
_	TOTAL	Immigration	Trafficking	Firearms	/Embezzle	Robbery	Child Porn	Laundering	All Other
	103	0	29	37	25	1	1	0	10
Mean Sentence (months)	53		86	41	31				41
Median Sentence (months)	38		63	37	13				5
IMPRISONMENT									
Total Receiving Imprisonment	91	0	29	35	18	1	1	0	7
Prison Only	91	0	29	35	18	1	1	0	7
Up to 12 Months	11	0	0	5	3	0	0	0	3
13 to 60 Months	48	0	14	22	10	0	0	0	2
61 to 120 Months	23	0	9	8	4	1	0	0	1
Over 120 Months	9	0	6	0	1	0	1	0	1
Prison and Alternatives	0	0	0	0	0	0	0	0	0
PROBATION									
Total Receiving Probation	12	0	0	2	7	0	0	0	3
Probation Only	12	0	0	2	7	0	0	0	3
Probation and Alternatives	0	0	0	0	0	0	0	0	0
FINE ONLY	0	0	0	0	0	0	0	0	0

Western District of Louisiana

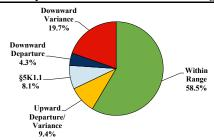
Fiscal Year 2021



Type of Crime

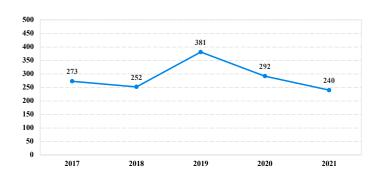


Sentence Imposed Relative to the Guideline Range

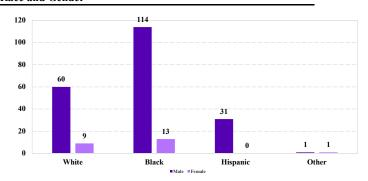


SENTENCING INFORMATION BY TYPE OF CRIME

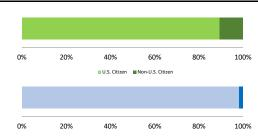
Number of Federal Offenders Over Time



Race and Gender



Citizenship, Guilty Pleas, and Trials



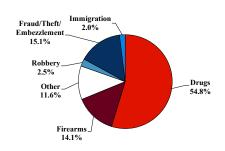
		· 9			Fraud/Theft			Money	
_	TOTAL	Immigration	Trafficking	Firearms	/Embezzle	Robbery	Child Porn	Laundering	All Other
	240	17	79	74	23	6	7	1	33
Mean Sentence (months)	70	9	104	58	18	168	118		60
Median Sentence (months)	50	6	115	52	0	116	84		18
IMPRISONMENT									
Total Receiving Imprisonment	212	17	74	72	11	6	6	1	25
Prison Only	212	17	74	72	11	6	6	1	25
Up to 12 Months	27	12	3	4	2	0	0	0	6
13 to 60 Months	84	5	18	42	6	0	1	1	11
61 to 120 Months	62	0	27	23	3	4	3	0	2
Over 120 Months	39	0	26	3	0	2	2	0	6
Prison and Alternatives	0	0	0	0	0	0	0	0	0
PROBATION									
Total Receiving Probation	25	0	5	2	12	0	1	0	5
Probation Only	24	0	5	2	12	0	1	0	4
Probation and Alternatives	1	0	0	0	0	0	0	0	1
FINE ONLY	3	0	0	0	0	0	0	0	3

District of Maine

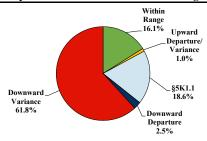
Fiscal Year 2021



Type of Crime

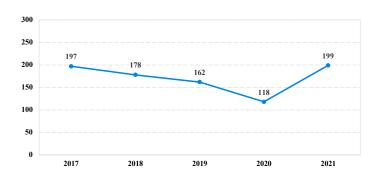


Sentence Imposed Relative to the Guideline Range

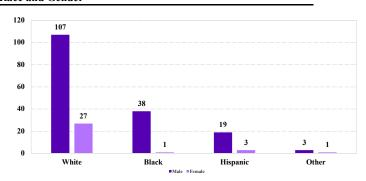


SENTENCING INFORMATION BY TYPE OF CRIME

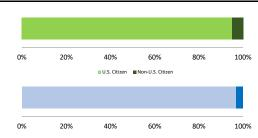
Number of Federal Offenders Over Time



Race and Gender



Citizenship, Guilty Pleas, and Trials



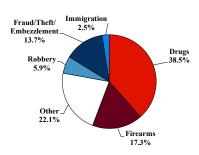
			Drug		Fraud/Theft	■ Pie	a Inai	Money	
_	TOTAL	Immigration	Trafficking	Firearms	/Embezzle	Robbery	Child Porn	Laundering	All Other
	199	4	109	28	30	5	10	0	13
Mean Sentence (months)	57	5	65	41	9	114	144		62
Median Sentence (months)	36	5	60	23	0	97	104		30
IMPRISONMENT									
Total Receiving Imprisonment	177	4	105	28	13	5	10	0	12
Prison Only	172	4	102	27	13	5	10	0	11
Up to 12 Months	33	4	13	7	6	0	1	0	2
13 to 60 Months	77	0	43	16	7	2	2	0	7
61 to 120 Months	37	0	31	1	0	1	3	0	1
Over 120 Months	25	0	15	3	0	2	4	0	1
Prison and Alternatives	5	0	3	1	0	0	0	0	1
PROBATION									
Total Receiving Probation	22	0	4	0	17	0	0	0	1
Probation Only	18	0	4	0	14	0	0	0	0
Probation and Alternatives	4	0	0	0	3	0	0	0	1
FINE ONLY	0	0	0	0	0	0	0	0	0

District of Maryland

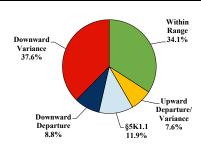
Fiscal Year 2021



Type of Crime

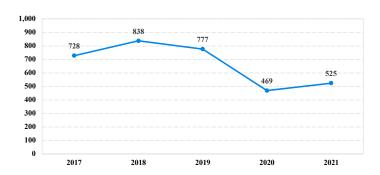


Sentence Imposed Relative to the Guideline Range

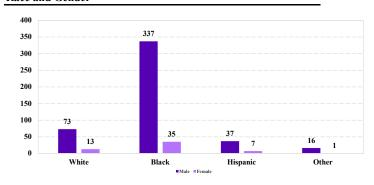


SENTENCING INFORMATION BY TYPE OF CRIME

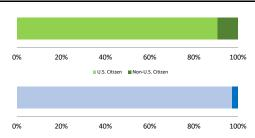
Number of Federal Offenders Over Time



Race and Gender



Citizenship, Guilty Pleas, and Trials



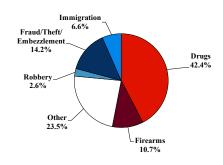
			Drug		Fraud/Theft			Money	
_	TOTAL	Immigration	Trafficking	Firearms	/Embezzle	Robbery	Child Porn	Laundering	All Other
	525	13	201	91	72	31	19	7	91
Mean Sentence (months)	68	12	67	58	27	114	112	40	97
Median Sentence (months)	51	10	60	51	14	120	96	30	27
IMPRISONMENT									
Total Receiving Imprisonment	487	13	199	91	52	31	19	7	75
Prison Only	461	12	190	89	46	31	18	4	71
Up to 12 Months	40	7	11	6	7	0	0	0	9
13 to 60 Months	217	5	80	59	29	6	4	3	31
61 to 120 Months	139	0	85	19	9	11	9	1	5
Over 120 Months	65	0	14	5	1	14	5	0	26
Prison and Alternatives	26	1	9	2	6	0	1	3	4
PROBATION									
Total Receiving Probation	32	0	2	0	18	0	0	0	12
Probation Only	16	0	2	0	7	0	0	0	7
Probation and Alternatives	16	0	0	0	11	0	0	0	5
FINE ONLY	6	0	0	0	2	0	0	0	4

District of Massachusetts

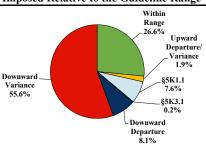
Fiscal Year 2021



Type of Crime

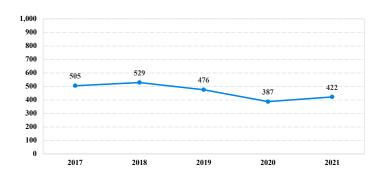


Sentence Imposed Relative to the Guideline Range

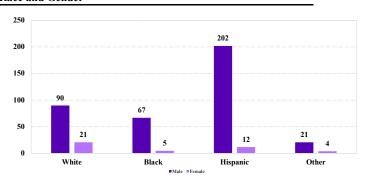


SENTENCING INFORMATION BY TYPE OF CRIME

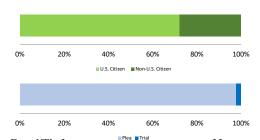
Number of Federal Offenders Over Time



Race and Gender



Citizenship, Guilty Pleas, and Trials



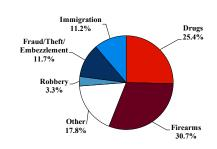
			Drug		Fraud/Theft	Pie	a Iriai	Money	
_	TOTAL	Immigration	Trafficking	Firearms	/Embezzle	Robbery	Child Porn	Laundering	All Other
	422	28	179	45	60	11	11	16	72
Mean Sentence (months)	44	13	50	37	20	75	107	39	53
Median Sentence (months)	27	9	37	32	15	78	108	23	18
IMPRISONMENT									
Total Receiving Imprisonment	396	27	179	45	51	11	11	14	58
Prison Only	348	27	151	42	46	10	10	13	49
Up to 12 Months	70	16	24	3	14	1	0	1	11
13 to 60 Months	196	11	84	34	27	3	1	8	28
61 to 120 Months	60	0	34	5	5	4	6	4	2
Over 120 Months	22	0	9	0	0	2	3	0	8
Prison and Alternatives	48	0	28	3	5	1	1	1	9
PROBATION									
Total Receiving Probation	26	1	0	0	9	0	0	2	14
Probation Only	11	1	0	0	3	0	0	0	7
Probation and Alternatives	15	0	0	0	6	0	0	2	7
FINE ONLY	0	0	0	0	0	0	0	0	0

Eastern District of Michigan

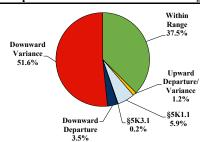
Fiscal Year 2021



Type of Crime

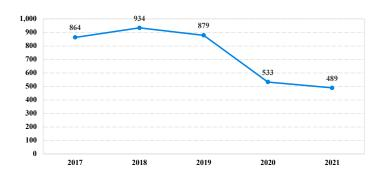


Sentence Imposed Relative to the Guideline Range

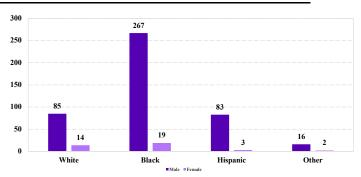


SENTENCING INFORMATION BY TYPE OF CRIME

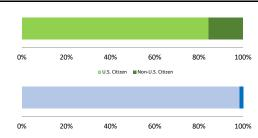
Number of Federal Offenders Over Time



Race and Gender



Citizenship, Guilty Pleas, and Trials



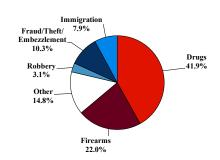
			Drug		Fraud/Theft	■ Pie	a Iriai	Money	
_	TOTAL	Immigration	Trafficking	Firearms	/Embezzle	Robbery	Child Porn	Laundering	All Other
	489	55	124	150	57	16	18	9	60
Mean Sentence (months)	59	6	74	42	18	138	155	107	97
Median Sentence (months)	36	3	69	36	12	110	148	65	36
IMPRISONMENT									
Total Receiving Imprisonment	466	55	119	148	45	16	18	9	56
Prison Only	460	55	118	146	44	16	18	8	55
Up to 12 Months	88	50	6	10	12	0	0	0	10
13 to 60 Months	211	5	41	106	31	2	3	3	20
61 to 120 Months	107	0	60	27	1	8	5	1	5
Over 120 Months	54	0	11	3	0	6	10	4	20
Prison and Alternatives	6	0	1	2	1	0	0	1	1
PROBATION									
Total Receiving Probation	23	0	5	2	12	0	0	0	4
Probation Only	18	0	4	2	11	0	0	0	1
Probation and Alternatives	5	0	1	0	1	0	0	0	3
FINE ONLY	0	0	0	0	0	0	0	0	0

Western District of Michigan

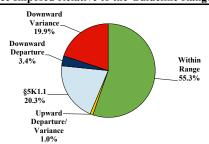
Fiscal Year 2021



Type of Crime

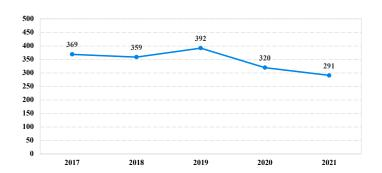


Sentence Imposed Relative to the Guideline Range

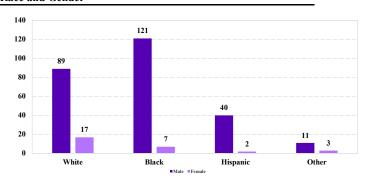


SENTENCING INFORMATION BY TYPE OF CRIME

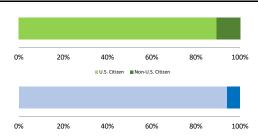
Number of Federal Offenders Over Time



Race and Gender



Citizenship, Guilty Pleas, and Trials



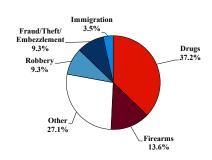
		ě		Fraud/Theft	aud/Theft			Money	
_	TOTAL	Immigration	Trafficking	Firearms	/Embezzle	Robbery	Child Porn	Laundering	All Other
	291	23	122	64	30	9	9	5	29
Mean Sentence (months)	88	13	114	62	23	160	142	126	117
Median Sentence (months)	66	8	97	53	7	151	144	120	54
IMPRISONMENT									
Total Receiving Imprisonment	274	22	121	64	17	9	9	4	28
Prison Only	272	22	121	63	17	9	9	4	27
Up to 12 Months	24	13	2	1	3	0	0	0	5
13 to 60 Months	96	9	30	36	10	1	1	0	9
61 to 120 Months	83	0	47	21	4	3	2	2	4
Over 120 Months	69	0	42	5	0	5	6	2	9
Prison and Alternatives	2	0	0	1	0	0	0	0	1
PROBATION									
Total Receiving Probation	16	1	1	0	13	0	0	1	0
Probation Only	12	1	0	0	10	0	0	1	0
Probation and Alternatives	4	0	1	0	3	0	0	0	0
FINE ONLY	1	0	0	0	0	0	0	0	1

District of Minnesota

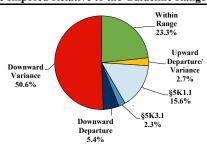
Fiscal Year 2021



Type of Crime

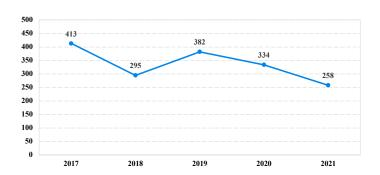


Sentence Imposed Relative to the Guideline Range

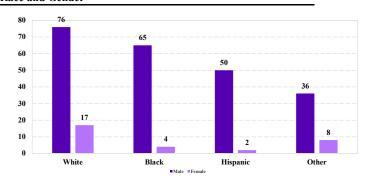


SENTENCING INFORMATION BY TYPE OF CRIME

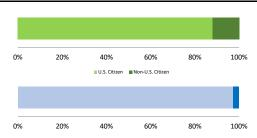
Number of Federal Offenders Over Time



Race and Gender



Citizenship, Guilty Pleas, and Trials



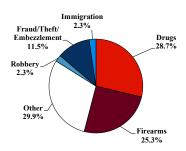
			Drug		Fraud/Theft		- III	Money	
_	TOTAL	Immigration	Trafficking	Firearms	/Embezzle	Robbery	Child Porn	Laundering	All Other
	258	9	96	35	24	24	13	8	49
Mean Sentence (months)	85	9	111	68	22	91	156	29	80
Median Sentence (months)	70	8	110	57	14	70	140	3	30
IMPRISONMENT									
Total Receiving Imprisonment	238	8	96	35	14	24	13	6	42
Prison Only	233	8	93	34	14	24	13	6	41
Up to 12 Months	24	5	4	1	1	1	0	3	9
13 to 60 Months	76	3	19	17	9	9	1	2	16
61 to 120 Months	68	0	32	14	4	8	4	0	6
Over 120 Months	65	0	38	2	0	6	8	1	10
Prison and Alternatives	5	0	3	1	0	0	0	0	1
PROBATION									
Total Receiving Probation	20	1	0	0	10	0	0	2	7
Probation Only	13	1	0	0	7	0	0	2	3
Probation and Alternatives	7	0	0	0	3	0	0	0	4
FINE ONLY	0	0	0	0	0	0	0	0	0

Northern District of Mississippi

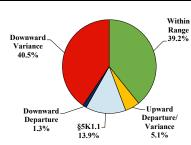
Fiscal Year 2021



Type of Crime

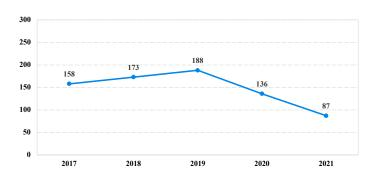


Sentence Imposed Relative to the Guideline Range

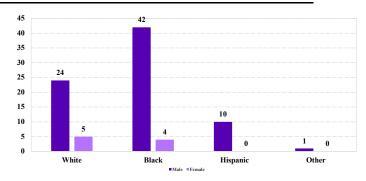


SENTENCING INFORMATION BY TYPE OF CRIME

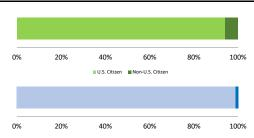
Number of Federal Offenders Over Time



Race and Gender



Citizenship, Guilty Pleas, and Trials



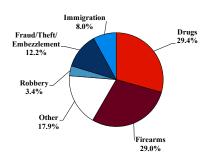
			Drug		Fraud/Theft	■ Ple	a ■Trial	Money	
_	TOTAL	Immigration	Trafficking	Firearms	/Embezzle	Robbery	Child Porn	Laundering	All Other
	87	2	25	22	10	2	9	0	17
Mean Sentence (months)	50		64	56	5		102		28
Median Sentence (months)	33		60	38	0		100		0
IMPRISONMENT									
Total Receiving Imprisonment	70	2	23	21	4	2	9	0	9
Prison Only	65	2	22	21	2	2	9	0	7
Up to 12 Months	11	2	3	2	1	0	0	0	3
13 to 60 Months	26	0	8	11	1	2	1	0	3
61 to 120 Months	20	0	8	5	0	0	7	0	0
Over 120 Months	8	0	3	3	0	0	1	0	1
Prison and Alternatives	5	0	1	0	2	0	0	0	2
PROBATION									
Total Receiving Probation	16	0	2	1	6	0	0	0	7
Probation Only	15	0	2	1	5	0	0	0	7
Probation and Alternatives	1	0	0	0	1	0	0	0	0
FINE ONLY	1	0	0	0	0	0	0	0	1

Southern District of Mississippi

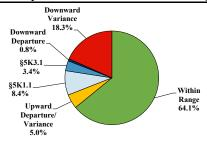
Fiscal Year 2021



Type of Crime

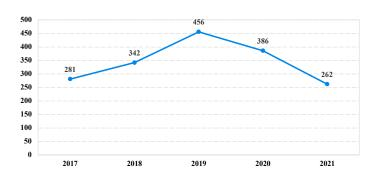


Sentence Imposed Relative to the Guideline Range

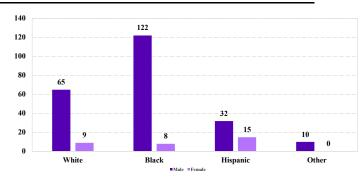


SENTENCING INFORMATION BY TYPE OF CRIME

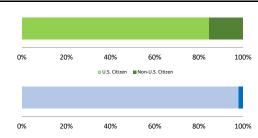
Number of Federal Offenders Over Time



Race and Gender



Citizenship, Guilty Pleas, and Trials



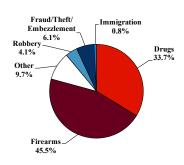
			Drug		Fraud/Theft	■ Pie	a Iriai	Money	
_	TOTAL	Immigration		Firearms	/Embezzle	Robbery	Child Porn	Laundering	All Other
	262	21	75	76	32	9	3	2	44
Mean Sentence (months)	67	8	112	54	17	123	115		60
Median Sentence (months)	41	5	97	41	0	121	121		12
IMPRISONMENT									
Total Receiving Imprisonment	238	19	74	74	25	9	3	2	32
Prison Only	238	19	74	74	25	9	3	2	32
Up to 12 Months	38	13	1	2	13	0	0	0	9
13 to 60 Months	102	6	18	50	9	3	0	1	15
61 to 120 Months	58	0	31	19	3	1	1	0	3
Over 120 Months	40	0	24	3	0	5	2	1	5
Prison and Alternatives	0	0	0	0	0	0	0	0	0
PROBATION									
Total Receiving Probation	24	2	1	2	7	0	0	0	12
Probation Only	20	2	1	2	5	0	0	0	10
Probation and Alternatives	4	0	0	0	2	0	0	0	2
FINE ONLY	0	0	0	0	0	0	0	0	0

Eastern District of Missouri

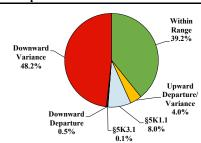
Fiscal Year 2021



Type of Crime

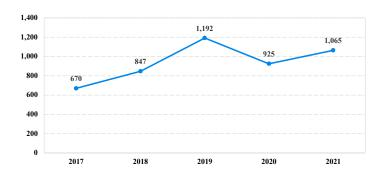


Sentence Imposed Relative to the Guideline Range

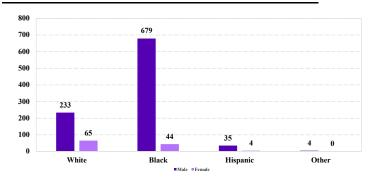


SENTENCING INFORMATION BY TYPE OF CRIME

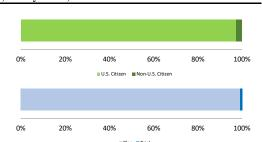
Number of Federal Offenders Over Time



Race and Gender



Citizenship, Guilty Pleas, and Trials



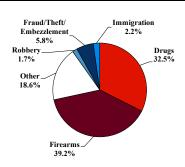
			Drug		Fraud/Theft			Money	
	TOTAL	Immigration	Trafficking	Firearms	/Embezzle	Robbery	Child Porn	Laundering	All Other
	1,065	9	358	485	65	44	30	4	70
Mean Sentence (months)	56	12	61	44	18	118	70	92	102
Median Sentence (months)	40	8	53	37	12	110	60	94	36
IMPRISONMENT									
Total Receiving Imprisonment	996	9	335	465	50	44	30	4	59
Prison Only	979	9	328	461	48	43	29	4	57
Up to 12 Months	90	5	35	29	10	0	0	1	10
13 to 60 Months	564	4	154	327	36	6	16	0	21
61 to 120 Months	241	0	104	97	2	20	13	2	3
Over 120 Months	84	0	35	8	0	17	0	1	23
Prison and Alternatives	17	0	7	4	2	1	1	0	2
PROBATION									
Total Receiving Probation	69	0	23	20	15	0	0	0	11
Probation Only	60	0	21	15	13	0	0	0	11
Probation and Alternatives	9	0	2	5	2	0	0	0	0
FINE ONLY	0	0	0	0	0	0	0	0	0

Western District of Missouri

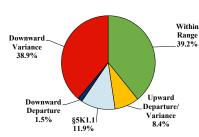
Fiscal Year 2021



Type of Crime

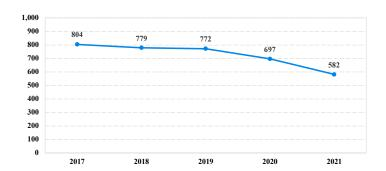


Sentence Imposed Relative to the Guideline Range

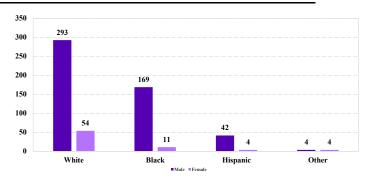


SENTENCING INFORMATION BY TYPE OF CRIME

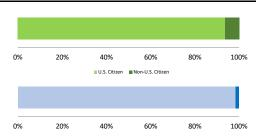
Number of Federal Offenders Over Time



Race and Gender



Citizenship, Guilty Pleas, and Trials



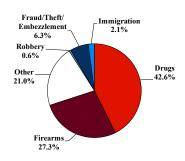
			Drug		Fraud/Theft	Ple	a ■Trial	Money	
_	TOTAL	Immigration	Trafficking	Firearms	/Embezzle	Robbery	Child Porn	Laundering	All Other
	582	13	189	228	34	10	32	22	54
Mean Sentence (months)	83	22	115	57	17	134	130	102	92
Median Sentence (months)	63	20	108	49	0	116	120	97	52
IMPRISONMENT									
Total Receiving Imprisonment	530	13	179	217	13	10	31	20	47
Prison Only	528	13	178	217	13	10	30	20	47
Up to 12 Months	22	5	3	4	2	0	0	1	7
13 to 60 Months	212	7	36	134	7	4	2	4	18
61 to 120 Months	177	1	65	73	3	1	19	8	7
Over 120 Months	117	0	74	6	1	5	9	7	15
Prison and Alternatives	2	0	1	0	0	0	1	0	0
PROBATION									
Total Receiving Probation	52	0	10	11	21	0	1	2	7
Probation Only	50	0	10	10	20	0	1	2	7
Probation and Alternatives	2	0	0	1	1	0	0	0	0
FINE ONLY	0	0	0	0	0	0	0	0	0

District of Montana

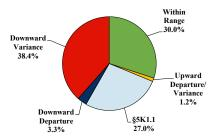
Fiscal Year 2021



Type of Crime

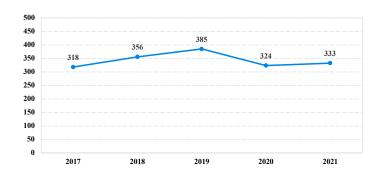


Sentence Imposed Relative to the Guideline Range

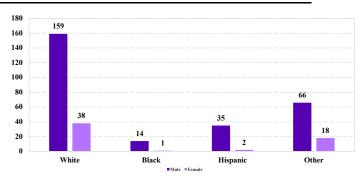


SENTENCING INFORMATION BY TYPE OF CRIME

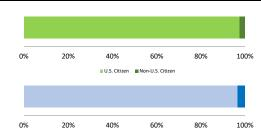
Number of Federal Offenders Over Time



Race and Gender



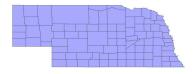
Citizenship, Guilty Pleas, and Trials



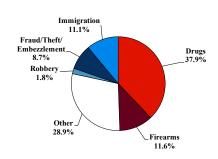
SELVIER OF THE ORDER		or chivin	Drug		Fraud/Theft	■Plea ■ Trial		Money		
_	TOTAL	Immigration		Firearms	/Embezzle	Robbery	Child Porn	Laundering	All Other	
	333	7	142	91	21	2	4	4	62	
Mean Sentence (months)	50	8	70	22	11		188	116	51	
Median Sentence (months)	30	8	60	21	5		144	124	26	
IMPRISONMENT										
Total Receiving Imprisonment	303	6	142	79	11	2	4	4	55	
Prison Only	293	6	136	76	11	2	4	4	54	
Up to 12 Months	46	4	13	16	3	0	0	0	10	
13 to 60 Months	158	2	56	57	8	1	0	2	32	
61 to 120 Months	56	0	46	3	0	0	2	0	5	
Over 120 Months	33	0	21	0	0	1	2	2	7	
Prison and Alternatives	10	0	6	3	0	0	0	0	1	
PROBATION										
Total Receiving Probation	30	1	0	12	10	0	0	0	7	
Probation Only	28	1	0	12	10	0	0	0	5	
Probation and Alternatives	2	0	0	0	0	0	0	0	2	
FINE ONLY	0	0	0	0	0	0	0	0	0	

District of Nebraska

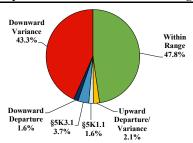
Fiscal Year 2021



Type of Crime

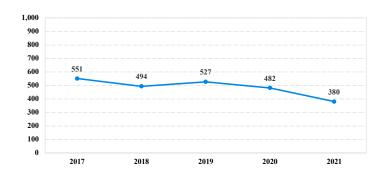


Sentence Imposed Relative to the Guideline Range

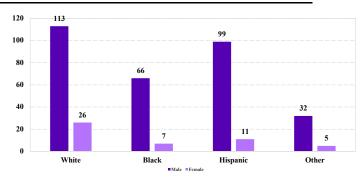


SENTENCING INFORMATION BY TYPE OF CRIME

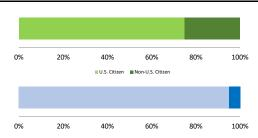
Number of Federal Offenders Over Time



Race and Gender



Citizenship, Guilty Pleas, and Trials



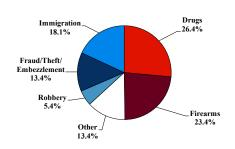
			Drug		Fraud/Theft	■ Pie	a Inai	Money	
_	TOTAL	Immigration	Trafficking	Firearms	/Embezzle	Robbery	Child Porn	Laundering	All Other
	380	42	144	44	33	7	36	2	72
Mean Sentence (months)	80	7	108	45	9	175	99		97
Median Sentence (months)	51	5	104	33	6	144	72		30
IMPRISONMENT									
Total Receiving Imprisonment	353	42	143	41	23	7	36	2	59
Prison Only	344	42	142	40	20	7	35	2	56
Up to 12 Months	58	34	2	3	11	0	0	0	8
13 to 60 Months	125	8	41	32	8	1	11	0	24
61 to 120 Months	76	0	48	2	1	2	16	1	6
Over 120 Months	85	0	51	3	0	4	8	1	18
Prison and Alternatives	9	0	1	1	3	0	1	0	3
PROBATION									
Total Receiving Probation	27	0	1	3	10	0	0	0	13
Probation Only	24	0	0	3	8	0	0	0	13
Probation and Alternatives	3	0	1	0	2	0	0	0	0
FINE ONLY	0	0	0	0	0	0	0	0	0

District of Nevada

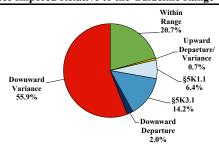
Fiscal Year 2021



Type of Crime

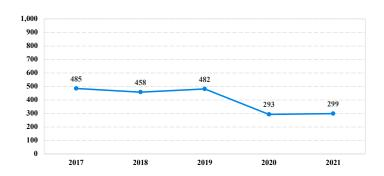


Sentence Imposed Relative to the Guideline Range

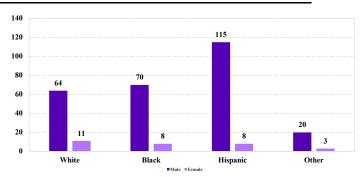


SENTENCING INFORMATION BY TYPE OF CRIME

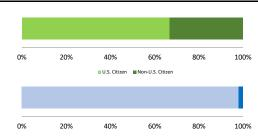
Number of Federal Offenders Over Time



Race and Gender



Citizenship, Guilty Pleas, and Trials



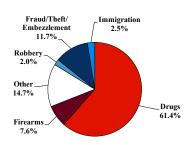
			9			raud/Theft			Money		
_	TOTAL	Immigration	Trafficking	Firearms	/Embezzle	Robbery	Child Porn	Laundering	All Other		
	299	54	79	70	40	16	9	3	28		
Mean Sentence (months)	39	15	62	20	32	83	82	28	45		
Median Sentence (months)	24	9	60	15	14	54	70	24	12		
IMPRISONMENT											
Total Receiving Imprisonment	258	49	74	59	29	16	9	3	19		
Prison Only	242	48	69	56	27	15	9	2	16		
Up to 12 Months	54	24	6	16	5	1	0	1	1		
13 to 60 Months	128	23	29	40	14	7	3	1	11		
61 to 120 Months	46	1	29	0	8	2	5	0	1		
Over 120 Months	14	0	5	0	0	5	1	0	3		
Prison and Alternatives	16	1	5	3	2	1	0	1	3		
PROBATION											
Total Receiving Probation	39	5	5	11	9	0	0	0	9		
Probation Only	23	5	3	6	5	0	0	0	4		
Probation and Alternatives	16	0	2	5	4	0	0	0	5		
FINE ONLY	2	0	0	0	2	0	0	0	0		

District of New Hampshire

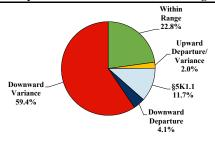
Fiscal Year 2021



Type of Crime

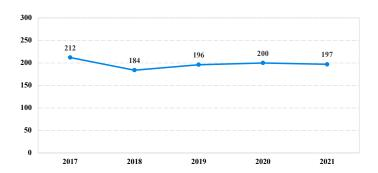


Sentence Imposed Relative to the Guideline Range

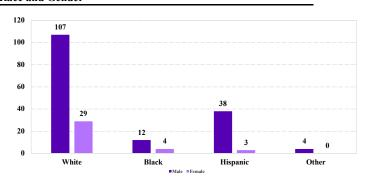


SENTENCING INFORMATION BY TYPE OF CRIME

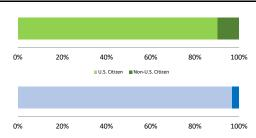
Number of Federal Offenders Over Time



Race and Gender



Citizenship, Guilty Pleas, and Trials



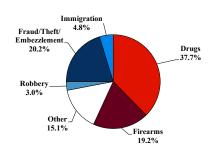
			Drug Frau		Fraud/Theft			Money	
_	TOTAL	Immigration	Trafficking	Firearms	/Embezzle	Robbery	Child Porn	Laundering	All Other
	197	5	118	15	23	4	11	0	21
Mean Sentence (months)	44	4	44	29	16	54	75		80
Median Sentence (months)	24	4	30	29	10	56	78		18
IMPRISONMENT									
Total Receiving Imprisonment	176	5	114	13	13	4	10	0	17
Prison Only	165	5	108	11	11	4	10	0	16
Up to 12 Months	47	5	34	1	3	0	1	0	3
13 to 60 Months	64	0	41	8	5	2	2	0	6
61 to 120 Months	38	0	24	2	3	2	6	0	1
Over 120 Months	16	0	9	0	0	0	1	0	6
Prison and Alternatives	11	0	6	2	2	0	0	0	1
PROBATION									
Total Receiving Probation	21	0	4	2	10	0	1	0	4
Probation Only	16	0	4	2	5	0	1	0	4
Probation and Alternatives	5	0	0	0	5	0	0	0	0
FINE ONLY	0	0	0	0	0	0	0	0	0

District of New Jersey

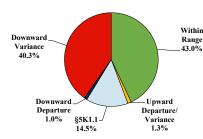
Fiscal Year 2021



Type of Crime

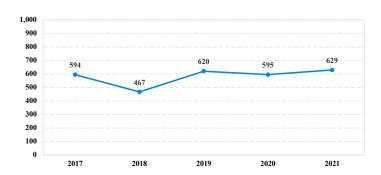


Sentence Imposed Relative to the Guideline Range

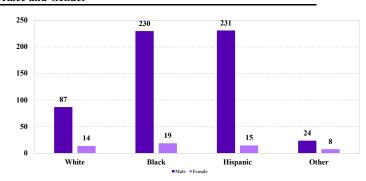


SENTENCING INFORMATION BY TYPE OF CRIME

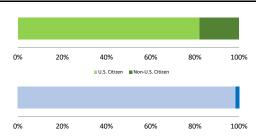
Number of Federal Offenders Over Time



Race and Gender



Citizenship, Guilty Pleas, and Trials



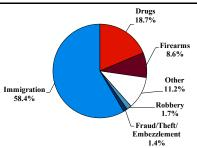
			Drug Fra			Fraud/Theft			Money		
_	TOTAL	Immigration	Trafficking	Firearms	/Embezzle	Robbery	Child Porn	Laundering	All Other		
	629	30	230	121	127	19	9	11	82		
Mean Sentence (months)	42	18	48	52	18	113	92	57	36		
Median Sentence (months)	27	14	40	41	12	96	84	37	12		
IMPRISONMENT											
Total Receiving Imprisonment	540	28	212	118	94	19	9	8	52		
Prison Only	507	27	202	112	83	19	9	8	47		
Up to 12 Months	62	11	18	4	20	1	0	0	8		
13 to 60 Months	303	14	123	72	58	3	2	4	27		
61 to 120 Months	113	2	49	32	5	9	6	3	7		
Over 120 Months	29	0	12	4	0	6	1	1	5		
Prison and Alternatives	33	1	10	6	11	0	0	0	5		
PROBATION											
Total Receiving Probation	89	2	18	3	33	0	0	3	30		
Probation Only	46	1	6	0	17	0	0	2	20		
Probation and Alternatives	43	1	12	3	16	0	0	1	10		
FINE ONLY	0	0	0	0	0	0	0	0	0		

District of New Mexico

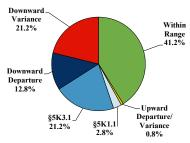
Fiscal Year 2021



Type of Crime

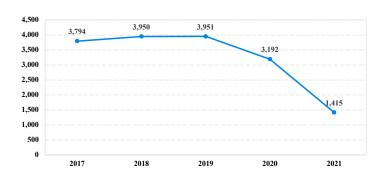


Sentence Imposed Relative to the Guideline Range

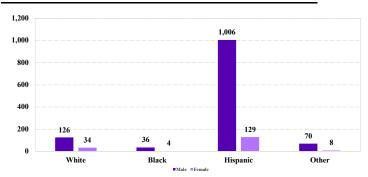


SENTENCING INFORMATION BY TYPE OF CRIME

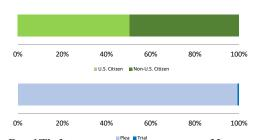
Number of Federal Offenders Over Time



Race and Gender



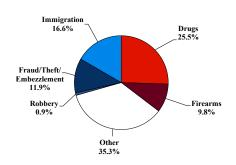
Citizenship, Guilty Pleas, and Trials



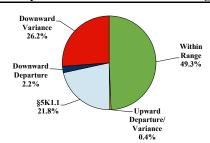
			Drug Frau	Fraud/Theft	■ Ple	a Iriai	Money		
_	TOTAL	Immigration	Trafficking	Firearms	/Embezzle	Robbery	Child Porn	Laundering	All Other
	1,415	827	260	122	20	24	4	4	154
Mean Sentence (months)	32	11	62	45	19	110	107	204	69
Median Sentence (months)	15	8	53	33	13	84	121	150	30
IMPRISONMENT									
Total Receiving Imprisonment	1,392	818	260	121	18	24	4	4	143
Prison Only	1,267	794	224	104	16	15	4	4	106
Up to 12 Months	559	491	29	15	5	1	0	0	18
13 to 60 Months	537	300	106	66	10	5	1	1	48
61 to 120 Months	116	3	65	19	1	2	1	1	24
Over 120 Months	55	0	24	4	0	7	2	2	16
Prison and Alternatives	125	24	36	17	2	9	0	0	37
PROBATION									
Total Receiving Probation	23	9	0	1	2	0	0	0	11
Probation Only	20	8	0	1	2	0	0	0	9
Probation and Alternatives	3	1	0	0	0	0	0	0	2
FINE ONLY	0	0	0	0	0	0	0	0	0

Northern District of New York Fiscal Year 2021

Type of Crime

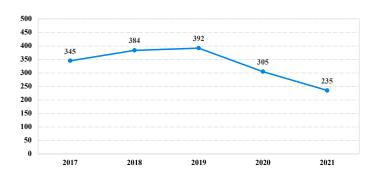


Sentence Imposed Relative to the Guideline Range

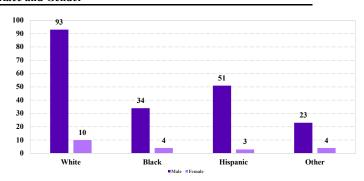


SENTENCING INFORMATION BY TYPE OF CRIME

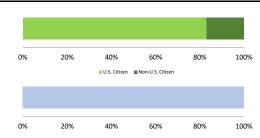
Number of Federal Offenders Over Time



Race and Gender



Citizenship, Guilty Pleas, and Trials



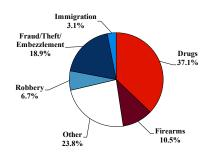
			Drug Fraud/Theft			■ Ple	■ Plea ■ Trial		
_	TOTAL	Immigration	Trafficking	Firearms	/Embezzle	Robbery	Child Porn	Laundering	All Other
	235	39	60	23	28	2	11	8	64
Mean Sentence (months)	55	18	50	44	8		162	49	83
Median Sentence (months)	30	8	40	39	0		151	45	18
IMPRISONMENT									
Total Receiving Imprisonment	196	39	60	22	8	2	11	8	46
Prison Only	195	39	60	22	7	2	11	8	46
Up to 12 Months	45	20	11	0	4	0	0	0	10
13 to 60 Months	92	19	32	17	2	0	0	6	16
61 to 120 Months	24	0	14	5	0	0	1	2	2
Over 120 Months	34	0	3	0	1	2	10	0	18
Prison and Alternatives	1	0	0	0	1	0	0	0	0
PROBATION									
Total Receiving Probation	36	0	0	1	18	0	0	0	17
Probation Only	35	0	0	1	17	0	0	0	17
Probation and Alternatives	1	0	0	0	1	0	0	0	0
FINE ONLY	3	0	0	0	2	0	0	0	1

Southern District of New York

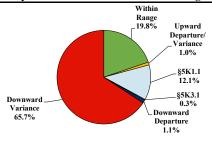
Fiscal Year 2021



Type of Crime

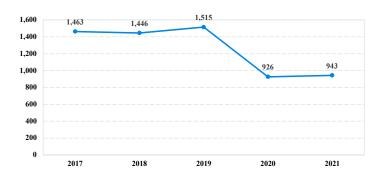


Sentence Imposed Relative to the Guideline Range

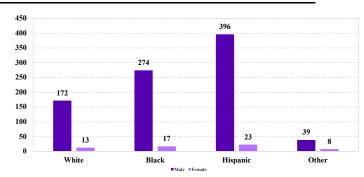


SENTENCING INFORMATION BY TYPE OF CRIME

Number of Federal Offenders Over Time



Race and Gender



Citizenship, Guilty Pleas, and Trials



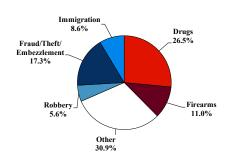
			Drug Frau			Fraud/Theft			Money	
_	TOTAL	Immigration	Trafficking	Firearms	/Embezzle	Robbery	Child Porn	Laundering	All Other	
	943	29	344	99	178	63	12	56	162	
Mean Sentence (months)	48	13	53	39	20	65	64	23	83	
Median Sentence (months)	30	5	46	36	12	60	60	9	41	
IMPRISONMENT										
Total Receiving Imprisonment	895	27	333	98	164	63	11	56	143	
Prison Only	852	25	317	92	156	60	10	55	137	
Up to 12 Months	221	14	65	13	63	6	1	29	30	
13 to 60 Months	401	10	143	64	84	24	4	20	52	
61 to 120 Months	152	1	78	14	7	24	4	4	20	
Over 120 Months	78	0	31	1	2	6	1	2	35	
Prison and Alternatives	43	2	16	6	8	3	1	1	6	
PROBATION										
Total Receiving Probation	45	2	11	1	14	0	1	0	16	
Probation Only	31	1	6	0	13	0	1	0	10	
Probation and Alternatives	14	1	5	1	1	0	0	0	6	
FINE ONLY	3	0	0	0	0	0	0	0	3	

Eastern District of New York

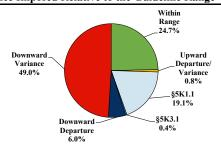
Fiscal Year 2021



Type of Crime

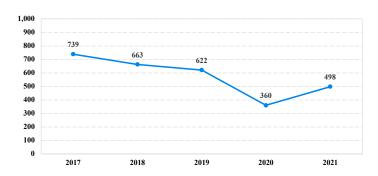


Sentence Imposed Relative to the Guideline Range

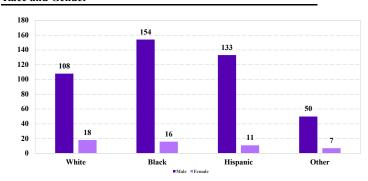


SENTENCING INFORMATION BY TYPE OF CRIME

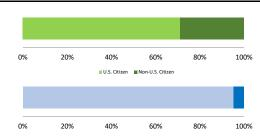
Number of Federal Offenders Over Time



Race and Gender



Citizenship, Guilty Pleas, and Trials



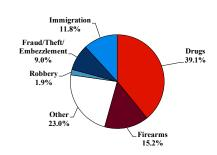
			Drug Fr		Fraud/Theft	Pie	Money		
_	TOTAL	Immigration	Trafficking	Firearms	/Embezzle	Robbery	Child Porn	Laundering	All Other
	498	43	132	55	86	28	9	28	117
Mean Sentence (months)	39	14	40	25	12	77	40	18	67
Median Sentence (months)	12	12	22	21	4	65	48	6	16
IMPRISONMENT									
Total Receiving Imprisonment	423	42	124	44	60	27	8	23	95
Prison Only	397	42	120	41	53	26	7	23	85
Up to 12 Months	135	17	42	7	29	5	1	12	22
13 to 60 Months	177	25	46	31	22	7	6	9	31
61 to 120 Months	50	0	23	3	1	8	0	2	13
Over 120 Months	35	0	9	0	1	6	0	0	19
Prison and Alternatives	26	0	4	3	7	1	1	0	10
PROBATION									
Total Receiving Probation	75	1	8	11	26	1	1	5	22
Probation Only	69	1	8	9	24	1	1	4	21
Probation and Alternatives	6	0	0	2	2	0	0	1	1
FINE ONLY	0	0	0	0	0	0	0	0	0

Western District of New York

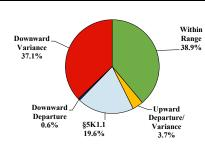
Fiscal Year 2021



Type of Crime

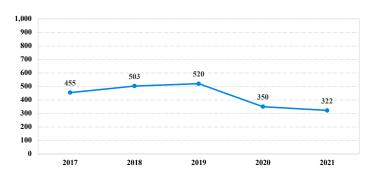


Sentence Imposed Relative to the Guideline Range

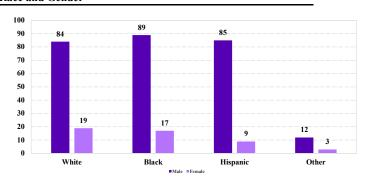


SENTENCING INFORMATION BY TYPE OF CRIME

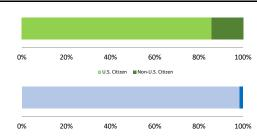
Number of Federal Offenders Over Time



Race and Gender



Citizenship, Guilty Pleas, and Trials



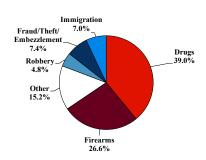
			Drug Fra			Fraud/Theft			Money		
_	TOTAL	Immigration	Trafficking	Firearms	/Embezzle	Robbery	Child Porn	Laundering	All Other		
	322	38	125	49	29	6	17	4	54		
Mean Sentence (months)	60	5	69	45	18	116	97	32	100		
Median Sentence (months)	36	2	52	36	6	80	84	4	39		
IMPRISONMENT											
Total Receiving Imprisonment	290	35	120	46	16	6	17	3	47		
Prison Only	273	33	109	45	16	6	16	3	45		
Up to 12 Months	66	28	12	10	4	0	1	2	9		
13 to 60 Months	103	5	46	25	10	1	3	0	13		
61 to 120 Months	57	0	32	7	2	3	6	1	6		
Over 120 Months	47	0	19	3	0	2	6	0	17		
Prison and Alternatives	17	2	11	1	0	0	1	0	2		
PROBATION											
Total Receiving Probation	29	3	5	3	11	0	0	1	6		
Probation Only	24	3	5	3	7	0	0	1	5		
Probation and Alternatives	5	0	0	0	4	0	0	0	1		
FINE ONLY	3	0	0	0	2	0	0	0	1		

Eastern District of North Carolina Number of Federal Offenders Over Time

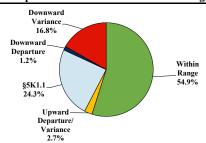
Fiscal Year 2021



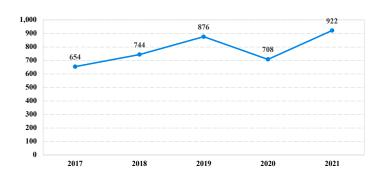
Type of Crime



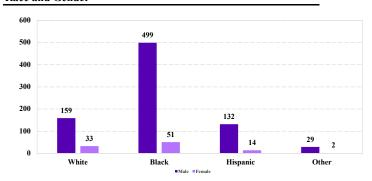
Sentence Imposed Relative to the Guideline Range



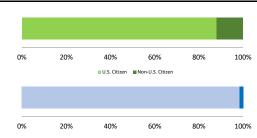
SENTENCING INFORMATION BY TYPE OF CRIME



Race and Gender



Citizenship, Guilty Pleas, and Trials

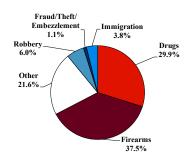


			Drug		Fraud/Theft			Money	
_	TOTAL	Immigration	Trafficking	Firearms	/Embezzle	Robbery	Child Porn	Laundering	All Other
	922	65	332	245	68	44	13	5	150
Mean Sentence (months)	72	13	107	59	20	112	112	83	46
Median Sentence (months)	57	8	96	51	12	108	120	78	0
IMPRISONMENT									
Total Receiving Imprisonment	790	57	326	232	45	44	13	4	69
Prison Only	788	57	325	231	45	44	13	4	69
Up to 12 Months	72	30	10	9	8	1	1	0	13
13 to 60 Months	299	26	72	132	33	7	2	1	26
61 to 120 Months	261	1	140	75	3	23	5	1	13
Over 120 Months	156	0	103	15	1	13	5	2	17
Prison and Alternatives	2	0	1	1	0	0	0	0	0
PROBATION									
Total Receiving Probation	125	8	6	13	22	0	0	1	75
Probation Only	107	6	4	10	20	0	0	1	66
Probation and Alternatives	18	2	2	3	2	0	0	0	9
FINE ONLY	7	0	0	0	1	0	0	0	6

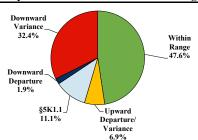
Middle District of North Carolina Number of Federal Offenders Over Time

Fiscal Year 2021

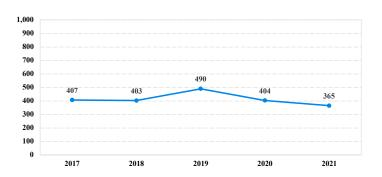
Type of Crime



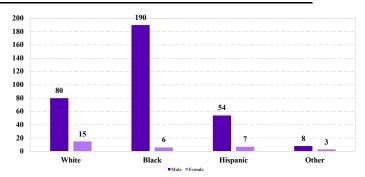
Sentence Imposed Relative to the Guideline Range



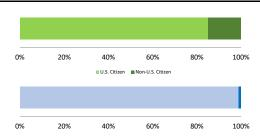
SENTENCING INFORMATION BY TYPE OF CRIME



Race and Gender



Citizenship, Guilty Pleas, and Trials

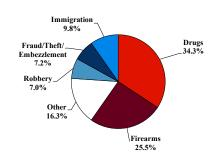


						Fraud/Theft			
_	TOTAL	Immigration	Trafficking	Firearms	/Embezzle	Robbery	Child Porn	Laundering	All Other
	365	14	109	137	4	22	22	9	48
Mean Sentence (months)	74	19	75	58	23	109	127	47	103
Median Sentence (months)	60	13	63	54	15	94	84	14	36
IMPRISONMENT									
Total Receiving Imprisonment	323	14	96	130	2	22	22	8	29
Prison Only	319	14	95	127	2	22	22	8	29
Up to 12 Months	15	6	5	4	0	0	0	0	0
13 to 60 Months	132	7	33	70	1	2	5	5	9
61 to 120 Months	118	1	35	48	1	12	10	2	9
Over 120 Months	54	0	22	5	0	8	7	1	11
Prison and Alternatives	4	0	1	3	0	0	0	0	0
PROBATION									
Total Receiving Probation	33	0	13	7	2	0	0	1	10
Probation Only	22	0	8	3	2	0	0	1	8
Probation and Alternatives	11	0	5	4	0	0	0	0	2
FINE ONLY	9	0	0	0	0	0	0	0	9

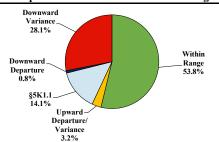
Western District of North Carolina Number of Federal Offenders Over Time

Fiscal Year 2021

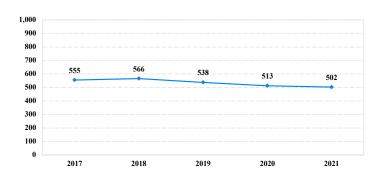
Type of Crime



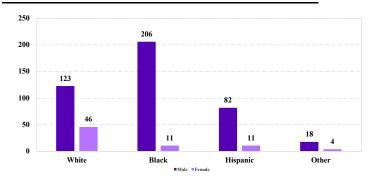
Sentence Imposed Relative to the Guideline Range



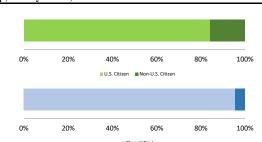
SENTENCING INFORMATION BY TYPE OF CRIME



Race and Gender



Citizenship, Guilty Pleas, and Trials



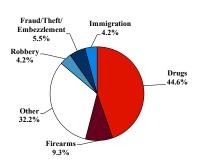
			Drug		Fraud/Theft	■ Pie	a Iriai	Money	
_	TOTAL	Immigration	Trafficking	Firearms	/Embezzle	Robbery	Child Porn	Laundering	All Other
	502	49	172	128	36	35	27	11	44
Mean Sentence (months)	83	11	101	56	35	124	140	76	148
Median Sentence (months)	60	8	94	48	24	120	135	60	49
IMPRISONMENT									
Total Receiving Imprisonment	484	49	168	125	33	35	27	11	36
Prison Only	476	49	165	123	33	35	26	11	34
Up to 12 Months	48	32	0	6	7	0	0	0	3
13 to 60 Months	191	17	53	81	18	4	1	6	11
61 to 120 Months	126	0	67	25	7	14	9	2	2
Over 120 Months	111	0	45	11	1	17	16	3	18
Prison and Alternatives	8	0	3	2	0	0	1	0	2
PROBATION									
Total Receiving Probation	18	0	4	3	3	0	0	0	8
Probation Only	13	0	3	3	3	0	0	0	4
Probation and Alternatives	5	0	1	0	0	0	0	0	4
FINE ONLY	0	0	0	0	0	0	0	0	0

District of North Dakota

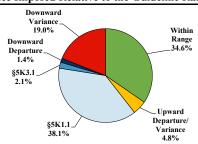
Fiscal Year 2021



Type of Crime

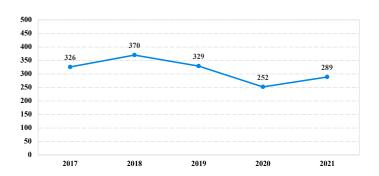


Sentence Imposed Relative to the Guideline Range

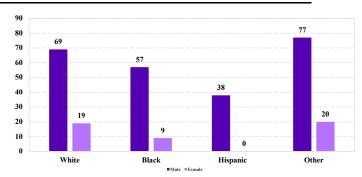


SENTENCING INFORMATION BY TYPE OF CRIME

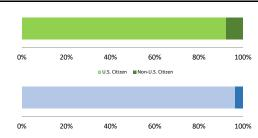
Number of Federal Offenders Over Time



Race and Gender



Citizenship, Guilty Pleas, and Trials

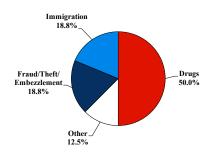


			Drug		Fraud/Theft	■ Pie	a Iriai	Money	
	TOTAL	Immigration		Firearms	/Embezzle	Robbery	Child Porn	Laundering	All Other
	289	12	128	27	16	12	8	5	81
Mean Sentence (months)	67	2	77	56	16	68	123	129	68
Median Sentence (months)	37	2	52	51	1	69	88	66	24
IMPRISONMENT									
Total Receiving Imprisonment	280	12	128	26	12	12	8	5	77
Prison Only	265	12	121	24	10	12	8	5	73
Up to 12 Months	61	12	20	4	3	0	0	0	22
13 to 60 Months	104	0	44	10	7	6	3	1	33
61 to 120 Months	53	0	30	9	0	5	2	3	4
Over 120 Months	47	0	27	1	0	1	3	1	14
Prison and Alternatives	15	0	7	2	2	0	0	0	4
PROBATION									
Total Receiving Probation	8	0	0	1	4	0	0	0	3
Probation Only	8	0	0	1	4	0	0	0	3
Probation and Alternatives	0	0	0	0	0	0	0	0	0
FINE ONLY	1	0	0	0	0	0	0	0	1

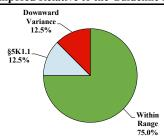
Northern Mariana Islands

Fiscal Year 2021

Type of Crime

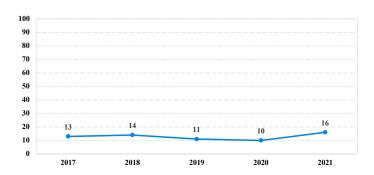


Sentence Imposed Relative to the Guideline Range

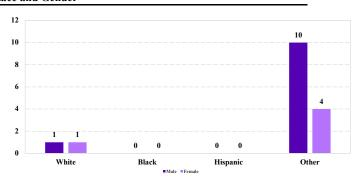


SENTENCING INFORMATION BY TYPE OF CRIME

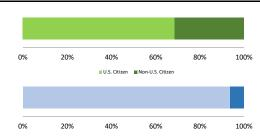
Number of Federal Offenders Over Time



Race and Gender



Citizenship, Guilty Pleas, and Trials



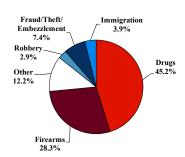
			Drug		Fraud/Theft	■ Ple	a Trial	Money	
_	TOTAL	Immigration	Trafficking	Firearms	/Embezzle	Robbery	Child Porn	Laundering	All Other
	16	3	8	0	3	0	0	0	2
Mean Sentence (months)	34	0	65		9				
Median Sentence (months)	1	0	50		2				
IMPRISONMENT									
Total Receiving Imprisonment	9	1	6	0	2	0	0	0	0
Prison Only	8	1	5	0	2	0	0	0	0
Up to 12 Months	2	1	0	0	1	0	0	0	0
13 to 60 Months	2	0	1	0	1	0	0	0	0
61 to 120 Months	3	0	3	0	0	0	0	0	0
Over 120 Months	1	0	1	0	0	0	0	0	0
Prison and Alternatives	1	0	1	0	0	0	0	0	0
PROBATION									
Total Receiving Probation	7	2	2	0	1	0	0	0	2
Probation Only	7	2	2	0	1	0	0	0	2
Probation and Alternatives	0	0	0	0	0	0	0	0	0
FINE ONLY	0	0	0	0	0	0	0	0	0

Northern District of Ohio

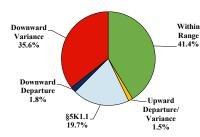
Fiscal Year 2021



Type of Crime

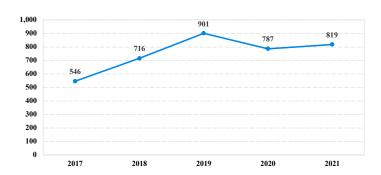


Sentence Imposed Relative to the Guideline Range

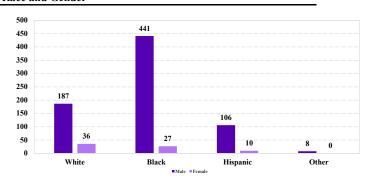


SENTENCING INFORMATION BY TYPE OF CRIME

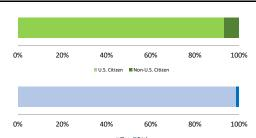
Number of Federal Offenders Over Time



Race and Gender



Citizenship, Guilty Pleas, and Trials



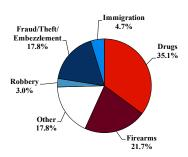
			Drug		Fraud/Theft		a = 111a1	Money	
_	TOTAL	Immigration	Trafficking	Firearms	/Embezzle	Robbery	Child Porn	Laundering	All Other
	819	32	368	232	61	24	19	12	71
Mean Sentence (months)	55	6	70	43	14	114	134	18	40
Median Sentence (months)	37	4	60	36	3	76	108	0	12
IMPRISONMENT									
Total Receiving Imprisonment	723	30	342	223	32	24	19	5	48
Prison Only	707	30	334	218	32	24	19	5	45
Up to 12 Months	82	25	19	13	11	1	0	1	12
13 to 60 Months	375	5	156	164	17	8	1	2	22
61 to 120 Months	164	0	105	34	4	5	11	2	3
Over 120 Months	86	0	54	7	0	10	7	0	8
Prison and Alternatives	16	0	8	5	0	0	0	0	3
PROBATION									
Total Receiving Probation	92	2	26	9	28	0	0	7	20
Probation Only	67	2	17	5	21	0	0	6	16
Probation and Alternatives	25	0	9	4	7	0	0	1	4
FINE ONLY	4	0	0	0	1	0	0	0	3

Southern District of Ohio

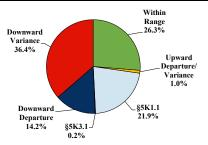
Fiscal Year 2021



Type of Crime

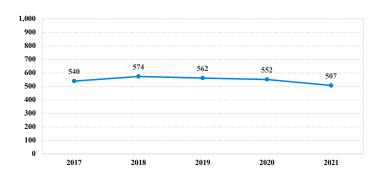


Sentence Imposed Relative to the Guideline Range

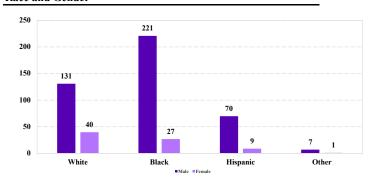


SENTENCING INFORMATION BY TYPE OF CRIME

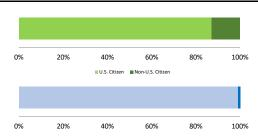
Number of Federal Offenders Over Time



Race and Gender



Citizenship, Guilty Pleas, and Trials



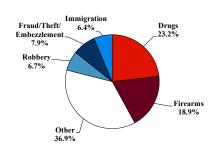
			Drug		Fraud/Theft			Money	
_	TOTAL	Immigration	Trafficking	Firearms	/Embezzle	Robbery	Child Porn	Laundering	All Other
	507	24	178	110	90	15	12	17	61
Mean Sentence (months)	51	8	54	30	6	106	106	87	126
Median Sentence (months)	30	6	48	30	0	90	105	72	46
IMPRISONMENT									
Total Receiving Imprisonment	407	20	165	97	32	15	12	17	49
Prison Only	391	20	159	93	27	15	12	17	48
Up to 12 Months	61	14	21	9	9	0	0	2	6
13 to 60 Months	207	6	79	80	18	2	2	5	15
61 to 120 Months	76	0	49	3	0	9	6	5	4
Over 120 Months	47	0	10	1	0	4	4	5	23
Prison and Alternatives	16	0	6	4	5	0	0	0	1
PROBATION									
Total Receiving Probation	100	4	13	13	58	0	0	0	12
Probation Only	78	2	12	9	47	0	0	0	8
Probation and Alternatives	22	2	1	4	11	0	0	0	4
FINE ONLY	0	0	0	0	0	0	0	0	0

Northern District of Oklahoma

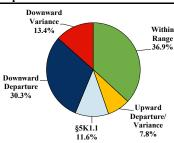
Fiscal Year 2021



Type of Crime

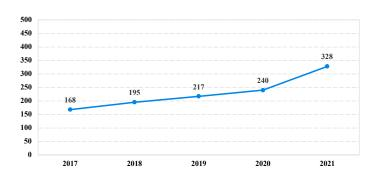


Sentence Imposed Relative to the Guideline Range

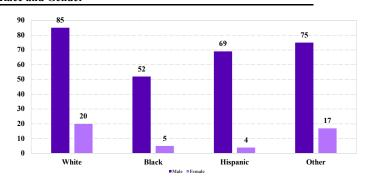


SENTENCING INFORMATION BY TYPE OF CRIME

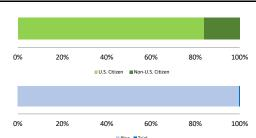
Number of Federal Offenders Over Time



Race and Gender



Citizenship, Guilty Pleas, and Trials



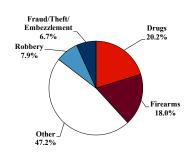
			Drug Fra				Money			
_	TOTAL	Immigration	Trafficking	Firearms	/Embezzle	Robbery	Child Porn	Laundering	All Other	
	328	21	74	62	26	22	13	9	101	
Mean Sentence (months)	56	13	73	32	11	64	104	37	73	
Median Sentence (months)	30	6	68	27	7	52	84	33	30	
IMPRISONMENT										
Total Receiving Imprisonment	278	21	62	51	18	20	13	9	84	
Prison Only	266	21	61	50	15	20	11	7	81	
Up to 12 Months	48	12	4	5	6	2	0	1	18	
13 to 60 Months	124	9	18	37	9	9	2	5	35	
61 to 120 Months	60	0	30	8	0	7	5	1	9	
Over 120 Months	34	0	9	0	0	2	4	0	19	
Prison and Alternatives	12	0	1	1	3	0	2	2	3	
PROBATION										
Total Receiving Probation	48	0	12	11	7	2	0	0	16	
Probation Only	35	0	7	9	6	2	0	0	11	
Probation and Alternatives	13	0	5	2	1	0	0	0	5	
FINE ONLY	2	0	0	0	1	0	0	0	1	

Eastern District of Oklahoma

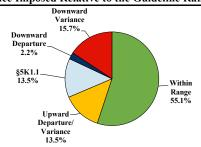
Fiscal Year 2021



Type of Crime

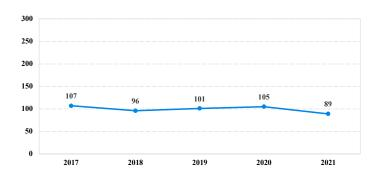


Sentence Imposed Relative to the Guideline Range

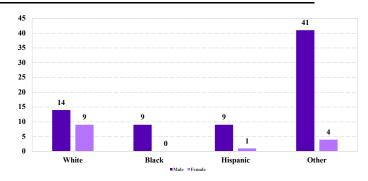


SENTENCING INFORMATION BY TYPE OF CRIME

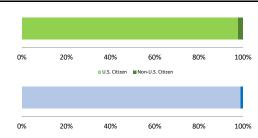
Number of Federal Offenders Over Time



Race and Gender



Citizenship, Guilty Pleas, and Trials



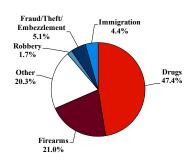
			Drug		Fraud/Theft	■ Pie	a Inai	Money	
_	TOTAL	Immigration		Firearms	/Embezzle	Robbery	Child Porn	Laundering	All Other
	89	0	18	16	6	7	1	1	40
Mean Sentence (months)	89		103	70	7	54			107
Median Sentence (months)	60		86	60	5	41			51
IMPRISONMENT									
Total Receiving Imprisonment	85	0	18	16	3	7	1	1	39
Prison Only	84	0	18	16	3	7	1	1	38
Up to 12 Months	3	0	0	0	1	0	0	0	2
13 to 60 Months	44	0	6	9	2	4	0	1	22
61 to 120 Months	19	0	5	6	0	3	0	0	5
Over 120 Months	18	0	7	1	0	0	1	0	9
Prison and Alternatives	1	0	0	0	0	0	0	0	1
PROBATION									
Total Receiving Probation	4	0	0	0	3	0	0	0	1
Probation Only	4	0	0	0	3	0	0	0	1
Probation and Alternatives	0	0	0	0	0	0	0	0	0
FINE ONLY	0	0	0	0	0	0	0	0	0

Western District of Oklahoma

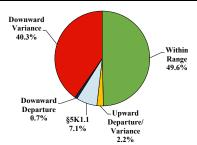
Fiscal Year 2021



Type of Crime

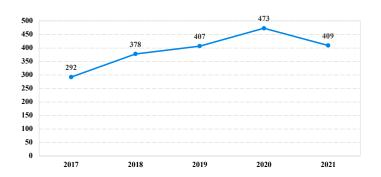


Sentence Imposed Relative to the Guideline Range

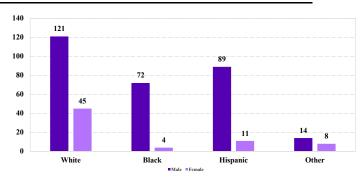


SENTENCING INFORMATION BY TYPE OF CRIME

Number of Federal Offenders Over Time



Race and Gender



Citizenship, Guilty Pleas, and Trials



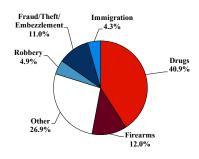
			Drug		Fraud/Theft			Money	
	TOTAL	Immigration	Trafficking	Firearms	/Embezzle	Robbery	Child Porn	Laundering	All Other
	409	18	130	86	21	7	5	13	129
Mean Sentence (months)	67	16	108	59	7	88	74	149	36
Median Sentence (months)	36	8	82	48	0	77	78	120	0
IMPRISONMENT									
Total Receiving Imprisonment	317	18	125	80	9	7	5	13	60
Prison Only	314	17	125	80	7	7	5	13	60
Up to 12 Months	47	9	1	3	3	0	1	0	30
13 to 60 Months	120	7	45	44	4	3	0	5	12
61 to 120 Months	81	1	38	30	0	2	3	2	5
Over 120 Months	66	0	41	3	0	2	1	6	13
Prison and Alternatives	3	1	0	0	2	0	0	0	0
PROBATION									
Total Receiving Probation	50	0	5	5	8	0	0	0	32
Probation Only	46	0	5	4	7	0	0	0	30
Probation and Alternatives	4	0	0	1	1	0	0	0	2
FINE ONLY	42	0	0	1	4	0	0	0	37

District of Oregon

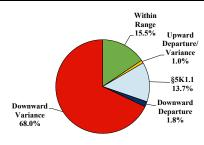
Fiscal Year 2021



Type of Crime

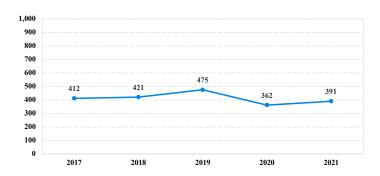


Sentence Imposed Relative to the Guideline Range

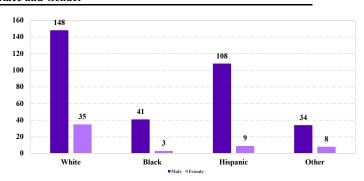


SENTENCING INFORMATION BY TYPE OF CRIME

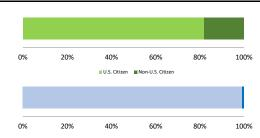
Number of Federal Offenders Over Time



Race and Gender



Citizenship, Guilty Pleas, and Trials



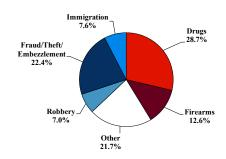
			Drug		Fraud/Theft		- III	Money	
_	TOTAL	Immigration	Trafficking	Firearms	/Embezzle	Robbery	Child Porn	Laundering	All Other
	391	17	154	47	43	19	16	13	82
Mean Sentence (months)	36	8	45	30	14	68	45	62	27
Median Sentence (months)	19	6	30	27	4	71	48	46	6
IMPRISONMENT									
Total Receiving Imprisonment	323	17	145	39	23	17	15	13	54
Prison Only	315	17	141	38	22	16	15	13	53
Up to 12 Months	79	13	31	6	7	1	0	1	20
13 to 60 Months	163	4	70	28	14	4	11	8	24
61 to 120 Months	56	0	32	4	1	9	4	2	4
Over 120 Months	17	0	8	0	0	2	0	2	5
Prison and Alternatives	8	0	4	1	1	1	0	0	1
PROBATION									
Total Receiving Probation	68	0	9	8	20	2	1	0	28
Probation Only	52	0	6	4	18	1	1	0	22
Probation and Alternatives	16	0	3	4	2	1	0	0	6
FINE ONLY	0	0	0	0	0	0	0	0	0

Eastern District of Pennsylvania

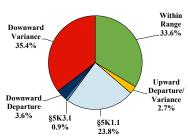
Fiscal Year 2021



Type of Crime

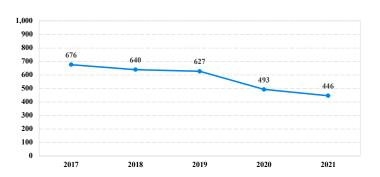


Sentence Imposed Relative to the Guideline Range

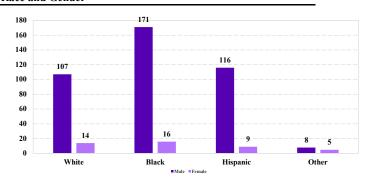


SENTENCING INFORMATION BY TYPE OF CRIME

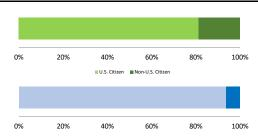
Number of Federal Offenders Over Time



Race and Gender



Citizenship, Guilty Pleas, and Trials



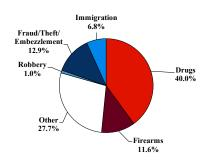
			Drug		Fraud/Theft		- III	Money	
_	TOTAL	Immigration	Trafficking	Firearms	/Embezzle	Robbery	Child Porn	Laundering	All Other
	446	34	128	56	100	31	21	12	64
Mean Sentence (months)	67	14	77	59	22	111	153	82	97
Median Sentence (months)	37	12	60	39	13	96	144	70	30
IMPRISONMENT									
Total Receiving Imprisonment	399	30	126	50	76	29	21	11	56
Prison Only	387	30	121	50	71	29	21	11	54
Up to 12 Months	56	14	13	2	18	0	1	1	7
13 to 60 Months	174	15	53	30	44	5	1	3	23
61 to 120 Months	85	1	30	12	8	16	8	3	7
Over 120 Months	72	0	25	6	1	8	11	4	17
Prison and Alternatives	12	0	5	0	5	0	0	0	2
PROBATION									
Total Receiving Probation	46	4	2	6	23	2	0	1	8
Probation Only	33	3	2	6	15	1	0	1	5
Probation and Alternatives	13	1	0	0	8	1	0	0	3
FINE ONLY	1	0	0	0	1	0	0	0	0

Middle District of Pennsylvania

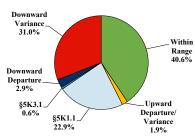
Fiscal Year 2021



Type of Crime

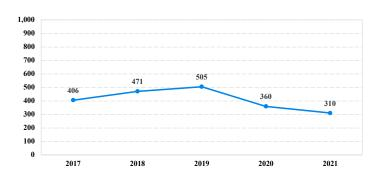


Sentence Imposed Relative to the Guideline Range

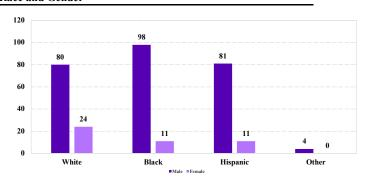


SENTENCING INFORMATION BY TYPE OF CRIME

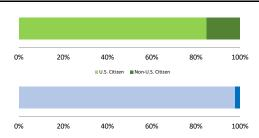
Number of Federal Offenders Over Time



Race and Gender



Citizenship, Guilty Pleas, and Trials



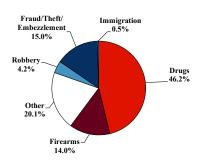
			Drug		Fraud/Theft	Ple	a ■Trial	Money	
_	TOTAL	Immigration	Trafficking	Firearms	/Embezzle	Robbery	Child Porn	Laundering	All Other
	310	21	123	36	40	3	9	2	76
Mean Sentence (months)	66	12	80	71	23	89	165		67
Median Sentence (months)	37	1	69	60	12	84	135		18
IMPRISONMENT									
Total Receiving Imprisonment	274	21	114	33	29	3	9	2	63
Prison Only	268	21	112	32	27	3	9	2	62
Up to 12 Months	49	16	10	3	5	0	0	0	15
13 to 60 Months	105	4	34	19	19	1	1	2	25
61 to 120 Months	59	1	43	2	2	1	3	0	7
Over 120 Months	55	0	25	8	1	1	5	0	15
Prison and Alternatives	6	0	2	1	2	0	0	0	1
PROBATION									
Total Receiving Probation	36	0	9	3	11	0	0	0	13
Probation Only	29	0	5	3	10	0	0	0	11
Probation and Alternatives	7	0	4	0	1	0	0	0	2
FINE ONLY	0	0	0	0	0	0	0	0	0

Western District of Pennsylvania

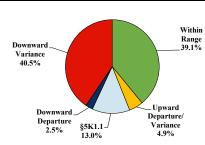
Fiscal Year 2021



Type of Crime

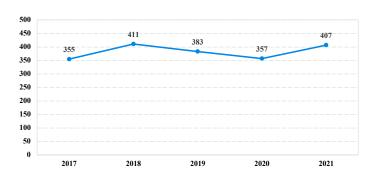


Sentence Imposed Relative to the Guideline Range

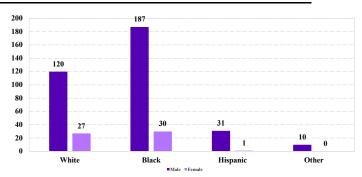


SENTENCING INFORMATION BY TYPE OF CRIME

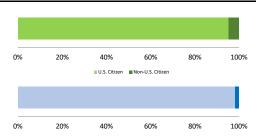
Number of Federal Offenders Over Time



Race and Gender



Citizenship, Guilty Pleas, and Trials



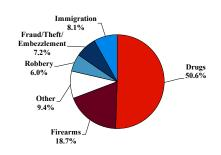
			Drug		Fraud/Theft			Money	
_	TOTAL	Immigration	Trafficking	Firearms	/Embezzle	Robbery	Child Porn	Laundering	All Other
	407	2	187	57	61	17	19	15	49
Mean Sentence (months)	48		55	40	19	62	88	35	49
Median Sentence (months)	30		40	30	12	48	72	20	12
IMPRISONMENT									
Total Receiving Imprisonment	338	2	161	49	40	17	19	10	40
Prison Only	325	2	154	48	38	17	19	10	37
Up to 12 Months	46	2	15	5	9	2	0	1	12
13 to 60 Months	168	0	78	27	27	8	8	6	14
61 to 120 Months	80	0	44	15	2	5	7	2	5
Over 120 Months	31	0	17	1	0	2	4	1	6
Prison and Alternatives	13	0	7	1	2	0	0	0	3
PROBATION									
Total Receiving Probation	69	0	26	8	21	0	0	5	9
Probation Only	43	0	19	7	7	0	0	4	6
Probation and Alternatives	26	0	7	1	14	0	0	1	3
FINE ONLY	0	0	0	0	0	0	0	0	0

Puerto Rico

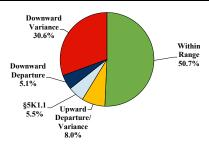
Fiscal Year 2021



Type of Crime

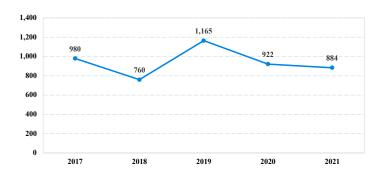


Sentence Imposed Relative to the Guideline Range

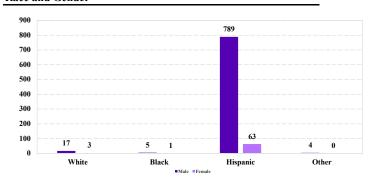


SENTENCING INFORMATION BY TYPE OF CRIME

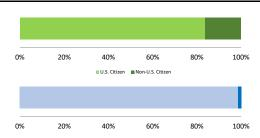
Number of Federal Offenders Over Time



Race and Gender



Citizenship, Guilty Pleas, and Trials



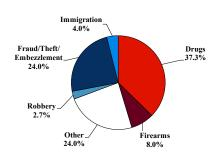
			Drug		Fraud/Theft	■ Pie	a Iriai	Money	
_	TOTAL	Immigration	Trafficking	Firearms	/Embezzle	Robbery	Child Porn	Laundering	All Other
	884	72	446	165	64	53	8	20	56
Mean Sentence (months)	55	9	69	35	6	112	63	27	73
Median Sentence (months)	46	7	63	30	0	102	63	11	24
IMPRISONMENT									
Total Receiving Imprisonment	778	60	431	157	19	51	7	13	40
Prison Only	759	60	422	151	15	51	7	13	40
Up to 12 Months	88	34	28	12	3	1	0	3	7
13 to 60 Months	356	26	168	124	11	4	3	8	12
61 to 120 Months	256	0	199	13	1	29	3	0	11
Over 120 Months	59	0	27	2	0	17	1	2	10
Prison and Alternatives	19	0	9	6	4	0	0	0	0
PROBATION									
Total Receiving Probation	106	12	15	8	45	2	1	7	16
Probation Only	98	12	12	8	44	2	1	5	14
Probation and Alternatives	8	0	3	0	1	0	0	2	2
FINE ONLY	0	0	0	0	0	0	0	0	0

District of Rhode Island

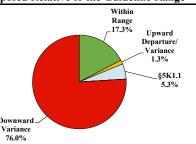
Fiscal Year 2021



Type of Crime

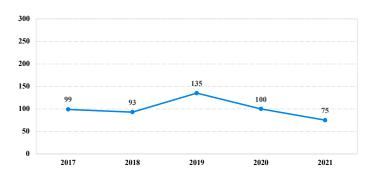


Sentence Imposed Relative to the Guideline Range

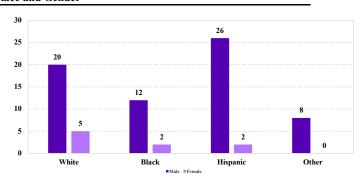


SENTENCING INFORMATION BY TYPE OF CRIME

Number of Federal Offenders Over Time



Race and Gender



Citizenship, Guilty Pleas, and Trials



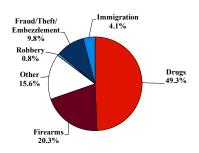
			Drug Fraud/Theft			■ Ple	a Trial	Money	
_	TOTAL	Immigration	Trafficking	Firearms	/Embezzle	Robbery	Child Porn	Laundering	All Other
	75	3	28	6	18	2	6	2	10
Mean Sentence (months)	50	15	46	29	28		69		123
Median Sentence (months)	36	12	45	34	27		66		48
IMPRISONMENT									
Total Receiving Imprisonment	63	3	26	4	14	2	5	1	8
Prison Only	62	3	25	4	14	2	5	1	8
Up to 12 Months	11	1	7	0	2	0	0	0	1
13 to 60 Months	35	2	10	4	11	2	2	1	3
61 to 120 Months	13	0	8	0	1	0	3	0	1
Over 120 Months	3	0	0	0	0	0	0	0	3
Prison and Alternatives	1	0	1	0	0	0	0	0	0
PROBATION									
Total Receiving Probation	12	0	2	2	4	0	1	1	2
Probation Only	6	0	0	2	3	0	0	1	0
Probation and Alternatives	6	0	2	0	1	0	1	0	2
FINE ONLY	0	0	0	0	0	0	0	0	0

District of South Carolina

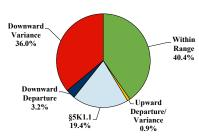
Fiscal Year 2021



Type of Crime

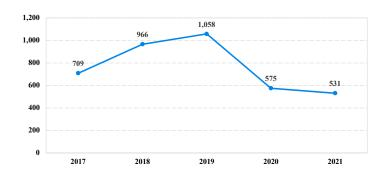


Sentence Imposed Relative to the Guideline Range

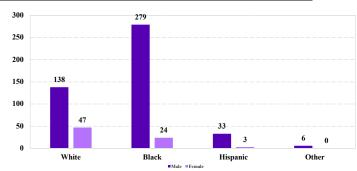


SENTENCING INFORMATION BY TYPE OF CRIME

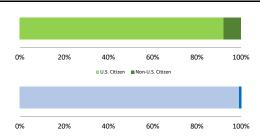
Number of Federal Offenders Over Time



Race and Gender



Citizenship, Guilty Pleas, and Trials



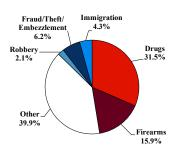
			Drug Frau			Fraud/Theft			Money		
_	TOTAL	Immigration	Trafficking	Firearms	/Embezzle	Robbery	Child Porn	Laundering	All Other		
	531	22	260	108	52	4	11	15	59		
Mean Sentence (months)	63	8	76	66	14	100	103	50	54		
Median Sentence (months)	46	7	60	60	1	116	120	30	12		
IMPRISONMENT											
Total Receiving Imprisonment	485	17	258	103	34	4	10	12	47		
Prison Only	478	17	254	102	34	4	10	12	45		
Up to 12 Months	83	11	32	6	13	0	2	4	15		
13 to 60 Months	185	6	93	49	20	1	1	1	14		
61 to 120 Months	139	0	87	35	1	1	2	5	8		
Over 120 Months	71	0	42	12	0	2	5	2	8		
Prison and Alternatives	7	0	4	1	0	0	0	0	2		
PROBATION											
Total Receiving Probation	46	5	2	5	18	0	1	3	12		
Probation Only	33	2	2	5	15	0	1	3	5		
Probation and Alternatives	13	3	0	0	3	0	0	0	7		
FINE ONLY	0	0	0	0	0	0	0	0	0		

District of South Dakota

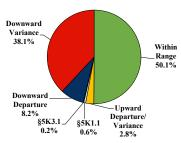
Fiscal Year 2021



Type of Crime

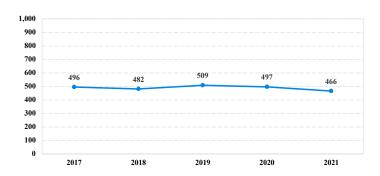


Sentence Imposed Relative to the Guideline Range

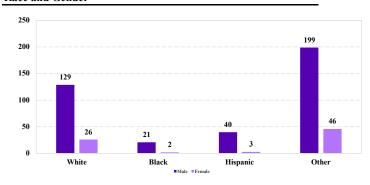


SENTENCING INFORMATION BY TYPE OF CRIME

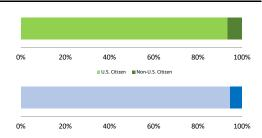
Number of Federal Offenders Over Time



Race and Gender



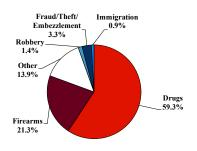
Citizenship, Guilty Pleas, and Trials



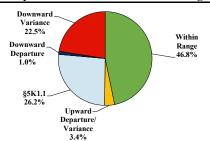
			Drug		Fraud/Theft	■ Ple	a Iriai	Money	
_	TOTAL	Immigration	Trafficking	Firearms	/Embezzle	Robbery	Child Porn	Laundering	All Other
	466	20	143	74	29	10	21	2	167
Mean Sentence (months)	67	5	116	31	20	116	61		53
Median Sentence (months)	36	4	120	29	10	111	60		21
IMPRISONMENT									
Total Receiving Imprisonment	438	20	143	68	18	10	21	2	156
Prison Only	408	20	134	63	16	10	21	2	142
Up to 12 Months	72	17	6	8	3	0	2	0	36
13 to 60 Months	191	3	40	48	12	2	12	0	74
61 to 120 Months	71	0	37	7	1	4	6	1	15
Over 120 Months	74	0	51	0	0	4	1	1	17
Prison and Alternatives	30	0	9	5	2	0	0	0	14
PROBATION									
Total Receiving Probation	27	0	0	6	10	0	0	0	11
Probation Only	23	0	0	6	8	0	0	0	9
Probation and Alternatives	4	0	0	0	2	0	0	0	2
FINE ONLY	1	0	0	0	1	0	0	0	0

Eastern District of Tennessee Fiscal Year 2021

Type of Crime

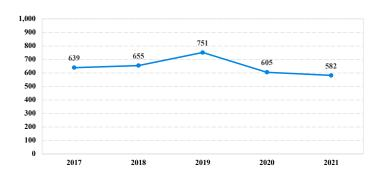


Sentence Imposed Relative to the Guideline Range

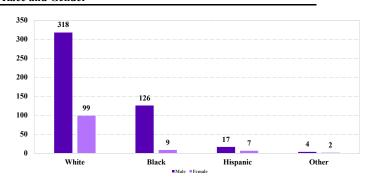


SENTENCING INFORMATION BY TYPE OF CRIME

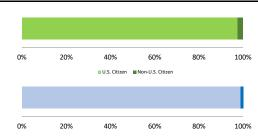
Number of Federal Offenders Over Time



Race and Gender



Citizenship, Guilty Pleas, and Trials



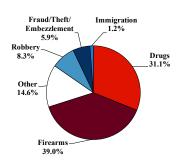
			Drug		Fraud/Theft	■ Ple	a Trial	Money	
	TOTAL	Immigration	Trafficking	Firearms	/Embezzle	Robbery	Child Porn	Laundering	All Other
	582	5	343	124	19	8	11	30	42
Mean Sentence (months)	85	19	92	65	19	145	156	85	100
Median Sentence (months)	70	5	84	47	12	124	151	70	31
IMPRISONMENT									
Total Receiving Imprisonment	558	5	338	118	10	8	11	30	38
Prison Only	552	4	335	117	9	8	11	30	38
Up to 12 Months	27	2	9	6	0	0	0	2	8
13 to 60 Months	205	1	101	68	8	2	1	11	13
61 to 120 Months	187	1	136	28	1	2	3	10	6
Over 120 Months	133	0	89	15	0	4	7	7	11
Prison and Alternatives	6	1	3	1	1	0	0	0	0
PROBATION									
Total Receiving Probation	24	0	5	6	9	0	0	0	4
Probation Only	18	0	4	5	7	0	0	0	2
Probation and Alternatives	6	0	1	1	2	0	0	0	2
FINE ONLY	0	0	0	0	0	0	0	0	0

Middle District of Tennessee

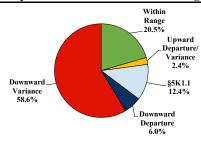
Fiscal Year 2021



Type of Crime

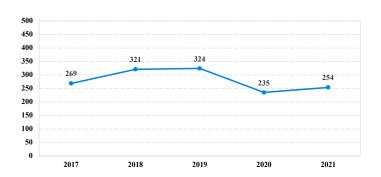


Sentence Imposed Relative to the Guideline Range

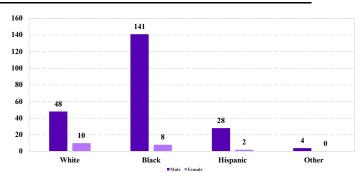


SENTENCING INFORMATION BY TYPE OF CRIME

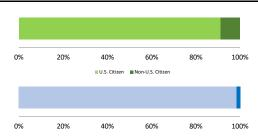
Number of Federal Offenders Over Time



Race and Gender



Citizenship, Guilty Pleas, and Trials

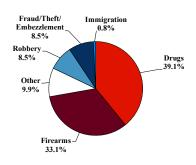


			Drug		Fraud/Theft		· -	Money	
	TOTAL	Immigration	Trafficking	Firearms	/Embezzle	Robbery	Child Porn	Laundering	All Other
	254	3	79	99	15	21	1	3	33
Mean Sentence (months)	63	13	87	55	28	81		120	34
Median Sentence (months)	48	8	81	37	21	84		60	5
IMPRISONMENT									
Total Receiving Imprisonment	241	3	79	94	14	20	1	2	28
Prison Only	231	3	77	91	12	18	1	2	27
Up to 12 Months	28	2	4	7	2	0	0	0	13
13 to 60 Months	115	1	29	58	9	6	0	1	11
61 to 120 Months	57	0	29	17	1	9	0	0	1
Over 120 Months	31	0	15	9	0	3	1	1	2
Prison and Alternatives	10	0	2	3	2	2	0	0	1
PROBATION									
Total Receiving Probation	8	0	0	5	1	1	0	1	0
Probation Only	4	0	0	2	1	0	0	1	0
Probation and Alternatives	4	0	0	3	0	1	0	0	0
FINE ONLY	5	0	0	0	0	0	0	0	5

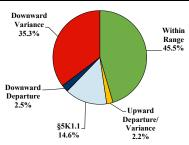
Western District of Tennessee Fiscal Year 2021



Type of Crime

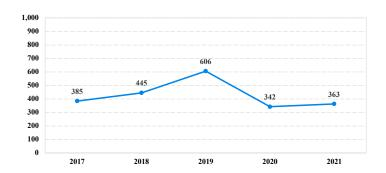


Sentence Imposed Relative to the Guideline Range

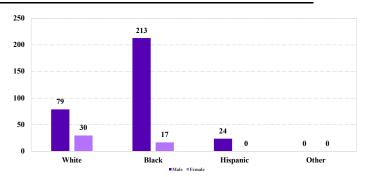


SENTENCING INFORMATION BY TYPE OF CRIME

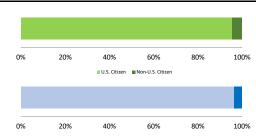
Number of Federal Offenders Over Time



Race and Gender



Citizenship, Guilty Pleas, and Trials



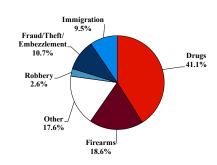
			Drug Fraud/Theft		■ Ple	a Trial	Money		
_	TOTAL	Immigration	Trafficking	Firearms	/Embezzle	Robbery	Child Porn	Laundering	All Other
	363	3	141	120	31	31	3	2	32
Mean Sentence (months)	81	12	87	59	18	177	241		97
Median Sentence (months)	60	14	78	50	10	144	240		35
IMPRISONMENT									
Total Receiving Imprisonment	348	3	138	118	23	31	3	2	30
Prison Only	331	3	132	116	16	31	3	2	28
Up to 12 Months	10	1	0	2	4	0	0	0	3
13 to 60 Months	149	2	51	71	9	3	0	1	12
61 to 120 Months	102	0	49	35	3	9	0	1	5
Over 120 Months	70	0	32	8	0	19	3	0	8
Prison and Alternatives	17	0	6	2	7	0	0	0	2
PROBATION									
Total Receiving Probation	15	0	3	2	8	0	0	0	2
Probation Only	9	0	0	2	5	0	0	0	2
Probation and Alternatives	6	0	3	0	3	0	0	0	0
FINE ONLY	0	0	0	0	0	0	0	0	0

Northern District of Texas

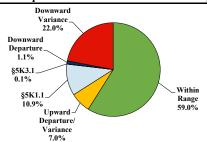
Fiscal Year 2021



Type of Crime

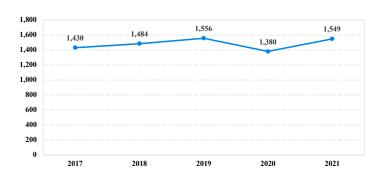


Sentence Imposed Relative to the Guideline Range

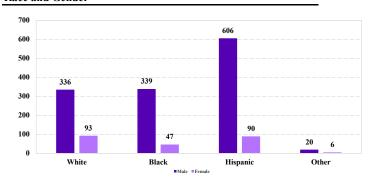


SENTENCING INFORMATION BY TYPE OF CRIME

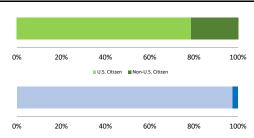
Number of Federal Offenders Over Time



Race and Gender



Citizenship, Guilty Pleas, and Trials



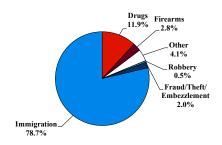
			Drug		Fraud/Theft	■ Ple	a Iriai	Money	
_	TOTAL	Immigration	Trafficking	Firearms	/Embezzle	Robbery	Child Porn	Laundering	All Other
	1,549	147	632	288	166	40	53	40	183
Mean Sentence (months)	84	29	115	58	32	133	134	80	88
Median Sentence (months)	60	24	105	46	24	119	120	57	27
IMPRISONMENT									
Total Receiving Imprisonment	1,482	147	624	284	136	40	53	39	159
Prison Only	1,481	147	623	284	136	40	53	39	159
Up to 12 Months	109	26	22	11	23	0	2	1	24
13 to 60 Months	651	108	167	177	95	10	6	21	67
61 to 120 Months	373	13	193	84	14	15	19	10	25
Over 120 Months	348	0	241	12	4	15	26	7	43
Prison and Alternatives	1	0	1	0	0	0	0	0	0
PROBATION									
Total Receiving Probation	67	0	8	4	30	0	0	1	24
Probation Only	60	0	8	1	28	0	0	1	22
Probation and Alternatives	7	0	0	3	2	0	0	0	2
FINE ONLY	0	0	0	0	0	0	0	0	0

Southern District of Texas

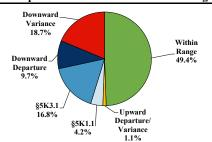
Fiscal Year 2021



Type of Crime

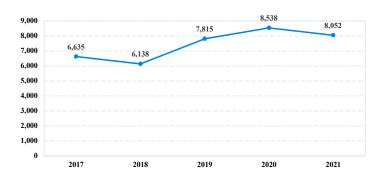


Sentence Imposed Relative to the Guideline Range

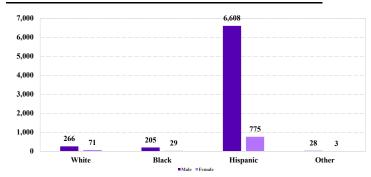


SENTENCING INFORMATION BY TYPE OF CRIME

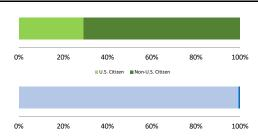
Number of Federal Offenders Over Time



Race and Gender



Citizenship, Guilty Pleas, and Trials



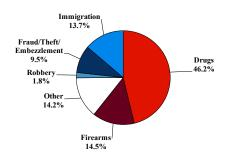
			ē			Fraud/Theft			Money		
_	TOTAL	Immigration	Trafficking	Firearms	/Embezzle	Robbery	Child Porn	Laundering	All Other		
	8,052	6,337	953	224	165	43	40	83	207		
Mean Sentence (months)	23	14	68	35	21	133	129	38	52		
Median Sentence (months)	12	9	60	27	5	117	114	13	18		
IMPRISONMENT											
Total Receiving Imprisonment	7,705	6,084	942	202	133	43	40	73	188		
Prison Only	7,543	5,958	928	199	131	43	40	67	177		
Up to 12 Months	3,466	3,278	40	18	67	0	0	19	44		
13 to 60 Months	3,463	2,610	498	149	52	12	8	36	98		
61 to 120 Months	427	66	283	30	6	10	13	5	14		
Over 120 Months	187	4	107	2	6	21	19	7	21		
Prison and Alternatives	162	126	14	3	2	0	0	6	11		
PROBATION											
Total Receiving Probation	347	253	11	22	32	0	0	10	19		
Probation Only	213	142	7	14	28	0	0	7	15		
Probation and Alternatives	134	111	4	8	4	0	0	3	4		
FINE ONLY	0	0	0	0	0	0	0	0	0		

Eastern District of Texas

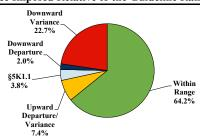
Fiscal Year 2021



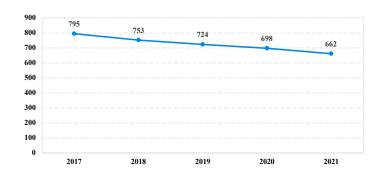
Type of Crime



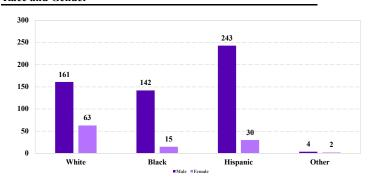
Sentence Imposed Relative to the Guideline Range



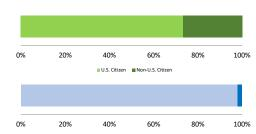
Number of Federal Offenders Over Time



Race and Gender



Citizenship, Guilty Pleas, and Trials



SENTENCING INFORMATION BY TYPE OF CRIME

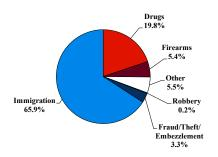
SENTENCING INFORMATION	VDI IIIL	or exame	Drug	Fraud/Theft			Money		
_	TOTAL	Immigration		Firearms	/Embezzle	Robbery	Child Porn	Laundering	All Other
	662	91	306	96	63	12	16	22	56
Mean Sentence (months)	88	23	125	50	36	97	163	94	85
Median Sentence (months)	60	13	120	37	24	94	143	70	24
IMPRISONMENT									
Total Receiving Imprisonment	637	91	302	95	52	12	16	20	49
Prison Only	629	89	300	93	50	12	16	20	49
Up to 12 Months	67	40	8	2	10	0	0	0	7
13 to 60 Months	239	41	56	75	29	3	0	8	27
61 to 120 Months	148	8	100	11	9	7	5	5	3
Over 120 Months	175	0	136	5	2	2	11	7	12
Prison and Alternatives	8	2	2	2	2	0	0	0	0
PROBATION									
Total Receiving Probation	24	0	4	1	11	0	0	2	6
Probation Only	20	0	2	1	11	0	0	0	6
Probation and Alternatives	4	0	2	0	0	0	0	2	0
FINE ONLY	1	0	0	0	0	0	0	0	1

Western District of Texas

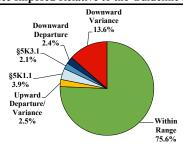
Fiscal Year 2021



Type of Crime

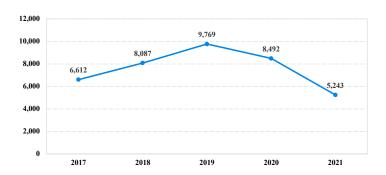


Sentence Imposed Relative to the Guideline Range

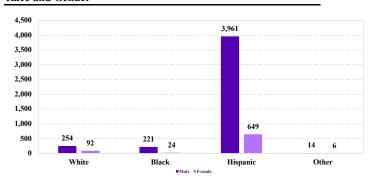


SENTENCING INFORMATION BY TYPE OF CRIME

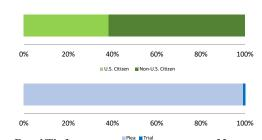
Number of Federal Offenders Over Time



Race and Gender



Citizenship, Guilty Pleas, and Trials



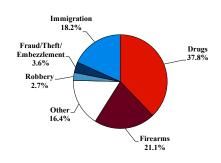
			9			Fraud/Theft			Money		
_	TOTAL	Immigration	Trafficking	Firearms	/Embezzle	Robbery	Child Porn	Laundering	All Other		
	5,243	3,454	1,026	283	171	13	32	28	236		
Mean Sentence (months)	31	15	78	42	12	128	95	35	36		
Median Sentence (months)	15	12	60	33	4	108	65	14	7		
IMPRISONMENT											
Total Receiving Imprisonment	4,868	3,226	984	265	134	11	30	21	197		
Prison Only	4,723	3,173	909	263	131	11	28	17	191		
Up to 12 Months	1,751	1,485	47	16	99	1	1	5	97		
13 to 60 Months	2,365	1,636	422	193	26	0	12	8	68		
61 to 120 Months	388	50	262	51	1	4	7	2	11		
Over 120 Months	219	2	178	3	5	6	8	2	15		
Prison and Alternatives	145	53	75	2	3	0	2	4	6		
PROBATION											
Total Receiving Probation	370	227	42	18	35	2	2	7	37		
Probation Only	287	176	21	16	30	2	1	5	36		
Probation and Alternatives	83	51	21	2	5	0	1	2	1		
FINE ONLY	5	1	0	0	2	0	0	0	2		

District of Utah

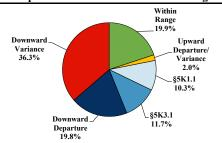
Fiscal Year 2021



Type of Crime

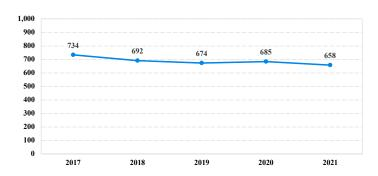


Sentence Imposed Relative to the Guideline Range

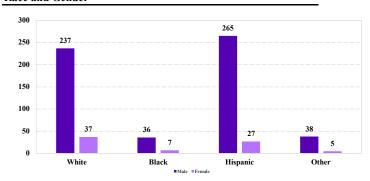


SENTENCING INFORMATION BY TYPE OF CRIME

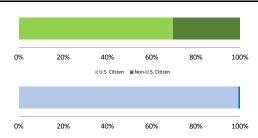
Number of Federal Offenders Over Time



Race and Gender



Citizenship, Guilty Pleas, and Trials



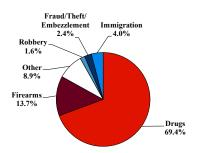
			Drug		Fraud/Theft			Money	
_	TOTAL	Immigration	Trafficking	Firearms	/Embezzle	Robbery	Child Porn	Laundering	All Other
	658	120	244	139	24	18	20	27	66
Mean Sentence (months)	36	10	53	24	22	40	67	57	36
Median Sentence (months)	24	6	48	20	21	46	60	36	11
IMPRISONMENT									
Total Receiving Imprisonment	582	103	236	120	16	15	19	21	52
Prison Only	577	103	232	119	16	15	19	21	52
Up to 12 Months	124	59	21	21	1	0	1	2	19
13 to 60 Months	333	44	131	92	14	12	8	13	19
61 to 120 Months	106	0	74	6	1	3	8	5	9
Over 120 Months	14	0	6	0	0	0	2	1	5
Prison and Alternatives	5	0	4	1	0	0	0	0	0
PROBATION									
Total Receiving Probation	73	17	8	19	8	3	1	6	11
Probation Only	72	17	8	19	7	3	1	6	11
Probation and Alternatives	1	0	0	0	1	0	0	0	0
FINE ONLY	3	0	0	0	0	0	0	0	3

District of Vermont

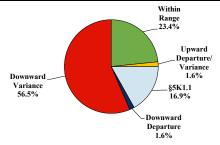
Fiscal Year 2021



Type of Crime

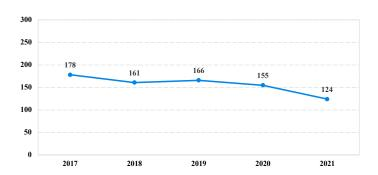


Sentence Imposed Relative to the Guideline Range

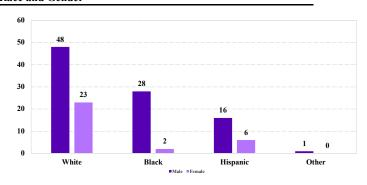


SENTENCING INFORMATION BY TYPE OF CRIME

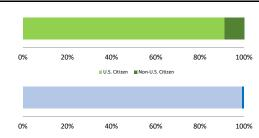
Number of Federal Offenders Over Time



Race and Gender



Citizenship, Guilty Pleas, and Trials



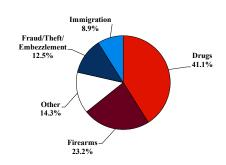
			Drug		Fraud/Theft	■Ple	a Trial	Money	
_	TOTAL	Immigration	Trafficking	Firearms	/Embezzle	Robbery	Child Porn	Laundering	All Other
	124	5	74	17	3	2	4	0	19
Mean Sentence (months)	21	10	27	5	3		50		9
Median Sentence (months)	12	0	22	0	0		47		0
IMPRISONMENT									
Total Receiving Imprisonment	113	5	70	15	2	2	4	0	15
Prison Only	111	5	69	15	2	2	4	0	14
Up to 12 Months	50	4	23	9	2	0	0	0	12
13 to 60 Months	50	1	39	6	0	1	2	0	1
61 to 120 Months	10	0	7	0	0	1	2	0	0
Over 120 Months	1	0	0	0	0	0	0	0	1
Prison and Alternatives	2	0	1	0	0	0	0	0	1
PROBATION									
Total Receiving Probation	11	0	4	2	1	0	0	0	4
Probation Only	11	0	4	2	1	0	0	0	4
Probation and Alternatives	0	0	0	0	0	0	0	0	0
FINE ONLY	0	0	0	0	0	0	0	0	0

Virgin Islands

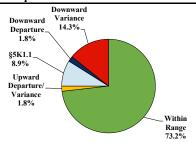
Fiscal Year 2021



Type of Crime

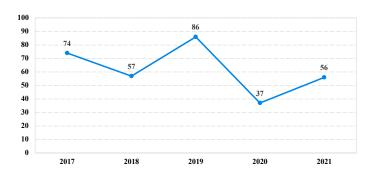


Sentence Imposed Relative to the Guideline Range

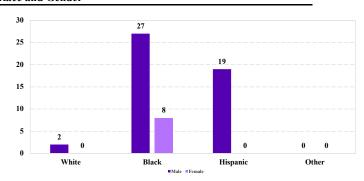


SENTENCING INFORMATION BY TYPE OF CRIME

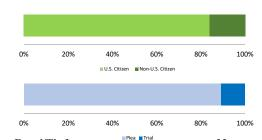
Number of Federal Offenders Over Time



Race and Gender



Citizenship, Guilty Pleas, and Trials



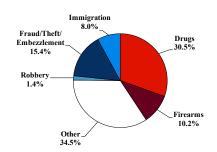
			Drug		Fraud/Theft	■ Pie	a Inai	Money	
_	TOTAL	Immigration	Trafficking	Firearms	/Embezzle	Robbery	Child Porn	Laundering	All Other
	56	5	23	13	7	0	1	3	4
Mean Sentence (months)	32	13	25	45	14			31	76
Median Sentence (months)	24	12	15	41	12			30	81
IMPRISONMENT									
Total Receiving Imprisonment	49	4	18	12	7	0	1	3	4
Prison Only	49	4	18	12	7	0	1	3	4
Up to 12 Months	12	2	5	1	4	0	0	0	0
13 to 60 Months	29	2	11	8	3	0	0	3	2
61 to 120 Months	7	0	1	3	0	0	1	0	2
Over 120 Months	1	0	1	0	0	0	0	0	0
Prison and Alternatives	0	0	0	0	0	0	0	0	0
PROBATION									
Total Receiving Probation	7	1	5	1	0	0	0	0	0
Probation Only	6	0	5	1	0	0	0	0	0
Probation and Alternatives	1	1	0	0	0	0	0	0	0
FINE ONLY	0	0	0	0	0	0	0	0	0

Eastern District of Virginia

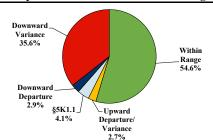
Fiscal Year 2021



Type of Crime

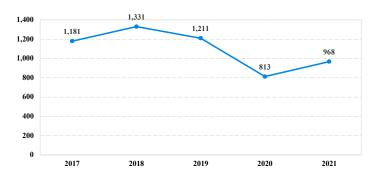


Sentence Imposed Relative to the Guideline Range

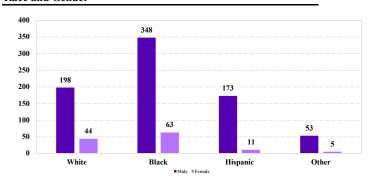


SENTENCING INFORMATION BY TYPE OF CRIME

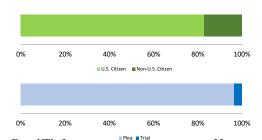
Number of Federal Offenders Over Time



Race and Gender



Citizenship, Guilty Pleas, and Trials



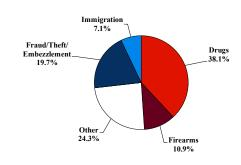
			Drug		Fraud/Theft	■ PIE	a Iriai	Money	
	TOTAL	Immigration	Trafficking	Firearms	/Embezzle	Robbery	Child Porn	Laundering	All Other
	968	77	263	99	149	14	40	19	307
Mean Sentence (months)	55	6	90	54	31	191	95	99	37
Median Sentence (months)	24	2	72	41	12	158	72	60	0
IMPRISONMENT									
Total Receiving Imprisonment	702	75	260	90	100	14	40	15	108
Prison Only	687	75	256	87	95	14	40	15	105
Up to 12 Months	140	61	8	11	22	0	1	1	36
13 to 60 Months	260	14	98	42	53	1	16	6	30
61 to 120 Months	152	0	83	29	14	3	15	4	4
Over 120 Months	135	0	67	5	6	10	8	4	35
Prison and Alternatives	15	0	4	3	5	0	0	0	3
PROBATION									
Total Receiving Probation	185	2	3	8	45	0	0	4	123
Probation Only	144	0	0	3	32	0	0	2	107
Probation and Alternatives	41	2	3	5	13	0	0	2	16
FINE ONLY	81	0	0	1	4	0	0	0	76

Western District of Virginia

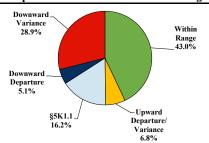
Fiscal Year 2021



Type of Crime

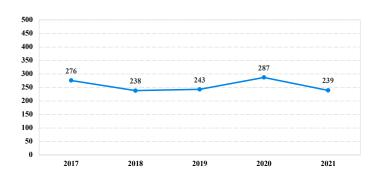


Sentence Imposed Relative to the Guideline Range

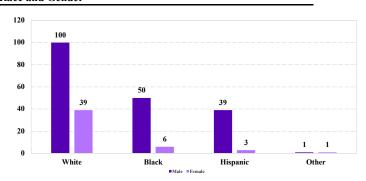


SENTENCING INFORMATION BY TYPE OF CRIME

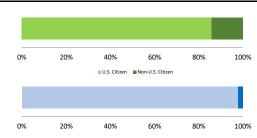
Number of Federal Offenders Over Time



Race and Gender



Citizenship, Guilty Pleas, and Trials



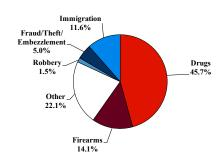
			Drug		Fraud/Theft	Ple	a Iriai	Money	
_	TOTAL	Immigration		Firearms	/Embezzle	Robbery	Child Porn	Laundering	All Other
	239	17	89	26	47	0	6	1	53
Mean Sentence (months)	60	6	96	39	20		67		61
Median Sentence (months)	36	1	90	30	12		69		30
IMPRISONMENT									
Total Receiving Imprisonment	212	16	86	23	34	0	6	1	46
Prison Only	208	16	85	23	32	0	6	1	45
Up to 12 Months	33	13	3	4	6	0	0	0	7
13 to 60 Months	85	3	20	14	23	0	2	0	23
61 to 120 Months	56	0	38	4	3	0	4	1	6
Over 120 Months	34	0	24	1	0	0	0	0	9
Prison and Alternatives	4	0	1	0	2	0	0	0	1
PROBATION									
Total Receiving Probation	26	1	3	3	13	0	0	0	6
Probation Only	12	0	2	3	5	0	0	0	2
Probation and Alternatives	14	1	1	0	8	0	0	0	4
FINE ONLY	1	0	0	0	0	0	0	0	1

Eastern District of Washington

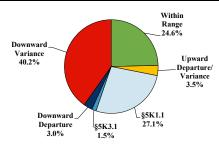
Fiscal Year 2021



Type of Crime

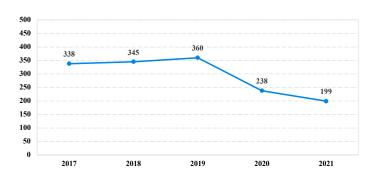


Sentence Imposed Relative to the Guideline Range

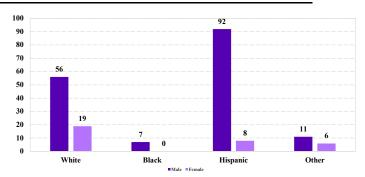


SENTENCING INFORMATION BY TYPE OF CRIME

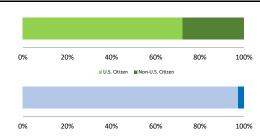
Number of Federal Offenders Over Time



Race and Gender



Citizenship, Guilty Pleas, and Trials



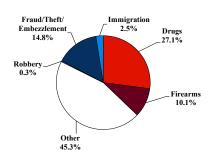
			Drug		Fraud/Theft		· -	Money	
	TOTAL	Immigration	Trafficking	Firearms	/Embezzle	Robbery	Child Porn	Laundering	All Other
	199	23	90	28	10	3	4	1	40
Mean Sentence (months)	56	5	62	35	49	79	49		80
Median Sentence (months)	30	2	56	26	5	84	60		21
IMPRISONMENT									
Total Receiving Imprisonment	188	23	87	27	9	3	4	1	34
Prison Only	176	23	82	24	9	3	2	1	32
Up to 12 Months	53	21	12	7	6	0	0	0	7
13 to 60 Months	65	2	32	13	1	0	2	0	15
61 to 120 Months	37	0	28	3	1	3	0	0	2
Over 120 Months	21	0	10	1	1	0	0	1	8
Prison and Alternatives	12	0	5	3	0	0	2	0	2
PROBATION									
Total Receiving Probation	11	0	3	1	1	0	0	0	6
Probation Only	10	0	3	1	1	0	0	0	5
Probation and Alternatives	1	0	0	0	0	0	0	0	1
FINE ONLY	0	0	0	0	0	0	0	0	0

Western District of Washington

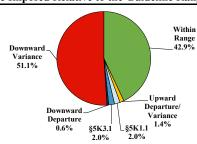
Fiscal Year 2021



Type of Crime

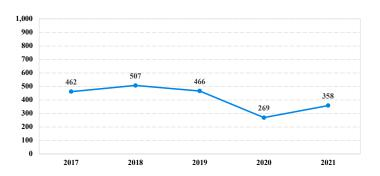


Sentence Imposed Relative to the Guideline Range

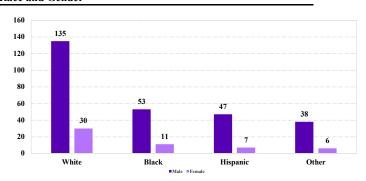


SENTENCING INFORMATION BY TYPE OF CRIME

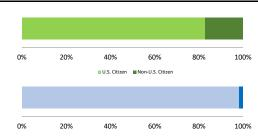
Number of Federal Offenders Over Time



Race and Gender



Citizenship, Guilty Pleas, and Trials



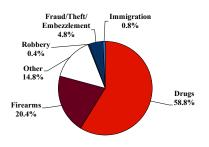
			Drug		Fraud/Theft	■ Ple	a Trial	Money	
_	TOTAL	Immigration	Trafficking	Firearms	/Embezzle	Robbery	Child Porn	Laundering	All Other
	358	9	94	36	53	1	17	7	141
Mean Sentence (months)	28	12	59	30	16		47	17	11
Median Sentence (months)	10	3	60	26	0		30	14	0
IMPRISONMENT									
Total Receiving Imprisonment	225	9	94	34	28	1	15	6	38
Prison Only	222	9	94	32	27	1	15	6	38
Up to 12 Months	46	7	6	6	10	0	0	2	15
13 to 60 Months	110	1	43	23	12	1	11	4	15
61 to 120 Months	59	1	43	3	4	0	4	0	4
Over 120 Months	7	0	2	0	1	0	0	0	4
Prison and Alternatives	3	0	0	2	1	0	0	0	0
PROBATION									
Total Receiving Probation	46	0	0	2	11	0	2	1	30
Probation Only	44	0	0	2	11	0	2	1	28
Probation and Alternatives	2	0	0	0	0	0	0	0	2
FINE ONLY	87	0	0	0	14	0	0	0	73

Northern District of West Virginia

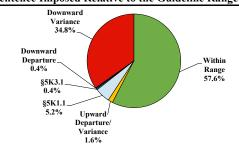
Fiscal Year 2021



Type of Crime

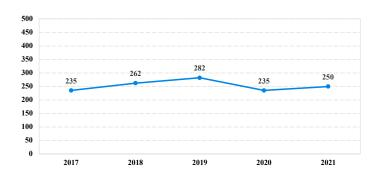


Sentence Imposed Relative to the Guideline Range

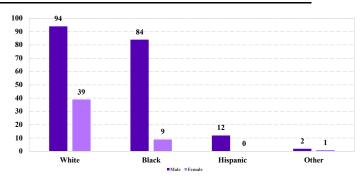


1.6% SENTENCING INFORMATION BY TYPE OF CRIME

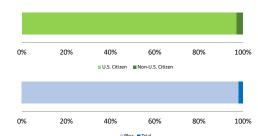
Number of Federal Offenders Over Time



Race and Gender



Citizenship, Guilty Pleas, and Trials



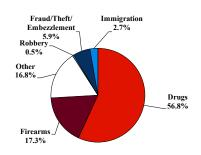
			Drug		Fraud/Theft	■ Ple	a Trial	Money	
_	TOTAL	Immigration	Trafficking	Firearms	/Embezzle	Robbery	Child Porn	Laundering	All Other
	250	2	147	51	12	1	6	0	31
Mean Sentence (months)	55		63	36	18		63		58
Median Sentence (months)	36		46	27	14		53		24
IMPRISONMENT									
Total Receiving Imprisonment	212	2	127	41	9	1	6	0	26
Prison Only	208	2	127	38	9	1	6	0	25
Up to 12 Months	21	2	9	3	2	0	1	0	4
13 to 60 Months	117	0	66	27	7	0	3	0	14
61 to 120 Months	41	0	29	7	0	0	2	0	3
Over 120 Months	29	0	23	1	0	1	0	0	4
Prison and Alternatives	4	0	0	3	0	0	0	0	1
PROBATION									
Total Receiving Probation	38	0	20	10	3	0	0	0	5
Probation Only	32	0	17	9	3	0	0	0	3
Probation and Alternatives	6	0	3	1	0	0	0	0	2
FINE ONLY	0	0	0	0	0	0	0	0	0

Southern District of West Virginia

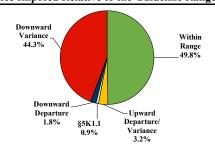
Fiscal Year 2021



Type of Crime

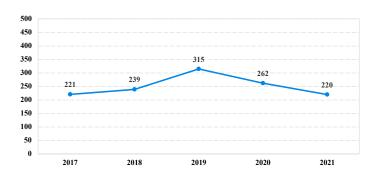


Sentence Imposed Relative to the Guideline Range

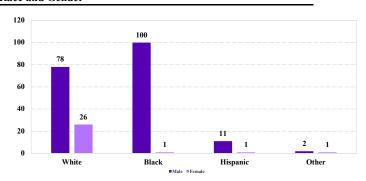


SENTENCING INFORMATION BY TYPE OF CRIME

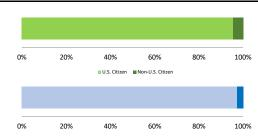
Number of Federal Offenders Over Time



Race and Gender



Citizenship, Guilty Pleas, and Trials



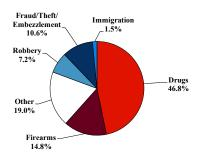
			Drug		Fraud/Theft	■ Ple	a Trial	Money	
_	TOTAL	Immigration	Trafficking	Firearms	/Embezzle	Robbery	Child Porn	Laundering	All Other
	220	6	123	38	13	1	7	1	31
Mean Sentence (months)	65	3	73	52	21		132		59
Median Sentence (months)	46	2	60	37	12		90		12
IMPRISONMENT									
Total Receiving Imprisonment	204	6	115	37	9	1	7	1	28
Prison Only	200	6	113	37	8	1	7	1	27
Up to 12 Months	22	6	3	0	1	0	0	0	12
13 to 60 Months	94	0	53	28	6	0	1	0	6
61 to 120 Months	51	0	37	7	1	0	3	0	3
Over 120 Months	33	0	20	2	0	1	3	1	6
Prison and Alternatives	4	0	2	0	1	0	0	0	1
PROBATION									
Total Receiving Probation	16	0	8	1	4	0	0	0	3
Probation Only	10	0	5	1	1	0	0	0	3
Probation and Alternatives	6	0	3	0	3	0	0	0	0
FINE ONLY	0	0	0	0	0	0	0	0	0

Eastern District of Wisconsin

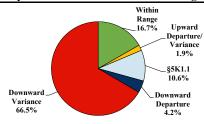
Fiscal Year 2021



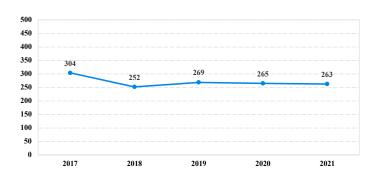
Type of Crime



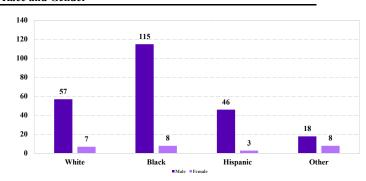
Sentence Imposed Relative to the Guideline Range



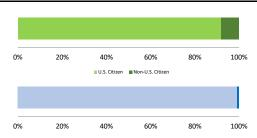
Number of Federal Offenders Over Time



Race and Gender



Citizenship, Guilty Pleas, and Trials



SENTENCING INFORMATION BY TYPE OF CRIME

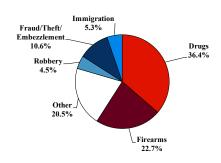
	.,		Drug		Fraud/Theft	■ Ple	a Trial	Money	
	TOTAL	Immigration		Firearms	/Embezzle	Robbery	Child Porn	Laundering	All Other
	263	4	119	39	28	19	12	3	39
Mean Sentence (months)	49	3	53	26	13	93	69	5	69
Median Sentence (months)	24	2	50	12	6	90	60	0	24
IMPRISONMENT									
Total Receiving Imprisonment	228	4	111	29	17	19	12	2	34
Prison Only	218	4	106	27	15	18	12	2	34
Up to 12 Months	55	4	25	8	5	0	0	1	12
13 to 60 Months	83	0	32	16	9	5	10	1	10
61 to 120 Months	57	0	43	1	1	8	1	0	3
Over 120 Months	23	0	6	2	0	5	1	0	9
Prison and Alternatives	10	0	5	2	2	1	0	0	0
PROBATION									
Total Receiving Probation	35	0	8	10	11	0	0	1	5
Probation Only	27	0	4	8	9	0	0	1	5
Probation and Alternatives	8	0	4	2	2	0	0	0	0
FINE ONLY	0	0	0	0	0	0	0	0	0

Western District of Wisconsin

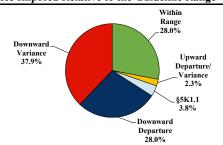
Fiscal Year 2021



Type of Crime

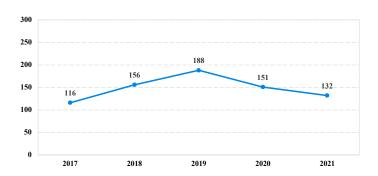


Sentence Imposed Relative to the Guideline Range

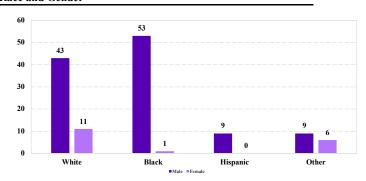


SENTENCING INFORMATION BY TYPE OF CRIME

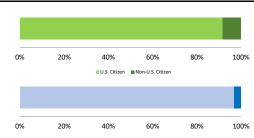
Number of Federal Offenders Over Time



Race and Gender



Citizenship, Guilty Pleas, and Trials



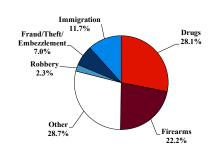
			Drug		Fraud/Theft	■ Ple	a Trial	Money		
_	TOTAL	Immigration	Trafficking	Firearms	/Embezzle	Robbery	Child Porn	Laundering	All Other	
	132	7	48	30	14	6	6	1	20	
Mean Sentence (months)	66	8	82	51	17	82	144		82	
Median Sentence (months)	60	6	80	48	8	92	132		45	
IMPRISONMENT										
Total Receiving Imprisonment	124	7	48	28	10	6	6	1	18	
Prison Only	124	7	48	28	10	6	6	1	18	
Up to 12 Months	17	6	1	2	4	1	0	1	2	
13 to 60 Months	47	1	14	17	6	1	1	0	7	
61 to 120 Months	44	0	26	8	0	3	2	0	5	
Over 120 Months	16	0	7	1	0	1	3	0	4	
Prison and Alternatives	0	0	0	0	0	0	0	0	0	
PROBATION										
Total Receiving Probation	6	0	0	2	3	0	0	0	1	
Probation Only	6	0	0	2	3	0	0	0	1	
Probation and Alternatives	0	0	0	0	0	0	0	0	0	
FINE ONLY	2	0	0	0	1	0	0	0	1	

District of Wyoming

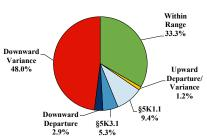
Fiscal Year 2021



Type of Crime

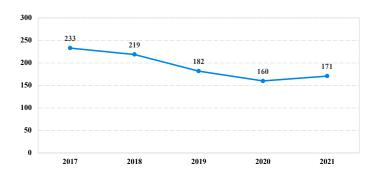


Sentence Imposed Relative to the Guideline Range

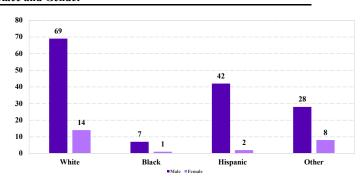


SENTENCING INFORMATION BY TYPE OF CRIME

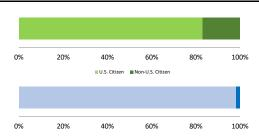
Number of Federal Offenders Over Time



Race and Gender



Citizenship, Guilty Pleas, and Trials



			Drug		Fraud/Theft	■Plea ■ Iriai		Money	
_	TOTAL	Immigration		Firearms	/Embezzle	Robbery	Child Porn	Laundering	All Other
	171	20	48	38	12	4	5	2	42
Mean Sentence (months)	76	5	102	42	15	101	120		123
Median Sentence (months)	38	3	95	36	13	96	120		38
IMPRISONMENT									
Total Receiving Imprisonment	168	20	48	37	11	4	5	2	41
Prison Only	165	20	46	37	10	4	5	2	41
Up to 12 Months	25	18	2	0	4	0	0	0	1
13 to 60 Months	74	2	11	29	6	1	0	2	23
61 to 120 Months	31	0	16	8	0	2	4	0	1
Over 120 Months	35	0	17	0	0	1	1	0	16
Prison and Alternatives	3	0	2	0	1	0	0	0	0
PROBATION									
Total Receiving Probation	3	0	0	1	1	0	0	0	1
Probation Only	3	0	0	1	1	0	0	0	1
Probation and Alternatives	0	0	0	0	0	0	0	0	0
FINE ONLY	0	0	0	0	0	0	0	0	0