# Introduction to the Sourcebook

This is the twenty-second edition of the United States Sentencing Commission's *Sourcebook of Federal Sentencing Statistics*. This *Sourcebook* contains descriptive statistics on the application of the federal sentencing guidelines and provides selected district, circuit, and national sentencing data. **The volume covers fiscal year 2017 (October 1, 2016, through September 30, 2017, hereinafter "2017").** This *Sourcebook*, together with the *2017 Annual Report*, constitutes the annual report referenced in 28 U.S.C. § 997, as well as the analysis, recommendations, and accounting to Congress referenced in 28 U.S.C. § 994(w)(3).

The Commission has continued its statutory mission to collect data on federal sentencing decisions. The Commission received documentation on 66,873 federal felony and Class A misdemeanor cases in fiscal year 2017.<sup>1</sup> The Commission coded and edited information from the sentencing documents in these cases into its comprehensive, computerized data collection system.

## **Background**

The Commission collects and analyzes data on federal sentences to support its various activities. As authorized by Congress, the Commission's numerous research responsibilities include (1) the establishment of a research and development program to serve as a clearinghouse and information center for the collection, preparation, and dissemination of information on federal sentencing practices; (2) the publication of data concerning the sentencing process; (3) the systematic collection and dissemination of information concerning sentences actually imposed and the relationship of such sentences to the factors set forth in section 3553(a) of title 18, United States Code; and (4) the systematic collection and dissemination of information regarding the effectiveness of sentences imposed.<sup>2</sup>

The Commission maintains a comprehensive, computerized data collection system which forms the basis for its clearinghouse of federal sentencing information and which contributes to the agency's research mission.

Pursuant to 28 U.S.C. § 994(w), the chief judge of each district is required to ensure that within 30 days of entry of judgment in a criminal case, the sentencing court submits a report of sentence to the Commission that includes (1) the judgment and commitment order; (2) the written statement of reasons; (3) any plea agreement; (4) the indictment or other charging document; (5) the presentence report; and (6) any other information the Commission requests.

Data from these documents are extracted and coded for input into various databases. It should be noted that data collection is a dynamic rather than a static process. When research questions arise, the Commission either analyzes existing data or adds information to its data collection system.

In 2012, the Commission began making its datasets available through the Commission's website.<sup>3</sup> The Commission's computerized datasets, without individual identifiers, are also available through the Inter-University Consortium for Political and Social Research at the University of Michigan (ICPSR)<sup>4</sup>.

<sup>2</sup> 28 U.S.C. §§ 995(a)(12) and (14) – (16).

<sup>&</sup>lt;sup>1</sup> 28 U.S.C. § 994(w); USSG §1B1.9.

<sup>&</sup>lt;sup>3</sup> The Commission's datasets can be found at https://www.ussc.gov/research/datafiles/commission-datafiles.

<sup>&</sup>lt;sup>4</sup> The Consortium's website address is https://www.icpsr.umich.edu/icpsrweb/index.jsp.

### **Datasets**

For each case in its Offender Dataset, the Commission routinely collects case identifiers, sentencing data, demographic variables, statutory information, the complete range of court guideline decisions, and departure and variance information. Throughout 2017, the Commission continued to add data elements to its extensive computerized datafile on defendants sentenced under the guidelines. In addition to its standard data collection, the Commission often codes additional variables to study various distinct issues (*e.g.*, drug offenses, criminal history).

The Commission's 2017 USSC Offender Dataset contains documentation on 66,873 felony and Class A misdemeanor cases in which the offender was sentenced between October 1, 2016, and September 30, 2017. A "case" is defined as one sentencing event for an individual defendant.

The Organizational Dataset contains documentation on organizations sentenced pursuant to Chapter Eight of the *Guidelines Manual* in 2017. The Commission collects available data on organizational structure, size, and economic viability; offense of conviction; mode of adjudication; sanctions imposed (including probation and court-ordered compliance programs); and application of the sentencing guidelines. The Commission received information on 131 organizations sentenced pursuant to Chapter Eight of the *Guidelines Manual*.

While the 2017 reporting year includes cases sentenced between October 1, 2016, and September 30, 2017, it is important to note that the individual offender and organizational data collected and analyzed in the 2017 *Annual Report* and 2017 *Sourcebook of Federal Sentencing Statistics* reflect cases for that fiscal year reported to the Commission (*i.e.*, guidelines cases for which the courts forwarded appropriate documentation to the Commission) by February 14, 2018.

The Appeals Dataset tracks appellate review of sentencing decisions. Information captured in this module includes district, circuit, date of opinion, sentencing issues, and the appellate court's disposition. The Commission also tracks final opinions and orders, both published and unpublished, in federal criminal appeals. In 2017, the Commission gathered information on 7,808 cases decided by the courts of appeal. Cases involving co-appellants are treated as separate appeals for statistical purposes.

The Commission implemented a data collection system to track resentencings and other modifications of sentence in 2008. The information collected includes judicial district, reason for resentencing, new sentence, and guideline application information, if available. Information is collected on eight types of resentencings and other modifications of sentence. In 2017, the Commission received documentation on 5,243 resentencings and other modifications of sentence.

The information in this *Sourcebook of Federal Sentencing Statistics* can also be found using an online resource, the "Interactive Sourcebook of Federal Sentencing Statistics," available at <a href="https://isb.ussc.gov/Login">https://isb.ussc.gov/Login</a>. All of the tables and figures in this Sourcebook are available in the online version. Additionally, many other tables and figures providing further analysis of federal sentencing statistics can be found there. These additional tables and figures are not included in the printed *Sourcebook*. The data in the Interactive Sourcebook can be tailored to any district or group of districts, or to a circuit or group of circuits. Users can also change the fiscal year of the data presented, or group multiple years of data into one analysis. All analyses using the online tool can be saved into a .pdf format for later use or printing.

Circuit a	nd I	District	Statistics

Table 1  $\begin{tabular}{ll} \textbf{DOCUMENT SUBMISSION BY EACH CIRCUIT AND DISTRICT}^1 \\ \hline \textbf{Fiscal Year 2017} \end{tabular}$ 

CIRCUIT			Total Documents	J & C	Statement of Reasons	Plea Ag	reement <sup>2</sup>	Indictment/ Information	Preser Rep	
District of Cases   N	CIRCUIT	Number				Received				
TOTAL										
D.C. CIRCUIT   232   1,130   232   230   207   25   230   231   1										
District of Columbia   232   1,130   232   230   207   25   230   231   231   235	101112	00,072	011,721	00,072	00,212	10,017	10,150	00,027	00,00	2,207
District of Columbia   232   1,130   232   230   207   25   230   231   231   235	D.C. CIRCUIT	232	1,130	232	230	207	25	230	231	1
FIRST CIRCUIT 1,993 9,299 1,993 1,993 1,403 590 1,993 1,917 76  Maine 197 889 197 197 105 92 197 193 4  Massachusetts 505 2,267 505 505 286 219 505 466 39  New Hampshire 212 1,042 212 212 194 18 212 212 0  Puerto Rico 980 4,634 980 980 747 233 980 947 33  Rhode Island 99 467 99 99 71 28 99 99  SECOND CIRCUIT 3,525 16,830 3,525 3,511 2,838 681 3,524 3,432 93  Connecticut 345 1,710 345 342 334 9 345 344 11  New York  Eastern 739 3,583 739 739 632 105 738 735 286 59  Southern 1,463 6,913 1,463 1,463 1,074 387 1,463 1,450 13  Western 455 2,247 455 455 434 21 455 448 70  Vermont 1778 873 1778 1778 178 179 9  THIRD CIRCUIT 2,189 10,509 2,189 2,162 1,818 371 2,189 2,151 38  Delaware 84 415 84 84 79 5 84 84 0  New Jersey 594 2,895 594 577 541 53 594 589 5  Funnsylvania  Eastern 676 3,186 676 669 488 178 676 667 9  Middle 406 1,950 406 406 337 69 406 395 11  Western 355 1,703 335 335 335 395 395 394 570 7 7 7 7 7 7 7 7 7 7 7 7 7 7 7 7 7 7	District of Columbia	232		232	230	207	25	230	231	
Maine         197         889         197         197         105         92         197         193         4           Massachusetts         505         2,267         505         505         286         219         505         466         39           New Hampshire         212         1,042         212         212         194         18         212         212         20           Puerto Rico         980         4,634         980         980         747         233         980         947         33           Rhode Island         99         467         99         99         71         28         99         99         99         70         28         99         99         99         90										
Massachusetts         505         2,267         505         505         2.86         219         505         466         39           New Hampshire         212         1,042         212         212         194         18         212         212         0           New Hampshire         212         1,042         212         212         194         18         212         212         0           Puerto Rico         980         4,634         980         980         747         233         980         947         30           Recond Ladia         99         467         99         99         71         28         99         99         0           SECOND CIRCUIT         3,525         16,830         3,525         3,511         2,838         681         3,524         3,432         93           SECOND CIRCUIT         3,525         16,830         3,525         3,511         2,838         681         3,524         3,432         93           SECOND CIRCUIT         3,525         16,830         3,525         3,511         2,838         681         3,524         343         1           Bastern         7,49         3,525         3,131	FIRST CIRCUIT	1,993	9,299	1,993	1,993	1,403	590	1,993	1,917	76
New Hampshire         212         1,042         212         212         194         18         212         212         0           Puento Rico         980         4,634         980         980         747         233         980         947         33           Rhode Island         99         467         99         99         71         28         99         99         90         0           SECOND CIRCUIT         3,525         16,830         3,525         3,511         2,838         681         3,524         3,432         93           Connecticut         345         1,710         345         342         334         9         345         344         1           New York         Eastern         739         3,583         739         739         632         105         738         735         4           Northern         345         1,504         345         344         194         151         345         286         59           Southern         1,463         6,913         1,463         1,463         1,470         8         178         1,40         13           Western         178         873         178 <td>Maine</td> <td>197</td> <td>889</td> <td>197</td> <td>197</td> <td>105</td> <td>92</td> <td>197</td> <td>193</td> <td>4</td>	Maine	197	889	197	197	105	92	197	193	4
Puerto Rico         980         4,634         980         980         747         233         980         947         33           Rhode Island         99         467         99         99         71         28         99         99         9           SECOND CIRCUIT         3,525         16,830         3,525         3,511         2,838         681         3,524         3,432         93           Kow York         2         3         739         3,583         739         739         632         105         738         735         4           Northern         345         1,504         345         334         194         151         345         286         59           Southern         1,463         6,913         1,463         1,463         1,403         1,403         1,404         151         345         486         79           Vermont         178         873         178         178         170         8         178         1,463         1,450         18         7           Vermont         178         873         178         178         170         8         178         1,450         13 <th< td=""><td>Massachusetts</td><td>505</td><td>2,267</td><td>505</td><td>505</td><td>286</td><td>219</td><td>505</td><td>466</td><td>39</td></th<>	Massachusetts	505	2,267	505	505	286	219	505	466	39
Rhode Island         99         467         99         99         71         28         99         99         0           SECOND CIRCUIT         3,525         16,830         3,525         3,511         2,838         681         3,524         3,432         93           Connecticut         345         1,710         345         342         334         9         345         344         1           New York         Eastern         739         3,583         739         739         632         105         738         735         4           Northern         345         1,504         345         334         194         151         345         286         59           Southern         1,463         6,913         1,463         1,463         1,074         387         1,463         1,450         13           Western         455         2,2447         455         455         434         21         455         448         7           Vermont         178         873         178         178         170         8         178         169         9           THIRD CIRCUIT         2,189         10,509         2,189         2	New Hampshire	212	1,042	212	212	194	18	212	212	0
SECOND CIRCUIT         3,525         16,830         3,525         3,511         2,838         681         3,524         3,432         9           Connecticut         345         1,710         345         342         334         9         345         344         1           New York         Eastern         739         3,583         739         739         105         738         735         4           Northern         345         1,504         345         334         194         151         345         286         59           Southern         1,463         6,913         1,463         1,463         1,074         387         1,463         1,450         13           Western         455         2,247         455         455         434         21         455         448         7           Vermont         178         873         178         178         170         8         178         169         9           THIRD CIRCUIT         2,189         10,509         2,189         2,162         1,818         371         2,189         2,151         38           Delaware         84         415         84         84	Puerto Rico	980	4,634	980	980	747	233	980	947	33
Connecticut	Rhode Island	99	467	99	99	71	28	99	99	0
Connecticut										
New York										
Eastern   739   3,583   739   739   632   105   738   735   4     Northern   345   1,504   345   334   194   151   345   286   59     Southern   1,463   6,913   1,463   1,463   1,074   387   1,463   1,450   13     Western   455   2,247   455   455   434   21   455   448   7     Vermont   178   873   178   178   170   8   178   169   9      THIRD CIRCUIT   2,189   10,509   2,189   2,162   1,818   371   2,189   2,151   38     Delaware   84   415   84   84   79   5   84   84   40     New Jersey   594   2,895   594   577   541   53   594   589   5     Pennsylvania   Eastern   676   3,186   676   669   498   178   676   667   9     Middle   406   1,950   406   406   337   69   406   395   11     Western   355   1,703   355   355   296   59   355   342   13     Virgin Islands   74   360   74   71   67   7   74   74   0    FOURTH CIRCUIT   4,966   22,736   4,966   4,847   3,603   1,361   4,966   4,354   612     Maryland   728   3,464   728   700   635   92   728   673   55     Morth Carolina   Eastern   654   2,832   654   571   406   248   654   547   107     Middle   407   2,017   407   407   391   16   407   405   2     Western   555   2,655   555   554   437   118   555   554   1     South Carolina   709   3,270   709   708   438   271   709   706   3     Virginia   Eastern   1,181   4,946   1,181   1,176   651   530   1,181   757   424     West Virginia		345	1,710	345	342	334	9	345	344	1
Northern         345         1,504         345         334         194         151         345         286         59           Southern         1,463         6,913         1,463         1,463         1,074         387         1,463         1,450         13           Western         455         2,247         455         455         434         21         455         448         7           Vermont         178         873         178         178         170         8         178         169         9           THIRD CIRCUIT         2,189         10,509         2,189         2,162         1,818         371         2,189         2,151         38           Delaware         84         415         84         84         79         5         84         84         0           New Jersey         594         2,895         594         577         541         53         594         589         5           Pennsylvania         2         285         676         669         498         178         676         667         9           Middle         406         1,950         406         406         337										
Southern         1,463         6,913         1,463         1,463         1,074         387         1,463         1,450         13           Western         455         2,247         455         455         455         434         21         455         448         7           Vermont         178         873         178         178         170         8         178         169         9           THIRD CIRCUIT         2,189         10,509         2,189         2,162         1,818         371         2,189         2,151         38           Delaware         84         415         84         84         79         5         84         84         0           New Jersey         594         2,895         594         577         541         53         594         589         5           Pennsylvania         Eastern         676         3,186         676         669         498         178         676         667         9           Middle         406         1,950         406         406         337         69         406         395         11           Westerm         355         1,703										
Western Vermont         455   2,247   455   455   455   434   21   455   448   79   99           455   456   456   456   99             THIRD CIRCUIT         2,189   10,509   2,189   2,162   1,818   371   2,189   2,151   38           38   48   40   40   40   40   40   40   4										
Vermont         178         873         178         178         170         8         178         169         9           THIRD CIRCUIT         2,189         10,509         2,189         2,162         1,818         371         2,189         2,151         38           Delaware         84         415         84         84         79         5         84         84         0           New Jersey         594         2,895         594         577         541         53         594         589         589           Pennsylvania         Eastern         676         3,186         676         669         498         178         676         667         9           Middle         406         1,950         406         406         337         69         406         395         11           Western         355         1,703         355         355         296         59         355         342         13           Virgin Islands         74         360         74         71         67         7         74         74         0           FOURTH CIRCUIT         4,966         22,736         4,966         4,847 <td></td>										
THIRD CIRCUIT         2,189         10,509         2,189         2,162         1,818         371         2,189         2,151         38           Delaware         84         415         84         84         79         5         84         84         0           New Jersey         594         2,895         594         577         541         53         594         589         5           Pennsylvania         Eastern         676         3,186         676         669         498         178         676         667         9           Middle         406         1,950         406         406         337         69         406         395         11           Western         355         1,703         355         355         296         59         355         342         13           Virgin Islands         74         360         74         71         67         7         74         74         0           FOURTH CIRCUIT         4,966         22,736         4,966         4,847         3,603         1,361         4,966         4,354         612           Maryland         728         3,464         728         700 </td <td></td>										
Delaware         84         415         84         84         79         5         84         84         0           New Jersey         594         2,895         594         577         541         53         594         589         5           Pennsylvania         Eastern         676         3,186         676         669         498         178         676         667         9           Middle         406         1,950         406         406         337         69         406         395         11           Western         355         1,703         355         355         296         59         355         342         13           Virgin Islands         74         360         74         71         67         7         74         74         0           FOURTH CIRCUIT         4,966         22,736         4,966         4,847         3,603         1,361         4,966         4,354         612           Maryland         728         3,464         728         700         635         92         728         673         55           North Carolina         Eastern         654         2	Vermont	178	873	178	178	170	8	178	169	9
Delaware   84	THIRD CIRCUIT	2,189	10,509	2,189	2,162	1,818	371	2,189	2,151	38
Pennsylvania   Eastern   676   3,186   676   669   498   178   676   667   9   Middle   406   1,950   406   406   337   69   406   395   11   Western   355   1,703   355   355   296   59   355   342   13   Nirgin Islands   74   360   74   71   67   7   74   74   74   0   O   O   O   O   O   O   O   O   O	Delaware	84	415	84	84	79	5	84	84	0
Eastern         676         3,186         676         669         498         178         676         667         9           Middle         406         1,950         406         406         337         69         406         395         11           Western         355         1,703         355         355         296         59         355         342         13           Virgin Islands         74         360         74         71         67         7         74         74         0           FOURTH CIRCUIT         4,966         22,736         4,966         4,847         3,603         1,361         4,966         4,354         612           Maryland         728         3,464         728         700         635         92         728         673         55           North Carolina         Eastern         654         2,832         654         571         406         248         654         547         107           Middle         407         2,017         407         407         391         16         407         405         2           Western         555         2,655         555	New Jersey	594	2,895	594	577	541	53	594	589	5
Middle         406         1,950         406         406         337         69         406         395         11           Western         355         1,703         355         355         296         59         355         342         13           Virgin Islands         74         360         74         71         67         7         74         74         0           FOURTH CIRCUIT         4,966         22,736         4,966         4,847         3,603         1,361         4,966         4,354         612           Maryland         728         3,464         728         700         635         92         728         673         55           North Carolina         8         8         700         635         92         728         673         55           North Carolina         8         2,832         654         571         406         248         654         547         107           Middle         407         2,017         407         407         391         16         407         405         2           Western         555         2,655         555         554         437         118	Pennsylvania									
Western         355         1,703         355         355         296         59         355         342         13           Virgin Islands         74         360         74         71         67         7         74         74         0           FOURTH CIRCUIT         4,966         22,736         4,966         4,847         3,603         1,361         4,966         4,354         612           Maryland         728         3,464         728         700         635         92         728         673         55           North Carolina         Eastern         654         2,832         654         571         406         248         654         547         107           Middle         407         2,017         407         407         391         16         407         405         2           Western         555         2,655         555         554         437         118         555         554         1           South Carolina         709         3,270         709         708         438         271         709         706         3           Virginia         Eastern         1,181	Eastern	676	3,186	676	669	498	178	676	667	9
Virgin Islands         74         360         74         71         67         7         74         74         0           FOURTH CIRCUIT         4,966         22,736         4,966         4,847         3,603         1,361         4,966         4,354         612           Maryland         728         3,464         728         700         635         92         728         673         55           North Carolina         Eastern         654         2,832         654         571         406         248         654         547         107           Middle         407         2,017         407         407         391         16         407         405         2           Western         555         2,655         555         554         437         118         555         554         1           South Carolina         709         3,270         709         708         438         271         709         706         3           Virginia         Eastern         1,181         4,946         1,181         1,176         651         530         1,181         757         424           West Virginia         4	Middle	406	1,950	406	406	337	69	406	395	11
FOURTH CIRCUIT 4,966 22,736 4,966 4,847 3,603 1,361 4,966 4,354 612  Maryland 728 3,464 728 700 635 92 728 673 55  North Carolina  Eastern 654 2,832 654 571 406 248 654 547 107  Middle 407 2,017 407 407 391 16 407 407 405 2  Western 555 2,655 555 554 437 118 555 554 1  South Carolina 709 3,270 709 708 438 271 709 706 3  Virginia  Eastern 1,181 4,946 1,181 1,176 651 530 1,181 757 424  Western 276 1,347 276 275 248 28 276 272 4  West Virginia	Western	355	1,703	355	355	296	59	355	342	13
Maryland         728         3,464         728         700         635         92         728         673         55           North Carolina         Eastern         654         2,832         654         571         406         248         654         547         107           Middle         407         2,017         407         407         391         16         407         405         2           Western         555         2,655         555         554         437         118         555         554         1           South Carolina         709         3,270         709         708         438         271         709         706         3           Virginia         Eastern         1,181         4,946         1,181         1,176         651         530         1,181         757         424           West Virginia         276         1,347         276         275         248         28         276         272         4	Virgin Islands	74	360	74	71	67	7	74	74	0
Maryland         728         3,464         728         700         635         92         728         673         55           North Carolina         Eastern         654         2,832         654         571         406         248         654         547         107           Middle         407         2,017         407         407         391         16         407         405         2           Western         555         2,655         555         554         437         118         555         554         1           South Carolina         709         3,270         709         708         438         271         709         706         3           Virginia         Eastern         1,181         4,946         1,181         1,176         651         530         1,181         757         424           West Virginia         276         1,347         276         275         248         28         276         272         4	FOURTH CIRCUIT	4.966	22.736	4.966	4.847	3,603	1.361	4.966	4.354	612
North Carolina           Eastern         654         2,832         654         571         406         248         654         547         107           Middle         407         2,017         407         407         391         16         407         405         2           Western         555         2,655         555         554         437         118         555         554         1           South Carolina         709         3,270         709         708         438         271         709         706         3           Virginia         Eastern         1,181         4,946         1,181         1,176         651         530         1,181         757         424           Western         276         1,347         276         275         248         28         276         272         4           West Virginia							,			
Eastern         654         2,832         654         571         406         248         654         547         107           Middle         407         2,017         407         407         391         16         407         405         2           Western         555         2,655         555         554         437         118         555         554         1           South Carolina         709         3,270         709         708         438         271         709         706         3           Virginia         Eastern         1,181         4,946         1,181         1,176         651         530         1,181         757         424           Western         276         1,347         276         275         248         28         276         272         4           West Virginia	•	0	2,.0.	, 20	, 00	022	/-	, 20	0,0	
Middle         407         2,017         407         407         391         16         407         405         2           Western         555         2,655         555         554         437         118         555         554         1           South Carolina         709         3,270         709         708         438         271         709         706         3           Virginia         Eastern         1,181         4,946         1,181         1,176         651         530         1,181         757         424           Western         276         1,347         276         275         248         28         276         272         4           West Virginia		654	2.832	654	571	406	248	654	547	107
Western         555         2,655         555         554         437         118         555         554         1           South Carolina         709         3,270         709         708         438         271         709         706         3           Virginia         Eastern         1,181         4,946         1,181         1,176         651         530         1,181         757         424           Western         276         1,347         276         275         248         28         276         272         4           West Virginia										
South Carolina         709         3,270         709         708         438         271         709         706         3           Virginia         Eastern         1,181         4,946         1,181         1,176         651         530         1,181         757         424           Western         276         1,347         276         275         248         28         276         272         4           West Virginia										
Virginia         Eastern         1,181         4,946         1,181         1,176         651         530         1,181         757         424           Western         276         1,347         276         275         248         28         276         272         4           West Virginia         West Virginia			,							
Eastern         1,181         4,946         1,181         1,176         651         530         1,181         757         424           Western         276         1,347         276         275         248         28         276         272         4           West Virginia         Virginia         4,946         1,181         1,176         651         530         1,181         757         424		, 0,	2,270	, 0,	700	.50	2,1		, 00	
Western         276         1,347         276         275         248         28         276         272         4           West Virginia         4	•	1.181	4.946	1.181	1.176	651	530	1.181	757	424
West Virginia										
· ·		2.0	2,0	2.0	2.0	210	20	2.0		
	•	235	1,152	235	235	215	20	235	232	3
Southern <b>221</b> 1,053 221 221 182 38 221 208 13										

Table 1 (cont.)

		Total	<b>.</b>	Statement	Plea Ag	reement <sup>2</sup>	Indictment/	Presei	
CIRCUIT	Name hou	Documents	J&C	of Reasons Received	Received	No Written Plea/Trial	Information Received	Rep	Waived
District	Number of Cases	Received N	Received	N	N	N	N	Received	N
FIFTH CIRCUIT									344
	16,712	74,626	16,712	16,599	8,242	8,468	16,706	16,367	344
Louisiana	255	1.650	257	240	251	105	257	244	12
Eastern	357	1,658	357	349	251	105	357	344	13
Middle	171	792	171	171	108	63	171	171	0
Western	273	1,297	273	256	241	32	273	254	19
Mississippi									
Northern	158	784	158	157	156	2	158	155	3
Southern	281	1,377	281	280	257	24	281	278	3
Texas									
Eastern	795	3,922	795	795	746	49	795	791	3
Northern	1,430	6,650	1,430	1,430	938	491	1,430	1,422	8
Southern	6,635	29,475	6,635	6,631	3,101	3,534	6,634	6,474	161
Western	6,612	28,671	6,612	6,530	2,444	4,168	6,607	6,478	134
SIXTH CIRCUIT	4,249	20,165	4,249	4,208	3,362	852	4,244	4,102	147
Kentucky	7,27)	20,103	4,24)	4,200	3,302	032	7,277	4,102	147
Eastern	360	1,741	360	360	301	59	360	360	0
Western									
	277	1,297	277	277	244	33	277	222	55
Michigan	0.4		0.44	0.44	400		0.50	0.50	
Eastern	864	4,126	864	864	689	175	859	850	14
Western	369	1,705	369	369	240	129	369	358	11
Ohio									
Northern	546	2,548	546	545	377	169	546	534	12
Southern	540	2,663	540	534	514	26	540	535	5
Tennessee									
Eastern	639	3,073	639	639	519	120	639	637	2
Middle	269	1,172	269	236	170	64	269	228	41
Western	385	1,840	385	384	308	77	385	378	7
SEVENTH CIRCUIT	2,288	11,038	2,288	2,282	1,911	376	2,288	2,269	19
Illinois									
Central	249	1,148	249	247	158	91	249	245	4
Northern	640	3,107	640	640	551	88	640	636	4
Southern	266	1,212	266	266	150	116	266	264	2
Indiana		,							
Northern	290	1,418	290	289	260	30	290	289	1
Southern	423	2,079	423	423	388	35	423	422	1
Wisconsin	423	2,077	723	423	300	33	423	722	1
Eastern	304	1,506	304	303	296	8	304	299	5
Western	116	568	116	114	108	8	116	114	2
EIGHTH CIRCUIT	4,709	22,642	4,709	4,694	3,842	866	4,708	4,689	19
Arkansas									
Eastern	432	2,067	432	425	352	80	432	426	6
Western	237	1,169	237	237	222	15	237	236	1
Iowa		1,100	20,	20,		10	20.	250	-
Northern	376	1,725	376	376	223	153	376	374	2
Southern	404	1,860	404	404	245	159	404	403	1
Minnesota	413	2,031	413	413	380	33	413	412	1
Missouri	413	2,031	413	413	360	33	413	412	1
	<i>(</i> 70	2 220	670	670	650	20	670	670	0
Eastern	670	3,330	670	670	650	20	670	670	0
Western	804	3,814	804	798	604	200	804	804	0
Nebraska	551	2,609	551	550	406	145	551	551	0
North Dakota	326	1,575	326	325	275	50	325	324	1
South Dakota	496	2,462	496	496	485	11	496	489	7

Table 1 (cont.)

		Total		Statement	Plea Ag	reement <sup>2</sup>	<b>Indictment/</b>	Preser	itence
		<b>Documents</b>	J & C	of Reasons		No Written	Information	Rep	ort
CIRCUIT	Number	Received	Received	Received	Received	Plea/Trial	Received	Received	Waived
District	of Cases	N	N	N	N	N	N	N	N
NINTH CIRCUIT	13,122	62,770	13,122	13,052	12,108	1,013	13,121	11,367	1,755
Alaska	179	872	179	178	162	17	179	174	5
Arizona	5,447	25,872	5,447	5,387	5,202	245	5,447	4,389	1,058
California									
Central	1,017	4,831	1,017	1,013	827	190	1,017	957	60
Eastern	521	2,536	521	518	463	58	521	513	8
Northern	517	2,484	517	516	442	75	516	493	24
Southern	2,888	13,890	2,888	2,888	2,793	95	2,888	2,433	455
Guam	55	262	55	55	42	13	55	55	(
Hawaii	128	589	128	128	78	50	128	127	1
Idaho	342	1,652	342	342	284	58	342	342	C
Montana	318	1,517	318	318	247	71	318	316	2
Nevada	485	2,341	485	484	414	71	485	473	12
Northern Mariana Islands		61	13	13	9	4	13	13	C
Oregon	412	1,998	412	412	395	17	412	367	45
Washington		,							
Eastern	338	1,661	338	338	311	27	338	336	2
Western	462	2,204	462	462	439	22	462	379	83
TENTH CIRCUIT	6,346	29,522	6,346	6,327	4,306	2,040	6,346	6,197	149
Colorado	436	2,161	436	435	427	9	436	427	9
Kansas	582	2,796	582	576	512	70	582	544	38
New Mexico	3,794	17,230	3,794	3,782	2,078	1,716	3,794	3,782	12
Oklahoma	3,174	17,230	5,774	3,702	2,070	1,710	5,774	3,762	12
Eastern	107	483	107	107	55	52	107	107	(
Northern	168	811	168	168	141	27	168	166	2
Western	292	1,303	292	292	173	119	292	254	38
Utah	734	3,592	734	734	702	32	734	688	46
Wyoming	233	1,146	233	233	218	15	233	229	4
ELEVENTH CIRCUIT	6,542	30,457	6,542	6,408	4,677	1,853	6,542	6,288	254
Alabama	0,542	50,451	0,542	0,400	4,077	1,000	0,572	0,200	257
Middle	203	960	203	203	155	48	203	196	7
Northern	434	2,058	434	429	365	69	434	396	38
Southern	333	1,629	333	333	299	34	333	331	2
Florida	333	1,027	333	333	2))	34	333	331	_
Middle	1,520	7,088	1,520	1,520	1,010	509	1,520	1,518	2
Northern	277	1,274	277	265	202	75	277	253	24
Southern	2,365	10,900	2,365	2,274	1,610	755	2,365	2,286	79
Georgia	4,303	10,500	2,303	2,214	1,010	133	2,303	2,200	79
Middle	466	2,107	466	450	304	160	466	421	45
Northern	530	2,107	530	521	421	100	530	516	
									14
Southern	414	1,923	414	413	311	94	414	371	43

 $<sup>\</sup>overline{\ }^{1}$  Descriptions of variables used in this table are provided in Appendix A.

<sup>&</sup>lt;sup>2</sup> The figures presented in this table regarding Plea Agreement submission exclude from the analysis 14 cases for which the Commission was unable to determine definitively whether the defendant's guilty plea was entered pursuant to a written plea agreement.

Table 2  $\label{eq:GUIDELINE} \textbf{GUIDELINE OFFENDERS IN EACH CIRCUIT AND DISTRICT}^1$  Fiscal Year 2017

CIRCUIT			CIRCUIT		
District	N	%	District	N	%
TOTAL	66,873	100.0			
			FIFTH CIRCUIT	16,712	25.0
D.C. CIRCUIT	232	0.3	Louisiana		
District of Columbia	232	0.3	Eastern	357	0.5
			Middle	171	0.3
FIRST CIRCUIT	1,993	3.0	Western	273	0.4
Maine	197	0.3	Mississippi		
Massachusetts	505	0.8	Northern	158	0.2
New Hampshire	212	0.3	Southern	281	0.4
Puerto Rico	980	1.5	Texas		
Rhode Island	99	0.1	Eastern	795	1.2
			Northern	1,430	2.1
SECOND CIRCUIT	3,525	5.3	Southern	6,635	9.9
Connecticut	345	0.5	Western	6,612	9.9
New York					
Eastern	739	1.1	SIXTH CIRCUIT	4,249	6.4
Northern	345	0.5	Kentucky		
Southern	1,463	2.2	Eastern	360	0.5
Western	455	0.7	Western	277	0.4
Vermont	178	0.3	Michigan		
			Eastern	864	1.3
THIRD CIRCUIT	2,189	3.3	Western	369	0.6
Delaware	84	0.1	Ohio		
New Jersey	594	0.9	Northern	546	0.8
Pennsylvania			Southern	540	0.8
Eastern	676	1.0	Tennessee		
Middle	406	0.6	Eastern	639	1.0
Western	355	0.5	Middle	269	0.4
Virgin Islands	74	0.1	Western	385	0.6
FOURTH CIRCUIT	4,966	7.4	SEVENTH CIRCUIT	2,288	3.4
Maryland	728	1.1	Illinois		
North Carolina			Central	249	0.4
Eastern	654	1.0	Northern	640	1.0
Middle	407	0.6	Southern	266	0.4
Western	555	0.8	Indiana		
South Carolina	709	1.1	Northern	290	0.4
Virginia			Southern	423	0.6
Eastern	1,181	1.8	Wisconsin		
Western	276	0.4	Eastern	304	0.5
West Virginia			Western	116	0.2
Northern	235	0.4			
Southern	221	0.3			

Table 2 (cont.)

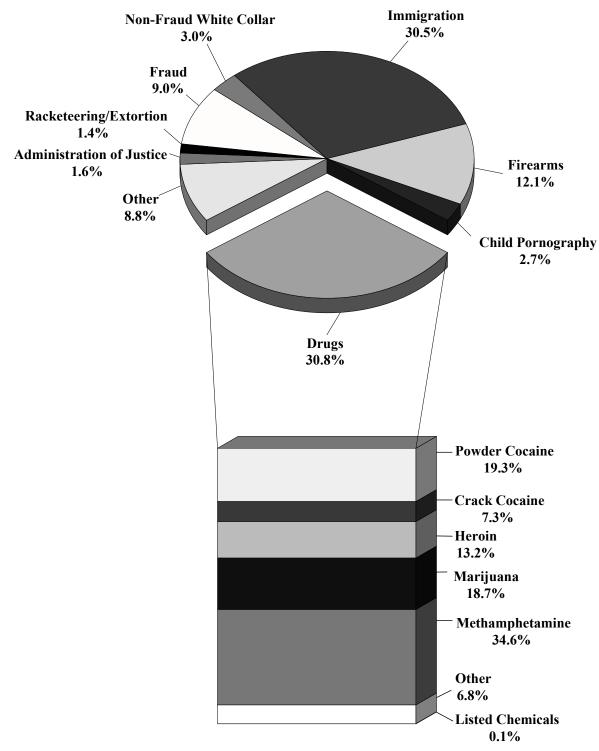
EIGHTH CIRCUIT         4,709         7.0         TENTH CIRCUIT         6,346         9.5           Arkansas         Colorado         436         0.7           Eastern         432         0.6         Kansas         582         0.9           Western         237         0.4         New Mexico         3,794         5.7           Iowa         Oklahoma         Oklahoma         107         0.2           Southern         404         0.6         Northern         168         0.3           Minnesota         413         0.6         Western         292         0.4           Missouri         Utah         734         1.1           Eastern         670         1.0         Wyoming         233         0.3           Western         804         1.2         ELEVENTH CIRCUIT         6,542         9.8	CIRCUIT			CIRCUIT		
Arkansas       Colorado       436       0.7         Eastern       432       0.6       Kansas       582       0.9         Western       237       0.4       New Mexico       3,794       5.7         Iowa       Oklahoma       Oklahoma       107       0.2         Southern       404       0.6       Northern       168       0.3         Minnesota       413       0.6       Western       292       0.4         Missouri       Utah       734       1.1         Eastern       670       1.0       Wyoming       233       0.3         Western       804       1.2         Nebraska       551       0.8       ELEVENTH CIRCUIT       6,542       9.8	District	N	%	District	N	%
Eastern       432       0.6       Kansas       582       0.9         Western       237       0.4       New Mexico       3,794       5.7         Iowa       Oklahoma       Oklahoma         Northern       376       0.6       Eastern       107       0.2         Southern       404       0.6       Northern       168       0.3         Minnesota       413       0.6       Western       292       0.4         Missouri       Utah       734       1.1         Eastern       670       1.0       Wyoming       233       0.3         Western       804       1.2         Nebraska       551       0.8       ELEVENTH CIRCUIT       6,542       9.8	EIGHTH CIRCUIT	4,709	7.0	TENTH CIRCUIT	6,346	9.5
Western       237       0.4       New Mexico       3,794       5.7         Iowa       Oklahoma         Northern       376       0.6       Eastern       107       0.2         Southern       404       0.6       Northern       168       0.3         Minnesota       413       0.6       Western       292       0.4         Missouri       Utah       734       1.1         Eastern       670       1.0       Wyoming       233       0.3         Western       804       1.2         Nebraska       551       0.8       ELEVENTH CIRCUIT       6,542       9.8	Arkansas			Colorado	436	0.7
Iowa         Oklahoma           Northern         376         0.6         Eastern         107         0.2           Southern         404         0.6         Northern         168         0.3           Minnesota         413         0.6         Western         292         0.4           Missouri         Utah         734         1.1           Eastern         670         1.0         Wyoming         233         0.3           Western         804         1.2           Nebraska         551         0.8         ELEVENTH CIRCUIT         6,542         9.8	Eastern	432	0.6	Kansas	582	0.9
Northern         376         0.6         Eastern         107         0.2           Southern         404         0.6         Northern         168         0.3           Minnesota         413         0.6         Western         292         0.4           Missouri         Utah         734         1.1           Eastern         670         1.0         Wyoming         233         0.3           Western         804         1.2         ELEVENTH CIRCUIT         6,542         9.8	Western	237	0.4	New Mexico	3,794	5.7
Southern         404         0.6         Northern         168         0.3           Minnesota         413         0.6         Western         292         0.4           Missouri         Utah         734         1.1           Eastern         670         1.0         Wyoming         233         0.3           Western         804         1.2           Nebraska         551         0.8         ELEVENTH CIRCUIT         6,542         9.8	Iowa			Oklahoma		
Minnesota       413       0.6       Western       292       0.4         Missouri       Utah       734       1.1         Eastern       670       1.0       Wyoming       233       0.3         Western       804       1.2         Nebraska       551       0.8       ELEVENTH CIRCUIT       6,542       9.8	Northern	376	0.6	Eastern	107	0.2
Missouri         Utah         734         1.1           Eastern         670         1.0         Wyoming         233         0.3           Western         804         1.2           Nebraska         551         0.8         ELEVENTH CIRCUIT         6,542         9.8	Southern	404	0.6	Northern	168	0.3
Eastern       670       1.0       Wyoming       233       0.3         Western       804       1.2         Nebraska       551       0.8       ELEVENTH CIRCUIT       6,542       9.8	Minnesota	413	0.6	Western	292	0.4
Western         804         1.2           Nebraska         551         0.8         ELEVENTH CIRCUIT         6,542         9.8	Missouri			Utah	734	1.1
Nebraska 551 0.8 <b>ELEVENTH CIRCUIT 6,542 9.8</b>	Eastern	670	1.0	Wyoming	233	0.3
	Western	804	1.2			
North Dakota 326 0.5 Alabama	Nebraska	551	0.8	ELEVENTH CIRCUIT	6,542	9.8
INOITHI DANOIA 320 U.S AIAUAIHA	North Dakota	326	0.5	Alabama		
South Dakota 496 0.7 Middle 203 0.3	South Dakota	496	0.7	Middle	203	0.3
Northern 434 0.6				Northern	434	0.6
<b>NINTH CIRCUIT</b> 13,122 19.6 Southern 333 0.5	NINTH CIRCUIT	13,122	19.6	Southern	333	0.5
Alaska 179 0.3 Florida	Alaska	179	0.3	Florida		
Arizona 5,447 8.1 Middle 1,520 2.3	Arizona	5,447	8.1	Middle	1,520	2.3
California Northern 277 0.4	California			Northern	277	0.4
Central 1,017 1.5 Southern 2,365 3.5	Central	1,017	1.5	Southern	2,365	3.5
Eastern 521 0.8 Georgia	Eastern	521	0.8	Georgia		
Northern 517 0.8 Middle 466 0.7	Northern	517	0.8	Middle	466	0.7
Southern 2,888 4.3 Northern 530 0.8	Southern	2,888	4.3	Northern	530	0.8
Guam 55 0.1 Southern 414 0.6	Guam	55	0.1	Southern	414	0.6
Hawaii 128 0.2	Hawaii	128	0.2			
Idaho 342 0.5	Idaho	342	0.5			
Montana 318 0.5	Montana	318	0.5			
Nevada 485 0.7	Nevada	485				
Northern Mariana Islands 13 0.0	Northern Mariana Islands	13	0.0			
Oregon 412 0.6	Oregon	412	0.6			
Washington						
Eastern 338 0.5	Eastern					
Western 462 0.7	Western	462	0.7	1		

Descriptions of variables used in this table are provided in Appendix A.

# Primary Offense and Offender Characteristics

Figure A

OFFENDERS IN EACH PRIMARY OFFENSE CATEGORY<sup>1</sup>
Fiscal Year 2017



<sup>&</sup>lt;sup>1</sup> The Drugs category includes the following offense types: trafficking, use of a communication facility, and simple possession. The Non-Fraud White Collar category includes the following offense types: embezzlement, forgery/counterfeiting, bribery, money laundering, and tax. Descriptions of variables used in this figure are provided in Appendix A.

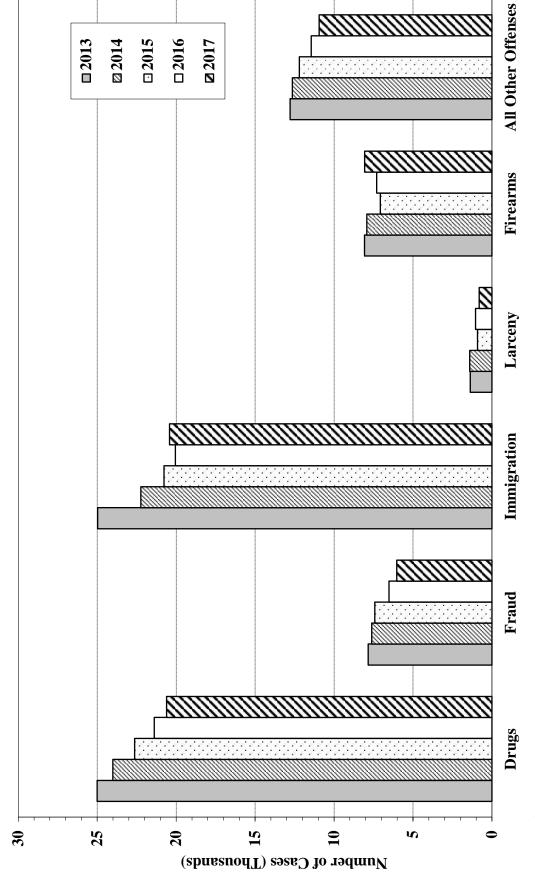
	Fiscal Year 2016		Fiscal Year	2017	Number
PRIMARY OFFENSE	N	%	N	%	Change
TOTAL	67,742	100.0	66,873	100.0	-869
Murder	85	0.1	72	0.1	-13
Manslaughter	57	0.1	62	0.1	5
Kidnapping/Hostage Taking	39	0.1	62	0.1	23
Sexual Abuse	620	0.9	649	1.0	29
Assault	808	1.2	788	1.2	-20
Robbery	702	1.0	650	1.0	-52
Arson	46	0.1	40	0.1	-6
Drugs - Trafficking	19,232	28.4	19,043	28.5	-189
<b>Drugs - Communication Facility</b>	271	0.4	263	0.4	-8
<b>Drugs - Simple Possession</b>	1,884	2.8	1,301	1.9	-583
Firearms	7,305	10.8	8,064	12.1	759
Burglary/B&E	23	0.0	33	0.0	10
Auto Theft	45	0.1	64	0.1	19
Larceny	1,034	1.5	808	1.2	-226
Fraud	6,517	9.6	6,029	9.0	-488
Embezzlement	321	0.5	396	0.6	75
Forgery/Counterfeiting	450	0.7	371	0.6	-79
Bribery	197	0.3	155	0.2	-42
Tax	523	0.8	433	0.6	-90
Money Laundering	724	1.1	679	1.0	-45
Racketeering/Extortion	914	1.3	940	1.4	26
Gambling/Lottery	74	0.1	47	0.1	-27
Civil Rights	43	0.1	56	0.1	13
Immigration	20,051	29.6	20,421	30.5	370
Child Pornography	1,937	2.9	1,810	2.7	-127
<b>Prison Offenses</b>	475	0.7	522	0.8	47
<b>Administration of Justice Offenses</b>	1,041	1.5	1,064	1.6	23
Environmental/Wildlife	156	0.2	109	0.2	-47
<b>National Defense</b>	100	0.1	89	0.1	-11
Antitrust	21	0.0	31	0.0	10
Food & Drug	114	0.2	86	0.1	-28
Other Miscellaneous Offenses	1,933	2.9	1,736	2.6	-197

 $<sup>\</sup>overline{\ \ }^1$  Descriptions of variables used in this table are provided in Appendix A.

SOURCE: U.S. Sentencing Commission, 2016 - 2017 Datafiles, USSCFY16 - USSCFY17.

NUMBER OF GUIDELINE OFFENDERS IN SELECTED OFFENSE TYPES<sup>1</sup> **Fiscal Years 2013 - 2017** 

Figure B



<sup>1</sup> Drug offenses in this bar chart include: drug trafficking, use of a communication facility, and simple possession. Descriptions of variables used in this figure are provided in Appendix A.

SOURCE: U.S. Sentencing Commission, 2013 - 2017 Datafiles, USSCFY13 - USSCFY17.

Table 4

RACE OF OFFENDERS IN EACH PRIMARY OFFENSE CATEGORY<sup>1</sup>

Fiscal Year 2017

		WHIT	E	BLAC	CK C	HISPA	NIC	OTHE	R
PRIMARY OFFENSE	TOTAL	N	%	N	%	N	%	N	%
TOTAL	66,116	14,203	21.5	13,932	21.1	35,198	53.2	2,783	4.2
Murder	72	11	15.3	17	23.6	18	25.0	26	36.1
Manslaughter	62	2	3.2	1	1.6	1	1.6	58	93.5
Kidnapping/Hostage Taking	62	13	21.0	12	19.4	29	46.8	8	12.9
Sexual Abuse	649	213	32.8	209	32.2	93	14.3	134	20.6
Assault	776	153	19.7	110	14.2	125	16.1	388	50.0
Robbery	648	269	41.5	279	43.1	78	12.0	22	3.4
Arson	39	24	61.5	5	12.8	3	7.7	7	17.9
Drugs - Trafficking	19,022	4,255	22.4	4,609	24.2	9,551	50.2	607	3.2
<b>Drugs - Communication Facility</b>	263	65	24.7	114	43.3	82	31.2	2	0.8
<b>Drugs - Simple Possession</b>	1,234	182	14.7	132	10.7	869	70.4	51	4.1
Firearms	8,040	1,927	24.0	4,160	51.7	1,707	21.2	246	3.1
Burglary/B&E	33	6	18.2	6	18.2	4	12.1	17	51.5
Auto Theft	64	21	32.8	19	29.7	21	32.8	3	4.7
Larceny	766	315	41.1	246	32.1	132	17.2	73	9.5
Fraud	6,014	2,443	40.6	1,866	31.0	1,309	21.8	396	6.6
Embezzlement	378	190	50.3	100	26.5	48	12.7	40	10.6
Forgery/Counterfeiting	370	146	39.5	136	36.8	61	16.5	27	7.3
Bribery	155	54	34.8	59	38.1	29	18.7	13	8.4
Tax	430	259	60.2	102	23.7	46	10.7	23	5.3
Money Laundering	678	209	30.8	112	16.5	306	45.1	51	7.5
Racketeering/Extortion	939	150	16.0	457	48.7	304	32.4	28	3.0
Gambling/Lottery	46	33	71.7	4	8.7	5	10.9	4	8.7
Civil Rights	56	40	71.4	10	17.9	3	5.4	3	5.4
Immigration	20,232	371	1.8	285	1.4	19,445	96.1	131	0.6
Child Pornography	1,805	1,431	79.3	87	4.8	229	12.7	58	3.2
<b>Prison Offenses</b>	509	130	25.5	180	35.4	146	28.7	53	10.4
Administration of Justice Offenses	1,055	437	41.4	237	22.5	247	23.4	134	12.7
Environmental/Wildlife	104	77	74.0	4	3.8	5	4.8	18	17.3
National Defense	88	25	28.4	14	15.9	36	40.9	13	14.8
Antitrust	30	13	43.3	7	23.3	6	20.0	4	13.3
Food & Drug	84	58	69.0	3	3.6	15	17.9	8	9.5
Other Miscellaneous Offenses	1,413	681	48.2	350	24.8	245	17.3	137	9.7

Of the 66,873 cases, 757 were excluded due to missing information on offender's race. Descriptions of variables used in this table are provided in Appendix A.

Table 5

GENDER OF OFFENDERS IN EACH PRIMARY OFFENSE CATEGORY<sup>1</sup>
Fiscal Year 2017

		MALE	2	FEMAL	Æ
PRIMARY OFFENSE	TOTAL	N	%	N	%
TOTAL	66,754	57,838	86.6	8,916	13.4
Murder	72	65	90.3	7	9.7
Manslaughter	62	53	85.5	9	14.5
Kidnapping/Hostage Taking	62	56	90.3	6	9.7
Sexual Abuse	649	594	91.5	55	8.5
Assault	788	681	86.4	107	13.6
Robbery	650	574	88.3	76	11.7
Arson	40	35	87.5	5	12.5
Drugs - Trafficking	19,043	15,951	83.8	3,092	16.2
<b>Drugs - Communication Facility</b>	263	202	76.8	61	23.2
<b>Drugs - Simple Possession</b>	1,293	1,106	85.5	187	14.5
Firearms	8,062	7,803	96.8	259	3.2
Burglary/B&E	33	30	90.9	3	9.1
Auto Theft	64	53	82.8	11	17.2
Larceny	804	503	62.6	301	37.4
Fraud	6,027	4,222	70.1	1,805	29.9
Embezzlement	395	190	48.1	205	51.9
Forgery/Counterfeiting	371	282	76.0	89	24.0
Bribery	155	122	78.7	33	21.3
Tax	433	316	73.0	117	27.0
Money Laundering	679	470	69.2	209	30.8
Racketeering/Extortion	940	836	88.9	104	11.1
Gambling/Lottery	46	41	89.1	5	10.9
Civil Rights	56	50	89.3	6	10.7
Immigration	20,385	19,033	93.4	1,352	6.6
Child Pornography	1,810	1,768	97.7	42	2.3
Prison Offenses	520	465	89.4	55	10.6
Administration of Justice Offenses	1,062	817	76.9	245	23.1
Environmental/Wildlife	108	106	98.1	2	1.9
National Defense	89	79	88.8	10	11.2
Antitrust	31	28	90.3	3	9.7
Food & Drug	85	69	81.2	16	18.8
Other Miscellaneous Offenses	1,677	1,238	73.8	439	26.2

<sup>&</sup>lt;sup>1</sup> Of the 66,873 cases, 119 were excluded due to missing information on offender's gender. Descriptions of variables used in this table are provided in Appendix A.

Table 6

# AGE OF OFFENDERS IN EACH PRIMARY OFFENSE CATEGORY<sup>1</sup> Fiscal Year 2017

		Under 21	21	21 to 25	25	26 to 30	30	31 to 35	35	36 to 40	40	41 to 50	20	Over 50	50		
PRIMARY OFFENSE	TOTAL	N	%	N	%	N	%	N	%	N	%	N	%	Ν	%	Mean	Median
TOTAL	884,99	2,078	3.1	8,923	13.4	11,915	17.8	12,047	18.0	10,621	15.9	13,120	19.6	8,084	12.1	37	35
Murder	72	4	5.6	22	30.6	10	13.9	11	15.3	7	9.7	10	13.9	8	11.1	34	31
Manslaughter	62	9	9.7	6	14.5	14	22.6	10	16.1	S	8.1	6	14.5	6	14.5	35	32
Kidnapping/Hostage Taking	62	7	11.3	15	24.2	9	7.6	10	16.1	10	16.1	11	17.7	33	4.8	32	32
Sexual Abuse	649	28	4.3	118	18.2	137	21.1	76	14.9	78	12.0	108	16.6	83	12.8	35	32
Assault	787	39	5.0	122	15.5	189	24.0	151	19.2	86	12.5	1111	14.1	77	8.6	34	32
Robbery	029	27	4.2	68	13.7	108	16.6	108	16.6	83	12.8	129	19.8	106	16.3	37	35
Arson	40	2	5.0	4	10.0	4	10.0	4	10.0	9	15.0	12	30.0	8	20.0	41	41
Drugs - Trafficking	19,043	619	3.3	2,518	13.2	3,548	18.6	3,529	18.5	3,230	17.0	3,762	19.8	1,837	9.6	36	35
Drugs - Communication Facility	263	2	8.0	29	11.0	42	16.0	53	20.2	59	22.4	47	17.9	31	11.8	37	36
Drugs - Simple Possession	1,295	194	15.0	340	26.3	261	20.2	169	13.1	137	10.6	135	10.4	59	4.6	30	27
Firearms	8,064	243	3.0	1,614	20.0	1,949	24.2	1,600	19.8	1,178	14.6	1,004	12.5	476	5.9	33	31
Burglary/B&E	33	4	12.1	33	9.1	8	24.2	13	39.4	0	0.0	2	6.1	33	9.1	32	31
Auto Theft	2	12	18.8	11	17.2	12	18.8	∞	12.5	7	10.9	9	9.4	8	12.5	32	30
Larceny	804	32	4.0	96	11.9	94	11.7	100	12.4	92	11.4	197	24.5	193	24.0	41	40
Fraud	6,029	52	6.0	400	9.9	755	12.5	792	13.1	815	13.5	1,467	24.3	1,748	29.0	43	42
Embezzlement	395	11	2.8	34	8.6	38	9.6	47	11.9	52	13.2	68	22.5	124	31.4	43	43
Forgery/Counterfeiting	371	15	4.0	44	11.9	72	19.4	09	16.2	61	16.4	77	20.8	42	11.3	36	34
Bribery	155	0	0.0	9	3.9	6	5.8	12	7.7	18	11.6	47	30.3	63	40.6	48	48
Tax	433	0	0.0	2	0.5	9	1.4	24	5.5	43	6.6	108	24.9	250	57.7	53	53
Money Laundering	629	2	0.3	39	5.7	9/	11.2	119	17.5	112	16.5	174	25.6	157	23.1	42	40
Racketeering/Extortion	940	45	4.8	242	25.7	200	21.3	126	13.4	116	12.3	130	13.8	81	8.6	33	30
Gambling/Lottery	47	0	0.0	1	2.1	2	4.3	4	8.5	7	14.9	15	31.9	18	38.3	48	45
Civil Rights	99	0	0.0	4	7.1	7	12.5	6	16.1	12	21.4	14	25.0	10	17.9	40	37
Immigration	20,420	979	3.1	2,460	12.0	3,549	17.4	4,126	20.2	3,683	18.0	4,372	21.4	1,604	7.9	36	35
Child Pornography	1,810	16	6.0	163	0.6	288	15.9	296	16.4	236	13.0	379	20.9	432	23.9	41	38
Prison Offenses	522	_	0.2	70	13.4	108	20.7	112	21.5	86	18.8	96	18.4	37	7.1	35	34
Administration of Justice Offenses	1,063	16	1.5	103	7.6	155	14.6	169	15.9	153	14.4	236	22.2	231	21.7	40	38
Environmental/Wildlife	108	_	6.0	9	5.6	4	3.7	10	9.3	7	6.5	34	31.5	46	42.6	48	49
National Defense	68	3	3.4	18	20.2	∞	0.6	11	12.4	15	16.9	13	14.6	21	23.6	38	36
Antitrust	31	0	0.0	1	3.2	2	6.5	1	3.2	2	6.5	6	29.0	16	51.6	51	55
Food & Drug	98	_	1.2	33	3.5	12	14.0	14	16.3	13	15.1	17	19.8	26	30.2	43	41
Other Miscellaneous Offenses	1,666	70	4.2	337	20.2	242	14.5	252	15.1	188	11.3	300	18.0	277	16.6	37	34

<sup>&</sup>lt;sup>1</sup> Of the 66,873 cases, 85 were excluded due to missing information on offender's age. Descriptions of variables used in this table are provided in Appendix A.

SOURCE: U.S. Sentencing Commission, 2017 Datafile, USSCFY17.

Table 7

AGE, RACE, AND GENDER OF OFFENDERS<sup>1</sup>
Fiscal Year 2017

	Whi	te	Blac	e <b>k</b>	Hispa	nic	Oth	er
Gender and Age	N	%	N	%	N	%	N	%
Males	11,368	100.0	12,093	100.0	31,651	100.0	2,183	100.0
Under 21	112	1.0	289	2.4	1,290	4.1	49	2.2
21 - 25	832	7.3	2,003	16.6	4,437	14.0	237	10.9
26 - 30	1,451	12.8	2,627	21.7	5,900	18.6	368	16.9
31 - 35	1,794	15.8	2,183	18.1	6,089	19.2	414	19.0
36 - 40	1,670	14.7	1,902	15.7	5,336	16.9	332	15.2
41 - 50	2,612	23.0	2,034	16.8	6,198	19.6	457	20.9
Over 50	2,897	25.5	1,055	8.7	2,401	7.6	326	14.9
Females	2,834	100.0	1,839	100.0	3,541	100.0	600	100.0
Under 21	32	1.1	31	1.7	203	5.7	31	5.2
21 - 25	258	9.1	246	13.4	680	19.2	68	11.3
26 - 30	417	14.7	331	18.0	634	17.9	81	13.5
31 - 35	460	16.2	294	16.0	609	17.2	104	17.3
36 - 40	417	14.7	264	14.4	497	14.0	100	16.7
41 - 50	627	22.1	368	20.0	593	16.7	125	20.8
Over 50	623	22.0	305	16.6	325	9.2	91	15.2

Of the 66,873 cases, 764 were excluded due to one or more of the following reasons: missing information on offender's race (757), missing information on offender's gender (119), or missing information on offender's age (85). Descriptions of variables used in this table are provided in Appendix A.

Table 8

EDUCATION OF OFFENDERS IN EACH PRIMARY OFFENSE CATEGORY<sup>1</sup>
Fiscal Year 2017

		LESS TH HIGH SCI GRADU	HOOL	HIGH SCHOO GRADU	OL	SOMI COLLE		COLLE GRADUA	
PRIMARY OFFENSE	TOTAL	N	%	N	%	N	%	N	%
TOTAL	61,275	28,321	46.2	18,802	30.7	10,407	17.0	3,745	6.1
Murder	68	27	39.7	30	44.1	9	13.2	2	2.9
Manslaughter	62	26	41.9	25	40.3	10	16.1	1	1.6
Kidnapping/Hostage Taking	62	25	40.3	28	45.2	8	12.9	1	1.6
Sexual Abuse	649	187	28.8	247	38.1	163	25.1	52	8.0
Assault	688	240	34.9	305	44.3	118	17.2	25	3.6
Robbery	647	152	23.5	297	45.9	183	28.3	15	2.3
Arson	39	9	23.1	16	41.0	8	20.5	6	15.4
Drugs - Trafficking	18,946	7,861	41.5	7,025	37.1	3,467	18.3	593	3.1
<b>Drugs - Communication Facility</b>	258	89	34.5	113	43.8	44	17.1	12	4.7
<b>Drugs - Simple Possession</b>	170	41	24.1	75	44.1	40	23.5	14	8.2
Firearms	8,007	2,995	37.4	3,627	45.3	1,282	16.0	103	1.3
Burglary/B&E	31	12	38.7	14	45.2	5	16.1	0	0.0
Auto Theft	61	28	45.9	24	39.3	7	11.5	2	3.3
Larceny	665	118	17.7	230	34.6	244	36.7	73	11.0
Fraud	5,775	848	14.7	1,585	27.4	1,839	31.8	1,503	26.0
Embezzlement	357	44	12.3	109	30.5	137	38.4	67	18.8
Forgery/Counterfeiting	369	101	27.4	135	36.6	105	28.5	28	7.6
Bribery	154	7	4.5	44	28.6	45	29.2	58	37.7
Tax	424	46	10.8	97	22.9	139	32.8	142	33.5
Money Laundering	668	151	22.6	178	26.6	196	29.3	143	21.4
Racketeering/Extortion	935	366	39.1	340	36.4	199	21.3	30	3.2
Gambling/Lottery	46	7	15.2	12	26.1	14	30.4	13	28.3
Civil Rights	55	5	9.1	16	29.1	29	52.7	5	9.1
Immigration	17,626	14,123	80.1	2,503	14.2	803	4.6	197	1.1
Child Pornography	1,805	164	9.1	667	37.0	641	35.5	333	18.4
<b>Prison Offenses</b>	467	133	28.5	264	56.5	66	14.1	4	0.9
Administration of Justice Offenses	1,031	274	26.6	401	38.9	241	23.4	115	11.2
Environmental/Wildlife	80	12	15.0	24	30.0	26	32.5	18	22.5
National Defense	86	19	22.1	20	23.3	22	25.6	25	29.1
Antitrust	30	3	10.0	6	20.0	10	33.3	11	36.7
Food & Drug	72	6	8.3	18	25.0	32	44.4	16	22.2
Other Miscellaneous Offenses	942	202	21.4	327	34.7	275	29.2	138	14.6

<sup>1</sup> Of the 66,873 cases, 5,598 were excluded due to missing education information. Descriptions of variables used in this table are provided in Appendix A.

Table 9

CITIZENSHIP OF OFFENDERS IN EACH PRIMARY OFFENSE CATEGORY<sup>1</sup>

Fiscal Year 2017

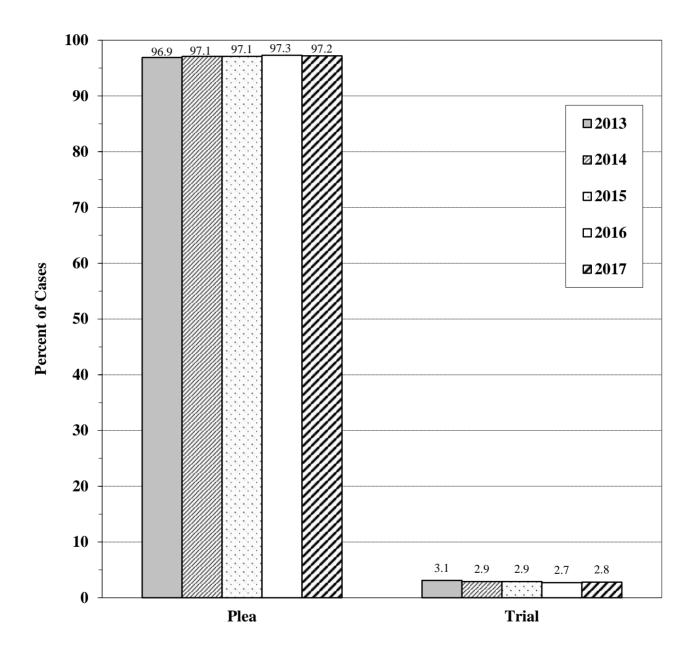
		U.S. CITI	ZEN	NON-U.S. CI	TIZEN
PRIMARY OFFENSE	TOTAL	N	%	N	%
TOTAL	66,365	39,376	59.3	26,989	40.7
Murder	72	62	86.1	10	13.9
Manslaughter	62	62	100.0	0	0.0
Kidnapping/Hostage Taking	62	52	83.9	10	16.1
Sexual Abuse	649	610	94.0	39	6.0
Assault	773	727	94.0	46	6.0
Robbery	649	636	98.0	13	2.0
Arson	39	37	94.9	2	5.1
Drugs - Trafficking	18,987	13,940	73.4	5,047	26.6
<b>Drugs - Communication Facility</b>	262	222	84.7	40	15.3
<b>Drugs - Simple Possession</b>	1,250	490	39.2	760	60.8
Firearms	8,054	7,578	94.1	476	5.9
Burglary/B&E	33	33	100.0	0	0.0
Auto Theft	64	61	95.3	3	4.7
Larceny	792	737	93.1	55	6.9
Fraud	6,008	4,884	81.3	1,124	18.7
Embezzlement	390	378	96.9	12	3.1
Forgery/Counterfeiting	371	324	87.3	47	12.7
Bribery	155	147	94.8	8	5.2
Tax	432	411	95.1	21	4.9
Money Laundering	675	463	68.6	212	31.4
Racketeering/Extortion	938	816	87.0	122	13.0
Gambling/Lottery	46	44	95.7	2	4.3
Civil Rights	56	54	96.4	2	3.6
Immigration	20,411	1,898	9.3	18,513	90.7
Child Pornography	1,809	1,743	96.4	66	3.6
Prison Offenses	513	495	96.5	18	3.5
Administration of Justice Offenses	1,059	923	87.2	136	12.8
Environmental/Wildlife	101	90	89.1	11	10.9
National Defense	87	53	60.9	34	39.1
Antitrust	30	28	93.3	2	6.7
Food & Drug	83	74	89.2	9	10.8
Other Miscellaneous Offenses	1,453	1,304	89.7	149	10.3

<sup>&</sup>lt;sup>1</sup> Of the 66,873 cases, 508 were excluded due to missing information on offender's citizenship status. Descriptions of variables used in this table are provided in Appendix A.

Senten	cing	Inform	ation
Deliteli	CIIIS	11110111	lation

Figure C

GUILTY PLEAS AND TRIAL RATES<sup>1</sup>
Fiscal Years 2013 - 2017



<sup>&</sup>lt;sup>1</sup> Descriptions of variables used in this figure are provided in Appendix A.

SOURCE: U.S. Sentencing Commission, 2013 - 2017 Datafiles, USSCFY13 - USSCFY17.

Table 10  $\label{eq:GUILTY PLEAS AND TRIALS IN EACH CIRCUIT AND DISTRICT^1 }$  Fiscal Year 2017

CIRCUIT		PLEA		TRIAL	
District	TOTAL	N	%	N	%
TOTAL	66,873	64,981	97.2	1,892	2.8
D.C. CIRCUIT	232	219	94.4	13	5.6
District of Columbia	232	219	94.4	13	5.6
FIRST CIRCUIT	1,993	1,923	96.5	70	3.5
Maine	197	184	93.4	13	6.6
Massachusetts	505	487	96.4	18	3.6
New Hampshire	212	207	97.6	5	2.4
Puerto Rico	980	951	97.0	29	3.0
Rhode Island	99	94	94.9	5	5.1
SECOND CIRCUIT	3,525	3,378	95.8	147	4.2
Connecticut	345	337	97.7	8	2.3
New York					
Eastern	739	688	93.1	51	6.9
Northern	345	330	95.7	15	4.3
Southern	1,463	1,409	96.3	54	3.7
Western	455	439	96.5	16	3.5
Vermont	178	175	98.3	3	1.7
THIRD CIRCUIT	2,189	2,100	95.9	89	4.1
Delaware	84	82	97.6	2	2.4
New Jersey	594	572	96.3	22	3.7
Pennsylvania					
Eastern	676	640	94.7	36	5.3
Middle	406	389	95.8	17	4.2
Western	355	349	98.3	6	1.7
Virgin Islands	74	68	91.9	6	8.1
FOURTH CIRCUIT	4,966	4,791	96.5	175	3.5
Maryland	728	686	94.2	42	5.8
North Carolina					
Eastern	654	639	97.7	15	2.3
Middle	407	402	98.8	5	1.2
Western	555	535	96.4	20	3.6
South Carolina	709	686	96.8	23	3.2
Virginia					
Eastern	1,181	1,126	95.3	55	4.7
Western	276	268	97.1	8	2.9
West Virginia					
Northern	235	232	98.7	3	1.3
Southern	221	217	98.2	4	1.8

Table 10 (cont.)

CIRCUIT		PLEA		TRIAL	
District	TOTAL	N	%	N	%
FIFTH CIRCUIT	16,712	16,473	98.6	239	1.4
Louisiana	10,712	20,	3010	-0,	
Eastern	357	334	93.6	23	6.4
Middle	171	167	97.7	4	2.3
Western	273	263	96.3	10	3.7
Mississippi					
Northern	158	156	98.7	2	1.3
Southern	281	269	95.7	12	4.3
Texas					
Eastern	795	774	97.4	21	2.6
Northern	1,430	1,391	97.3	39	2.7
Southern	6,635	6,563	98.9	72	1.1
Western	6,612	6,556	99.2	56	0.8
	,	,			
SIXTH CIRCUIT	4,249	4,060	95.6	189	4.4
Kentucky					
Eastern	360	327	90.8	33	9.2
Western	277	268	96.8	9	3.2
Michigan					
Eastern	864	826	95.6	38	4.4
Western	369	359	97.3	10	2.7
Ohio					
Northern	546	510	93.4	36	6.6
Southern	540	523	96.9	17	3.1
Tennessee					
Eastern	639	619	96.9	20	3.1
Middle	269	263	97.8	6	2.2
Western	385	365	94.8	20	5.2
SEVENTH CIRCUIT	2,288	2,173	95.0	115	5.0
Illinois	,	, -			
Central	249	238	95.6	11	4.4
Northern	640	579	90.5	61	9.5
Southern	266	262	98.5	4	1.5
Indiana					
Northern	290	276	95.2	14	4.8
Southern	423	410	96.9	13	3.1
Wisconsin					
Eastern	304	298	98.0	6	2.0
Western	116	110	94.8	6	5.2
EIGHTH CIRCUIT	4,709	4,575	97.2	134	2.8
Arkansas	4,709	4,373	91.2	134	2.0
Eastern	432	422	97.7	10	2.3
Western	237	232	97.9	5	2.1
Iowa	231	232	91.9	3	2.1
Northern	376	355	94.4	21	5.6
Southern	404	391	96.8	13	3.2
Minnesota	413	388	93.9	25	6.1
	413	300	93.9	23	0.1
Missouri Eastern	670	656	97.9	14	2.1
Western	804	789	98.1	15	1.9
Nebraska	551	538	98.1 97.6	13	2.4
North Dakota	326	318	97.6 97.5	8	2.4
South Dakota	496	486	98.0	10	2.0
Dodui Dakola	770	+00	70.0	10	2.0

Table 10 (cont.)

CIRCUIT		PLEA		TRIAL	
District	TOTAL	N	%	N	%
NINTH CIRCUIT	13,122	12,785	97.4	337	2.6
Alaska	179	169	94.4	10	5.6
Arizona	5,447	5,403	99.2	44	0.8
California					
Central	1,017	947	93.1	70	6.9
Eastern	521	493	94.6	28	5.4
Northern	517	481	93.0	36	7.0
Southern	2,888	2,830	98.0	58	2.0
Guam	55	51	92.7	4	7.3
Hawaii	128	123	96.1	5	3.9
Idaho	342	332	97.1	10	2.9
Montana	318	303	95.3	15	4.7
Nevada	485	468	96.5	17	3.5
Northern Mariana Islands	13	9	69.2	4	30.8
Oregon	412	403	97.8	9	2.2
Washington					
Eastern	338	331	97.9	7	2.1
Western	462	442	95.7	20	4.3
TENTH CIRCUIT	6,346	6,263	98.7	83	1.3
Colorado	436	428	98.2	8	1.8
Kansas	582	569	97.8	13	2.2
New Mexico	3,794	3,772	99.4	22	0.6
Oklahoma					
Eastern	107	97	90.7	10	9.3
Northern	168	164	97.6	4	2.4
Western	292	281	96.2	11	3.8
Utah	734	725	98.8	9	1.2
Wyoming	233	227	97.4	6	2.6
ELEVENTH CIRCUIT	6,542	6,241	95.4	301	4.6
Alabama					
Middle	203	193	95.1	10	4.9
Northern	434	420	96.8	14	3.2
Southern	333	328	98.5	5	1.5
Florida					
Middle	1,520	1,435	94.4	85	5.6
Northern	277	252	91.0	25	9.0
Southern	2,365	2,253	95.3	112	4.7
Georgia					
Middle	466	451	96.8	15	3.2
Northern	530	504	95.1	26	4.9
Southern	414	405	97.8	9	2.2

 $<sup>\</sup>overline{\ }^{1}$  Descriptions of variables used in this table are provided in Appendix A.

Table 11

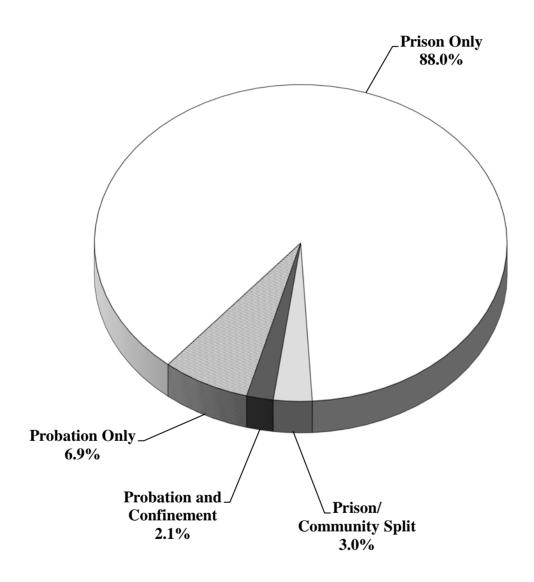
GUILTY PLEAS AND TRIALS IN EACH PRIMARY OFFENSE CATEGORY<sup>1</sup>
Fiscal Year 2017

		PLEA	_	TRIAI	_
PRIMARY OFFENSE	TOTAL	N	%	N	%
TOTAL	66,873	64,981	97.2	1,892	2.8
Murder	72	56	77.8	16	22.2
Manslaughter	62	59	95.2	3	4.8
Kidnapping/Hostage Taking	62	54	87.1	8	12.9
Sexual Abuse	649	588	90.6	61	9.4
Assault	788	759	96.3	29	3.7
Robbery	650	630	96.9	20	3.1
Arson	40	37	92.5	3	7.5
Drugs - Trafficking	19,043	18,552	97.4	491	2.6
<b>Drugs - Communication Facility</b>	263	262	99.6	1	0.4
<b>Drugs - Simple Possession</b>	1,301	1,297	99.7	4	0.3
Firearms	8,064	7,691	95.4	373	4.6
Burglary/B&E	33	32	97.0	1	3.0
Auto Theft	64	62	96.9	2	3.1
Larceny	808	786	97.3	22	2.7
Fraud	6,029	5,641	93.6	388	6.4
Embezzlement	396	386	97.5	10	2.5
Forgery/Counterfeiting	371	363	97.8	8	2.2
Bribery	155	141	91.0	14	9.0
Tax	433	405	93.5	28	6.5
Money Laundering	679	644	94.8	35	5.2
Racketeering/Extortion	940	863	91.8	77	8.2
Gambling/Lottery	47	47	100.0	0	0.0
Civil Rights	56	48	85.7	8	14.3
Immigration	20,421	20,310	99.5	111	0.5
Child Pornography	1,810	1,738	96.0	72	4.0
<b>Prison Offenses</b>	522	521	99.8	1	0.2
Administration of Justice Offenses	1,064	1,025	96.3	39	3.7
Environmental/Wildlife	109	106	97.2	3	2.8
National Defense	89	80	89.9	9	10.1
Antitrust	31	25	80.6	6	19.4
Food & Drug	86	86	100.0	0	0.0
Other Miscellaneous Offenses	1,736	1,687	97.2	49	2.8

<sup>1</sup> Descriptions of variables used in this table are provided in Appendix A.

Figure D

# DISTRIBUTION OF OFFENDERS RECEIVING SENTENCING OPTIONS<sup>1</sup> Fiscal Year 2017



<sup>&</sup>lt;sup>1</sup> Of the 66,873 cases, 434 were excluded because the offender did not received prison or probation. Prison and Community Split includes all cases in which offenders received prison and conditions of confinement as described in USSG §5C1.1. The number of cases in each category is reflected in Table 12. Descriptions of variables used in this figure are provided in Appendix A.

Table 12

OFFENDERS RECEIVING SENTENCING OPTIONS IN EACH PRIMARY OFFENSE CATEGORY<sup>1</sup> Fiscal Year 2017

		TOTAL	T					TOTAL	Г				
		RECEIVING IMPRISONMENT	ING IMENT	Prison Only	nlv	Prison/Community Split Sentence <sup>2</sup>	nunity nce <sup>2</sup>	RECEIVING PROBATION	ING ION	Probation and Confinement	and ent	Probation Only	uo
PRIMARY OFFENSE	TOTAL	N	%	N	%	N	%	N	%	N	%	N	%
TOTAL	66,439	60,469	91.0	58,460	88.0	2,009	3.0	5,970	0.6	1,394	2.1	4,576	6.9
Murder	72	72	100.0	29	93.1	S	6.9	0	0.0	0	0.0	0	0.0
Manslaughter	62	09	8.96	56	90.3	4	6.5	2	3.2	0	0.0	2	3.2
Kidnapping/Hostage Taking	62	62	100.0	61	98.4	П	1.6	0	0.0	0	0.0	0	0.0
Sexual Abuse	649	640	9.86	622	8.56	18	2.8	6	1.4	9	6.0	3	0.5
Assault	783	929	86.3	622	79.4	54	6.9	107	13.7	18	2.3	68	11.4
Robbery	929	628	9.96	009	92.3	28	4.3	22	3.4	10	1.5	12	1.8
Arson	40	38	95.0	36	0.06	2	5.0	2	5.0	1	2.5	1	2.5
Drugs - Trafficking	19,040	18,256	6.56	17,640	97.6	616	3.2	784	4.1	247	1.3	537	2.8
Drugs - Communication Facility	263	197	74.9	192	73.0	5	1.9	99	25.1	19	7.2	47	17.9
Drugs - Simple Possession	1,238	766	80.5	966	80.4	2	0.2	241	19.5	8	9.0	233	18.8
Firearms	8,058	7,738	0.96	7,502	93.1	236	2.9	320	4.0	104	1.3	216	2.7
Burglary/B&E	33	30	6.06	20	9.09	10	30.3	3	9.1	0	0.0	3	9.1
Auto Theft	64	57	89.1	53	87.8	4	6.3	7	10.9	3	4.7	4	6.3
Larceny	763	395	51.8	364	47.7	31	4.1	368	48.2	53	6.9	315	41.3
Fraud	6,013	4,763	79.2	4,417	73.5	346	5.8	1,250	20.8	348	5.8	905	15.0
Embezzlement	390	173	4.4	146	37.4	27	6.9	217	55.6	46	11.8	171	43.8
Forgery/Counterfeiting	370	305	82.4	268	72.4	37	10.0	65	17.6	29	7.8	36	6.7
Bribery	155	116	74.8	103	66.5	13	8.4	39	25.2	16	10.3	23	14.8
Tax	431	275	63.8	235	54.5	40	9.3	156	36.2	59	13.7	76	22.5
Money Laundering	629	528	77.8	493	72.6	35	5.2	151	22.2	44	6.5	107	15.8
Racketeering/Extortion	940	988	94.3	859	91.4	27	2.9	54	5.7	22	2.3	32	3.4
Gambling/Lottery	47	17	36.2	11	23.4	9	12.8	30	63.8	5	10.6	25	53.2
Civil Rights	99	33	58.9	31	55.4	2	3.6	23	41.1	∞	14.3	15	26.8
Immigration	20,414	19,540	95.7	19,304	94.6	236	1.2	874	4.3	130	9.0	744	3.6
Child Pornography	1,810	1,786	28.7	1,740	96.1	46	2.5	24	1.3	6	0.5	15	8.0
Prison Offenses	522	503	96.4	471	90.2	32	6.1	19	3.6	7	1.3	12	2.3
Administration of Justice Offenses	1,058	821	9.77	750	70.9	71	6.7	237	22.4	55	5.2	182	17.2
Environmental/Wildlife	102	21	20.6	17	16.7	4	3.9	81	79.4	18	17.6	63	61.8
National Defense	88	80	6.68	72	80.9	∞	0.6	6	10.1	3	3.4	9	6.7
Antitrust	31	13	41.9	12	38.7	-1	3.2	18	58.1	14	45.2	4	12.9
Food & Drug	84	28	33.3	26	31.0	2	2.4	99	2.99	10	11.9	46	54.8
Other Miscellaneous Offenses	1,471	735	50.0	675	45.9	09	4.1	736	50.0	102	6.9	634	43.1

Of the 66,873 cases, 434 were excluded because the offender received neither imprisonment nor probation. Descriptions of variables used in this table are provided in Appendix A.

<sup>&</sup>lt;sup>2</sup> Prison/Community Split Sentence includes all cases in which offenders received prison and conditions of confinement as described in USSG §5C1.1.

Table 13
SENTENCE LENGTH IN EACH PRIMARY OFFENSE CATEGORY<sup>1</sup>
Fiscal Year 2017

	Mean	Median	
PRIMARY OFFENSE	Months	Months	N
TOTAL	45	21	66,871
Murder	224	180	72
Manslaughter	68	56	62
Kidnapping/Hostage Taking	230	210	62
Sexual Abuse	137	120	649
Assault	29	18	788
Robbery	74	60	650
Arson	63	60	40
Drugs - Trafficking	70	55	19,043
Drugs - Communication Facility	28	24	263
Drugs - Simple Possession	4	6	1,301
Firearms	71	48	8,064
Burglary/B&E	19	15	33
Auto Theft	72	44	64
Larceny	10	1	808
Fraud	26	15	6,029
Embezzlement	7	3	396
Forgery/Counterfeiting	18	13	371
Bribery	20	15	155
Tax	13	10	433
Money Laundering	33	18	679
Racketeering/Extortion	99	60	940
Gambling/Lottery	4	0	47
Civil Rights	36	10	56
Immigration	12	8	20,420
Child Pornography	147	97	1,810
Prison Offenses	12	10	522
Administration of Justice Offenses	19	12	1,064
Environmental/Wildlife	3	0	109
National Defense	56	27	89
Antitrust	13	8	31
Food & Drug	6	0	86
Other Miscellaneous Offenses	16	0	1,735

Tof the 66,873 cases, two were excluded due to missing or indeterminable sentencing information. Sentences of probation only are included in this table as zero months of imprisonment. In addition, the information presented in this table includes time of confinement as described in USSG §5C1.1. Descriptions of variables used in this table are provided in Appendix A.

Table 14

LENGTH OF IMPRISONMENT FOR OFFENDERS IN EACH
CRIMINAL HISTORY CATEGORY BY PRIMARY OFFENSE CATEGORY
Fiscal Year 2017

**CRIMINAL HISTORY CATEGORY** TOTAL I II Ш Mean Median Mean Median Mean Median Mean Median PRIMARY OFFENSE Mths Mths N Mths Mths N Mths Mths N Mths Mths N TOTAL 55,178 21,640 8.056 10,148 Murder Manslaughter Kidnapping/Hostage Taking Sexual Abuse Assault Robbery Arson **Drugs - Trafficking** 17,490 8,156 2,072 2,615 **Drugs - Communication Facility Drugs - Simple Possession** 7,204 **Firearms** 1.161 1.512 Burglary/B&E **Auto Theft** Larceny Fraud 4,157 2,794 **Embezzlement** Forgery/Counterfeiting Bribery 22. 22. Tax **Money Laundering** Racketeering/Extortion Gambling/Lottery **Civil Rights** 2.7 --------4,005 17,899 5,267 4,483 **Immigration Child Pornography** 1,742 1,320 **Prison Offenses Administration of Justice Offenses** Environmental/Wildlife **National Defense** Antitrust ----Food & Drug Other Miscellaneous Offenses 

<sup>&</sup>lt;sup>1</sup> Of the 66,873 cases, the Commission received complete guideline application information for 61,917 cases. Of these, 6,686 with zero months of prison ordered were excluded. In addition, 53 cases were excluded due to missing or indeterminable sentencing information. The information in this table does not include any time of confinement as described in USSG §5C1.1. Descriptions of variables used in this table are provided in Appendix A.

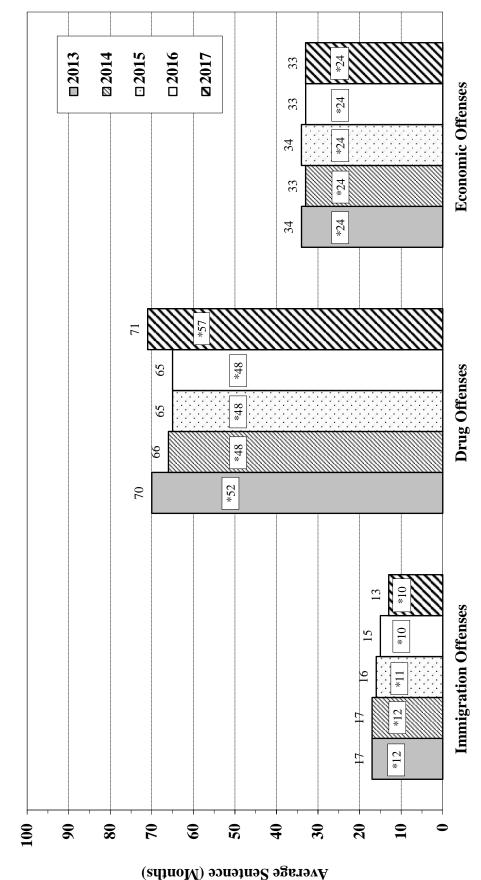
Table 14 (cont.)

**CRIMINAL HISTORY CATEGORY** 

				CK		11151	JKI C	TEGO	<u> </u>			
		IV			$\mathbf{V}$		VI (no	n-career of	ffender)	VI (	career offe	nder)
	Mean	Median		Mean	Median		Mean	Median		Mean	Median	
PRIMARY OFFENSE	Mths	Mths	N	Mths	Mths	N	Mths	Mths	N	Mths	Mths	N
TOTAL	55	31	6,092	67	45	3,556	84	60	4,115	146	130	1,571
Murder	297	315	6	327	355	4	324	360	5	256	156	3
Manslaughter	80	96	8			2			1			1
Kidnapping/Hostage Taking	291	312	11	340	385	4	164	156	3			1
Sexual Abuse	155	123	56	182	162	38	216	212	35	276	262	5
Assault	37	30	64	51	39	26	70	49	70	82	77	25
Robbery	77	63	87	84	72	61	94	82	101	146	136	78
Arson	72	72	4			1	104	65	4			1
<b>Drugs - Trafficking</b>	90	72	1,470	99	84	858	111	96	1,089	139	120	1,230
<b>Drugs - Communication Facility</b>	37	38	18	37	39	12	48	48	19	52	48	25
<b>Drugs - Simple Possession</b>	5	6	8	13	8	8	6	3	9			0
Firearms	69	48	1,312	77	60	921	93	72	1,404	225	192	143
Burglary/B&E	26	27	8			1			2			0
Auto Theft	71	74	6	163	79	4	82	83	4			1
Larceny	21	15	27	29	21	20	32	18	31			0
Fraud	42	30	193	49	42	134	48	42	211			1
Embezzlement	18	9	7	20	21	6	24	21	3			0
Forgery/Counterfeiting	25	21	27	24	21	30	35	30	52			0
Bribery			0			0			0			0
Tax			1			1	23	18	5			0
Money Laundering	47	33	15	32	37	4	77	60	6			1
Racketeering/Extortion	125	80	104	126	85	61	175	107	62	168	151	49
Gambling/Lottery			0			1			1			0
Civil Rights			1			0	79	84	3			0
Immigration	21	18	2,326	28	24	1,120	34	30	697			1
Child Pornography	202	180	47	364	273	34	407	210	14			0
Prison Offenses	12	8	126	15	13	84	17	15	118			0
<b>Administration of Justice Offenses</b>	30	24	128	36	27	81	34	30	98	228	151	3
Environmental/Wildlife			1			2			2			0
National Defense			0			0	151	120	20			0
Antitrust			0			0			1			0
Food & Drug			2			1			1			0
Other Miscellaneous Offenses	59	24	29	90	27	37	85	36	44	74	84	3

LENGTH OF IMPRISONMENT IN EACH GENERAL CRIME CATEGORY<sup>1</sup> Fiscal Years 2013 - 2017

Figure E



<sup>1</sup> Drug offenses include drug trafficking, use of a communication facility, and simple possession. Economic offenses include fraud, embezzlement, forgery/counterfeiting, bribery, tax offenses, and money laundering. This figure does not include sentences of probation and any confinement as described in USSG \$5C1.1. Descriptions of variables used in this figure are provided in Appendix A.  $\mbox{\ast}$  Median values are superimposed on the bars and are preceded by asterisks.

SOURCE: U.S. Sentencing Commission, 2013 - 2017 Datafiles, USSCFY13 - USSCFY17.

Table 15

# OFFENDERS RECEIVING FINES AND RESTITUTION IN EACH PRIMARY OFFENSE CATEGORY<sup>1</sup> Fiscal Year 2017

		NO FINE OR	OR					BOTH FINE &	E &				
		RESTITUTION	NOL	RESTITUTION ORDERED/NO FINE	TON	FINE ORDERED/	RED/	RESTITUTION	NO	AMG	AMOTINT OF PAYMENT ORDERED <sup>2</sup>	MENT ORD	ERED <sup>2</sup>
PRIMARY OFFENSE	TOTAL	N	%	N	%	Z	%	N	%	Total	Mean	Median	Sum
TOTAL	66,873	52,527	78.5	9,052	13.5	4,403	9.9	891	1.3	13,048	\$827,027	\$10,522 \$	\$10,522 \$10,791,043,097
Murder	72	41	56.9	25	34.7	9	8.3	0	0.0	27	\$49,696	\$5,656	\$1,341,784
Manslaughter	62	23	37.1	39	62.9	0	0.0	0	0.0	28	\$94,901	\$4,162	\$2,657,219
Kidnapping/Hostage Taking	62	35	56.5	18	29.0	6	14.5	0	0.0	23	\$13,750	\$5,000	\$316,256
Sexual Abuse	649	493	76.0	121	18.6	32	4.9	8	0.5	107	\$55,397	\$3,600	\$5,927,522
Assault	788	561	71.2	161	20.4	61	7.7	5	9.0	163	\$14,297	\$1,500	\$2,330,333
Robbery	059	143	22.0	492	75.7	9	6.0	6	1.4	494	\$30,458	\$5,307	\$15,046,342
Arson	40	∞	20.0	29	72.5	1	2.5	2	5.0	29	\$201,359	\$78,979	\$5,839,409
Drugs - Trafficking	19,043	17,463	91.7	291	1.5	1,275	6.7	14	0.1	1,371	\$59,527	\$1,000	\$81,611,719
Drugs - Communication Facility	263	244	92.8	0	0.0	19	7.2	0	0.0	11	\$3,145	\$2,000	\$34,600
Drugs - Simple Possession	1,301	1,049	9.08	4	0.3	246	18.9	2	0.2	249	\$827	\$500	\$205,856
Firearms	8,064	6,842	84.8	693	8.6	511	6.3	18	0.2	1,074	\$67,612	\$2,500	\$72,614,962
Burglary/B&E	33	9	18.2	24	72.7	2	6.1	1	3.0	22	\$4,418	\$3,425	\$97,191
Auto Theft	64	37	57.8	24	37.5	2	3.1	1	1.6	22	\$88,921	\$23,094	\$1,956,256
Larceny	808	118	14.6	515	63.7	110	13.6	65	8.0	999	\$503,016	\$15,000	\$334,505,955
Fraud	6,029	1,133	18.8	4,198	9.69	298	4.9	400	9.9	4,597	\$1,905,311	\$150,000	\$8,758,713,333
Embezzlement	396	36	9.1	279	70.5	22	5.6	59	14.9	349	\$226,157	\$33,398	\$78,928,680
Forgery/Counterfeiting	371	126	34.0	201	54.2	15	4.0	29	7.8	221	\$96,203	\$4,850	\$21,260,793
Bribery	155	51	32.9	46	29.7	46	29.7	12	7.7	76	\$1,471,320	\$50,000	\$142,718,009
Tax	433	39	0.6	276	63.7	30	6.9	88	20.3	388	\$1,420,144	\$180,888	\$551,015,706
Money Laundering	629	449	66.1	121	17.8	26	14.3	12	1.8	195	\$1,833,045	\$40,000	\$357,443,699
Racketeering/Extortion	940	514	54.7	338	36.0	70	7.4	18	1.9	391	\$403,617	\$6,331	\$157,814,104
Gambling/Lottery	47	23	48.9	0	0.0	24	51.1	0	0.0	20	\$5,675	\$4,500	\$113,500
Civil Rights	26	29	51.8	10	17.9	16	28.6	1	1.8	24	\$10,096	\$2,500	\$242,292
Immigration	20,421	20,014	0.86	50	0.2	352	1.7	5	0.0	318	\$17,776	\$1,493	\$5,652,714
Child Pornography	1,810	1,034	57.1	909	33.5	124	6.9	46	2.5	615	\$19,901	\$5,000	\$12,238,948
Prison Offenses	522	489	93.7	∞	1.5	25	8.4	0	0.0	31	\$78,944	\$500	\$2,447,261
Administration of Justice Offenses	1,064	823	77.3	06	8.5	134	12.6	17	1.6	209	\$373,744	\$7,500	\$78,112,518
Environmental/Wildlife	109	31	28.4	18	16.5	47	43.1	13	11.9	72	\$20,268	\$7,037	\$1,459,295
National Defense	68	70	78.7	3	3.4	16	18.0	0	0.0	17	\$22,979	\$3,000	\$390,639
Antitrust	31	6	29.0	1	3.2	∞	25.8	13	41.9	22	\$79,325	\$36,476	\$1,745,158
Food & Drug	98	41	47.7	13	15.1	28	32.6	4	4.7	41	\$121,897	\$5,000	\$4,997,780
Other Miscellaneous Offenses	1,736	553	31.9	358	20.6	771	44.4	54	3.1	1,156	\$78,947	\$200	\$91,263,264

The total number of cases used to calculate amounts of payment ordered (13,048) is less than the total number of cases receiving fines and/or restitution was ordered, but the amount was not specified. Fine information includes either fines and/or the cost of supervision. Descriptions of variables used in this table are provided in Appendix A.

SOURCE: U.S. Sentencing Commission, 2017 Datafile, USSCFY17.

<sup>&</sup>lt;sup>2</sup> In cases of joint and several restitution, the full amount of restitution is attributed to each offender, which may result in overinflation of the total amount of restitution reported for all offenders.

Table 16

TYPE OF SENTENCE IMPOSED ON OFFENDERS IN EACH SENTENCING ZONE<sup>1</sup> Fiscal Year 2017

				Prison/Community	nunity	Probation and	nd		
SENTENCING		Prison Or	)nly	Split Sentence <sup>2</sup>	ıce <sup>2</sup>	Confinement	ent	Probation Only	Only
ZONE	TOTAL	N	%	N	%	N	%	Z	%
TOTAL	61,867	54,761	88.5	1,933	3.1	1,339	2.2	3,834	6.2
Zone A	5,915	4,308	72.8	33	9.0	69	1.2	1,505	25.4
Zone B	6,708	5,489	81.8	187	2.8	385	5.7	647	9.6
Zone C	5,656	4,257	75.3	469	8.3	326	5.8	604	10.7
Zone D	43,588	40,707	93.4	1,244	2.9	559	1.3	1,078	2.5

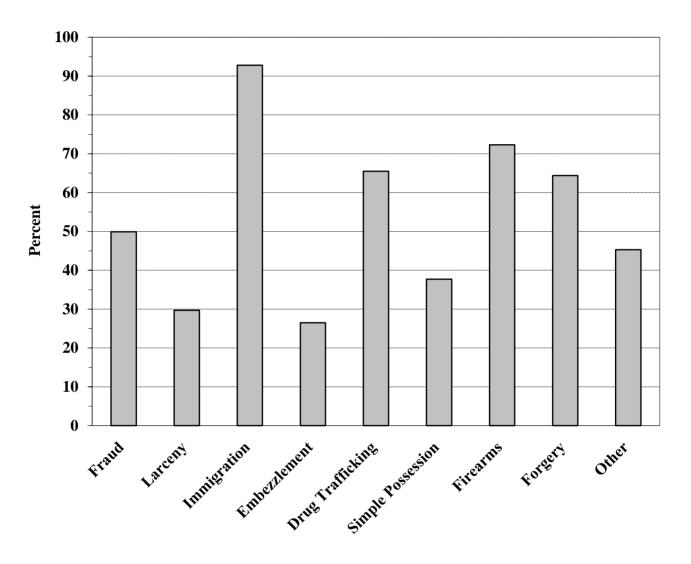
1 Of the 66,873 cases, the Commission received complete guideline application information for 61,917 cases. Of these, 50 were excluded due to cases in which the offender received no imprisonment or probation. The zones indicated above correspond to the offense levels and criminal history categories established by the court and do not indicate the impact of mandatory minimums or statutory maximums constricting the sentence. Descriptions of variables used in this table are provided in Appendix A.

SOURCE: U.S. Sentencing Commission, 2017 Datafile, USSCFY17.

<sup>&</sup>lt;sup>2</sup> Prison/Community Split Sentence includes all cases in which offenders received prison and conditions of confinement as described in USSG §5C1.1.

Figure F

IMPRISONMENT RATES OF OFFENDERS ELIGIBLE FOR NON-PRISON SENTENCES IN SELECTED OFFENSE TYPES<sup>1</sup>
Fiscal Year 2017



■ Zone A or B Offenders Receiving Prison Sentence

<sup>&</sup>lt;sup>1</sup> Of the 66,873 cases, the Commission received complete guideline application information for 61,917 cases. Of these 61,917 cases, 12,670 were eligible for non-prison sentences because their guideline sentence ranges were in Zones A or B. Prison sentences include either prison alone or prison with conditions of alternative confinement as described in USSG §5C1.1. Non-prison sentences include either probation alone or probation with conditions of confinement. Descriptions of variables used in this figure are provided in Appendix A.

<b>Guideline Application</b>
Garaciiiic rippiication
Garaciii e rippii cation
Garaciii e 1 ippii eacioi

 $\begin{tabular}{l} Table 17 \\ OFFENDERS SENTENCED UNDER EACH CHAPTER TWO GUIDELINE$^1 \\ Fiscal Year 2017 \end{tabular}$ 

	As Prim Guideli	•	As Ar Guidel			As Prima Guidelin		As Any Guideli	
Guideline	N	%	N	%	Guideline	N	%	N	%
§2A1.1	245	0.4	268	0.4	§2D1.10	5	0.0	5	0.0
§2A1.2	46	0.1	53	0.1	§2D1.11	22	0.0	24	0.0
§2A1.3	30	0.0	34	0.0	§2D1.12	5	0.0	6	0.0
§2A1.4	43	0.1	44	0.1	§2D1.13	1	0.0	1	0.0
§2A1.5	49	0.1	76	0.1	§2D1.14	0	0.0	0	0.0
§2A2.1	130	0.2	215	0.3	§2D2.1	213	0.3	238	0.3
§2A2.2	383	0.6	461	0.7	§2D2.2	56	0.1	62	0.1
§2A2.3	105	0.2	131	0.2	§2D2.3	0	0.0	0	0.0
§2A2.4	166	0.3	188	0.3	§2D3.1	2	0.0	2	0.0
§2A3.1	133	0.2	139	0.2	§2D3.2	0	0.0	0	0.0
§2A3.2 §2A3.3	28	0.0	33	0.0	§2D3.3 §2D3.4	0	0.0	0	0.0
§2A3.3 §2A3.4	6 38	0.0	6 76	0.0	§2D3.4 §2D3.5	0	0.0	0	0.0
§2A3.4 §2A3.5	384	0.1	396	0.1	§2D3.5 §2E1.1	68	0.0	485	0.0
§2A3.3 §2A4.1	111	0.0	137	0.0	§2E1.1 §2E1.2	1	0.0	161	0.7
§2A4.1 §2A4.2	1	0.2	137	0.0	§2E1.2 §2E1.3	0	0.0	103	0.2
§2A5.1	0	0.0	0	0.0	§2E1.3 §2E1.4	11	0.0	42	0.1
§2A5.2	20	0.0	24	0.0	§2E1.5	0	0.0	0	0.0
§2A5.3	0	0.0	1	0.0	§2E2.1	14	0.0	20	0.0
§2A6.1	116	0.2	125	0.2	§2E3.1	65	0.1	84	0.1
§2A6.2	43	0.1	52	0.1	§2E3.2	0	0.0	0	0.0
§2B1.1	6,358	10.1	6,997	9.9	§2E3.3	0	0.0	0	0.0
§2B1.2	0	0.0	0	0.0	§2E4.1	29	0.0	30	0.0
§2B1.3	0	0.0	0	0.0	§2E5.1	6	0.0	8	0.0
§2B1.4	11	0.0	12	0.0	§2E5.2	0	0.0	0	0.0
§2B1.5	17	0.0	18	0.0	§2E5.3	2	0.0	11	0.0
§2B1.6 <sup>2</sup>					§2E5.4	0	0.0	0	0.0
§2B2.1	60	0.1	78	0.1	§2E5.5	0	0.0	0	0.0
§2B2.2	0	0.0	0	0.0	§2E5.6	0	0.0	0	0.0
§2B2.3	5	0.0	6	0.0	§2F1.1	6	0.0	6	0.0
§2B3.1	1,544	2.5	1,695	2.4	§2F1.2	0	0.0	0	0.0
§2B3.2	41	0.1	74	0.1	§2G1.1	72	0.1	116	0.2
§2B3.3	6	0.0	10	0.0	§2G1.2	0	0.0	0	0.0
§2B4.1	107	0.2	108	0.2	§2G1.3	403	0.6	495	0.7
§2B5.1	238	0.4	249	0.4	§2G2.1	462	0.7	493	0.7
§2B5.2	0	0.0	0	0.0	§2G2.2	1,403	2.2	1,552	2.2
§2B5.3	82	0.1	84	0.1	§2G2.3	0	0.0	0	0.0
§2B5.4	0	0.0	0	0.0	§2G2.4	0	0.0	0	0.0
§2B6.1 §2C1.1	4 205	0.0 0.3	4 233	0.0 0.3	§2G2.5 §2G2.6	0 9	0.0	0 9	0.0
§2C1.1 §2C1.2	13	0.3	233 14	0.3	§2G2.6 §2G3.1	26	0.0	37	0.0
§2C1.2 §2C1.3	3	0.0	5	0.0	§2G3.1 §2G3.2	0	0.0	0	0.0
§2C1.4	0	0.0	0	0.0	§2G3.2 §2H1.1	54	0.0	70	0.0
§2C1.5	0	0.0	0	0.0	§2H1.1	0	0.0	0	0.0
§2C1.6	0	0.0	0	0.0	§2H1.3	0	0.0	0	0.0
§2C1.7	0	0.0	0	0.0	§2H1.4	0	0.0	0	0.0
§2C1.8	6	0.0	6	0.0	§2H1.5	0	0.0	0	0.0
§2D1.1	19,223	30.6	20,434	28.9	§2H2.1	4	0.0	4	0.0
§2D1.2	287	0.5	293	0.4	§2H3.1	7	0.0	7	0.0
§2D1.3	0	0.0	0	0.0	§2H3.2	0	0.0	0	0.0
§2D1.4	0	0.0	0	0.0	§2H3.3	2	0.0	10	0.0
§2D1.5	3	0.0	3	0.0	§2H4.1	11	0.0	11	0.0
§2D1.6	0	0.0	275	0.4	§2H4.2	0	0.0	0	0.0
§2D1.7	2	0.0	7	0.0	§2J1.1	0	0.0	22	0.0
§2D1.8	24	0.0	71	0.1	§2J1.2	130	0.2	205	0.3
§2D1.9	0	0.0	0	0.0	§2J1.3	36	0.1	54	0.1

Table 17 (cont.)

	As Prim Guideli		As An Guideli			As Prima Guideli		As A Guide	
Guideline	N	%	N	%	Guideline	N	%	N	%
§2J1.4	7	0.0	16	0.0	§2M6.1	5	0.0	5	0.0
§2J1.5	1	0.0	1	0.0	§2M6.2	1	0.0	1	0.0
<b>§2J1.6</b>	40	0.1	49	0.1	§2N1.1	8	0.0	8	0.0
§2J1.7	0	0.0	0	0.0	§2N1.2	0	0.0	0	0.0
§2J1.8	0	0.0	0	0.0	§2N1.3	0	0.0	0	0.0
§2J1.9	0	0.0	0	0.0	§2N2.1	28	0.0	85	0.1
§2K1.1	1	0.0	1	0.0	§2N3.1	0	0.0	1	0.0
§2K1.2	0	0.0	0	0.0	§2P1.1	321	0.5	338	0.5
§2K1.3	30	0.0	35	0.0	§2P1.2	133	0.2	147	0.2
§2K1.4	53	0.1	62	0.1	§2P1.3	1	0.0	1	0.0
§2K1.5	1	0.0	1	0.0	§2P1.4	0	0.0	0	0.0
§2K1.6	1	0.0	1	0.0	§2Q1.1	0	0.0	0	0.0
§2K1.7	0	0.0	0	0.0	§2Q1.2	22	0.0	24	0.0
§2K2.1	6,366	10.1	6,733	9.5	§2Q1.3	34	0.1	37	0.1
§2K2.2	0	0.0	0	0.0	§2Q1.4	0	0.0	0	0.0
§2K2.3	0	0.0	0	0.0	§2Q1.5	0	0.0	0	0.0
§2K2.4 <sup>3</sup>					§2Q1.6	0	0.0	0	0.0
§2K2.5	12	0.0	13	0.0	§2Q2.1	63	0.1	65	0.1
§2K2.6	3	0.0	3	0.0	§2Q2.2	0	0.0	0	0.0
§2K3.1	0	0.0	0	0.0	§2R1.1	26	0.0	26	0.0
§2K3.2	0	0.0	0	0.0	§2S1.1	1,086	1.7	1,134	1.6
§2L1.1	2,765	4.4	2,815	4.0	§2S1.2	0	0.0	0	0.0
§2L1.2	15,895	25.3	16,112	22.8	§2S1.3	174	0.3	188	0.3
§2L1.3	0	0.0	0	0.0	§2S1.4	0	0.0	0	0.0
§2L2.1	153	0.2	163	0.2	§2T1.1	437	0.7	524	0.7
§2L2.2	691	1.1	724	1.0	§2T1.2	0	0.0	0	0.0
§2L2.3	0	0.0	0	0.0	§2T1.3	0	0.0	0	0.0
§2L2.4	0	0.0	0	0.0	§2T1.4	161	0.3	165	0.2
§2L2.5	0	0.0	0	0.0	§2T1.5	0	0.0	0	0.0
§2M1.1	0	0.0	0	0.0	§2T1.6	47	0.1	55	0.1
§2M2.1 §2M2.2	0	0.0	0	0.0	§2T1.7 §2T1.8	0	0.0	0	0.0
-	0	0.0	0	0.0		0	0.0	0	0.0
§2M2.3		0.0		0.0	§2T1.9 §2T2.1	3 2	0.0	42 2	0.1
§2M2.4	0		0	0.0	§212.1 §2T2.2	0	0.0	0	0.0
§2M3.1 §2M3.2	0	0.0	0	0.0	§212.2 §2T3.1	6	0.0	19	0.0
§2M3.2 §2M3.3	1	0.0	1	0.0	§2T3.1 §2T3.2	0	0.0	0	0.0
§2M3.4	0	0.0	0	0.0	§213.2 §2T4.1	0	0.0	0	0.0
§2M3.5	0	0.0	0	0.0	§214.1 §2X1.1	15	0.0	2,639	3.7
§2M3.6	0	0.0	0	0.0	§2X1.1 §2X2.1	0	0.0	23	0.0
§2M3.7	0	0.0	0	0.0	§2X3.1	99	0.2	117	0.0
§2M3.8	0	0.0	0	0.0	§2X4.1	306	0.5	309	0.4
§2M3.9	0	0.0	0	0.0	§2X5.1	0	0.0	65	0.4
§2M4.1	0	0.0	0	0.0	§2X5.1 §2X5.2	169	0.3	171	0.1
§2M5.1	19	0.0	20	0.0	§2X6.1	0	0.0	0	0.0
§2M5.2	108	0.0	114	0.0	§2X7.1	1	0.0	1	0.0
§2M5.3	21	0.2	24	0.0	§2X7.1 §2X7.2	0	0.0	0	0.0
3-1.12.0	21	J.0	2.	3.0	Total number				70,589

70,589

Number of cases with at least one guideline applied:

62,757

<sup>&</sup>lt;sup>1</sup> Of the 66,873 cases, 4,116 were excluded due to missing guideline applied. The total for any guideline can exceed that for primary guideline because several guidelines may be applied in a case, but only one primary guideline. For the 'As Any Guideline' section, each unique guideline is only counted once in a case. Descriptions of variables used in this table are provided in Appendix A.

<sup>&</sup>lt;sup>2</sup> In 1,069 cases, the defendant was convicted of one or more counts of violating 18 U.S.C. § 1028A. By statute, the punishment for this crime must be served consecutively to any other punishment, therefore, in these 1,069 cases the conviction for this crime did not affect the guideline calculation for the underlying offense.

<sup>&</sup>lt;sup>3</sup> In 2,108 cases, the defendant was convicted of one or more counts of violating 18 U.S.C. § 924(c). By statute, the punishment for this crime must be served consecutively to any other punishment, therefore, in these 2,108 cases the conviction for this crime did not affect the guideline calculation for the underlying offense.

VICTIM-RELATED	N	%
Vulnerable Victim (§3A1.1)		
Vulnerable victim involved	363	0.6
No vulnerable victim involved	61,498	99.3
Hate crime	19	0.0
Vulnerable victim involved and large number of victims	26	0.0
Vulnerable victim involved and hate crime	1	0.0
Vulnerable victim involved, hate crime, and large number of victims	0	0.0
Official Victim (§3A1.2)		
Official victim involved	23	0.0
Offense against person or involved substantial risk of serious bodily injury	169	0.3
No official victim involved	61,715	99.7
Restraint of Victim (§3A1.3)		
Offense involved restraint of victim	82	0.1
Offense did not involve restraint of victim	61,825	99.9
Terrorism (§3A1.4)		
Offense involved a federal crime of terrorism	39	0.1
Offense did not involve a federal crime of terrorism	61,861	99.9
Offense committed before adjustment added to guidelines	7	0.0
Serious Human Rights Offense (§3A1.5)		
Offender convicted of a serious human rights offense	0	0.0
Offender was not convicted of a serious human rights offense	61,805	99.8
Offense committed before adjustment added to guidelines	102	0.2
VICTIM-RELATED TOTAL	61,907	100.0
ROLE IN THE OFFENSE	N	%
Aggravating Role (§3B1.1)		
Organizer or leader	960	1.6
Manager or supervisor	771	1.2
Lesser organizer, leader, manager, or supervisor	1,187	1.9
No aggravating role	58,989	95.3
Mitigating Role (§3B1.2)		
Minimal participant	935	1.5
Less than minor role but not minimal	349	0.6
Minor participant	3,764	6.1
No mitigating role	56,859	91.8
Abuse of Position of Trust or Use of Special Skill (§3B1.3)		
Offender abused position of trust or used special skill	1,480	2.4
Offender did not abuse position of trust or use special skill	60,427	97.6

#### Table 18 (cont.)

Use of a Minor to Commit a Crime (§3B1.4)		
Offender used a minor	177	0.3
Offender did not use a minor	61,723	99.7
Offense committed before adjustment added to guidelines	7	0.0
Use of Body Armor to Commit a Crime (§3B1.5)		
Offender used body armor (+2)	5	0.0
Offender used body armor (+4)	6	0.0
Offender did not use body armor	61,880	100.0
Offense committed before adjustment added to guidelines	16	0.0
ROLE IN THE OFFENSE TOTAL	61,907	100.0
OBSTRUCTION	N	%
Obstruction of Justice (§3C1.1) <sup>2</sup>		
Offender obstructed justice	1,319	2.1
Offender did not obstruct justice	60,588	97.9
Reckless Endangerment During Flight (§3C1.2)		
Offense involved reckless endangerment during flight	573	0.9
Offense did not involve reckless endangerment during flight	61,334	99.1
Offense committed before adjustment added to guidelines	0	0.0
Commission of Offense While on Release (§3C1.3)		
Offense involved commission of offense while on release	80	0.1
Offense did not involve commission of offense while on release	61,807	99.8
Offense committed before adjustment added to guidelines	20	0.0
False Registration of Domain Name (§3C1.4)		
Offense involved false registration of domain name	2	0.0
Offense did not involve false registration of domain name	61,885	100.0
Offense committed before adjustment added to guidelines	20	0.0
OBSTRUCTION TOTAL	61,907	100.0
ACCEPTANCE OF RESPONSIBILITY	N	%
Acceptance of Responsibility (§3E1.1)		
Offender accepted responsibility (-3)	37,576	60.7
Offender accepted responsibility (-2)	21,710	35.1
Offender did not accept responsibility	2,630	4.2
ACCEPTANCE OF RESPONSIBILITY TOTAL	61,916	100.0

Of the 66,873 cases, the Commission received complete guideline application information for 61,917 cases. Of these, ten cases were excluded from the calculations due to missing Chapter Three adjustment information on vulnerable victim, official victim, restraint of victim, terrorism, human rights, aggravating role, mitigating role, abuse of position, use of minor, use of body armor, obstruction of justice, reckless endangerment, commission of offense while on release, false registration of domain name, and one case due to missing information on acceptance of responsibility. Descriptions of each guideline adjustment can be found in USSG Chapter Three.

<sup>&</sup>lt;sup>2</sup> When an offender uses computer encryption during the commission of an offense or to avoid detection, it may result in the application of the Obstruction of Justice adjustment. This year, five cases involved encryption or scrambling technology and of those, zero also received an enhancement under §3C1.1.

Table 19
OFFENDERS RECEIVING ACCEPTANCE OF RESPONSIBILITY REDUCTIONS
IN EACH PRIMARY OFFENSE CATEGORY<sup>1</sup>
Fiscal Year 2017

		3-LEVE ADJUSTM		2-LEVE ADJUSTM		NO ACCEPT ADJUSTM	
PRIMARY OFFENSE	TOTAL	N	%	N	%	N	%
TOTAL	61,916	37,576	60.7	21,710	35.1	2,630	4.2
Murder	70	53	75.7	1	1.4	16	22.9
Manslaughter	62	57	91.9	2	3.2	3	4.8
Kidnapping/Hostage Taking	61	51	83.6	2	3.3	8	13.1
Sexual Abuse	637	533	83.7	34	5.3	70	11.0
Assault	685	395	57.7	247	36.1	43	6.3
Robbery	631	580	91.9	22	3.5	29	4.6
Arson	40	33	82.5	4	10.0	3	7.5
Drugs - Trafficking	18,688	16,460	88.1	1,502	8.0	726	3.9
<b>Drugs - Communication Facility</b>	255	177	69.4	63	24.7	15	5.9
<b>Drugs - Simple Possession</b>	193	2	1.0	175	90.7	16	8.3
Firearms	7,639	5,915	77.4	1,266	16.6	458	6.0
Burglary/B&E	31	15	48.4	15	48.4	1	3.2
Auto Theft	59	43	72.9	13	22.0	3	5.1
Larceny	662	201	30.4	423	63.9	38	5.7
Fraud	5,565	3,146	56.5	1,900	34.1	519	9.3
Embezzlement	353	108	30.6	219	62.0	26	7.4
Forgery/Counterfeiting	367	117	31.9	223	60.8	27	7.4
Bribery	153	119	77.8	19	12.4	15	9.8
Tax	419	320	76.4	64	15.3	35	8.4
Money Laundering	655	502	76.6	111	16.9	42	6.4
Racketeering/Extortion	913	786	86.1	38	4.2	89	9.7
Gambling/Lottery	47	3	6.4	43	91.5	1	2.1
Civil Rights	54	33	61.1	13	24.1	8	14.8
Immigration	19,210	5,350	27.9	13,654	71.1	206	1.1
Child Pornography	1,786	1,675	93.8	31	1.7	80	4.5
Prison Offenses	457	10	2.2	440	96.3	7	1.5
Administration of Justice Offenses	1,004	452	45.0	494	49.2	58	5.8
Environmental/Wildlife	81	29	35.8	48	59.3	4	4.9
National Defense	84	63	75.0	11	13.1	10	11.9
Antitrust	30	5	16.7	19	63.3	6	20.0
Food & Drug	71	29	40.8	42	59.2	0	0.0
Other Miscellaneous Offenses	954	314	32.9	572	60.0	68	7.1

Of the 66,873 cases, the Commission received complete guideline application information for 61,917 cases. Of these, one was excluded due to missing information on acceptance of responsibility. Descriptions of variables used in this table are provided in Appendix A. The acceptance of responsibility adjustment can be found in USSG §3E1.1.

Table 20

### OFFENDERS RECEIVING CHAPTER FOUR CRIMINAL HISTORY POINTS<sup>1</sup> Fiscal Year 2017

Greater Than 13 Months (§4A1.1(a))         N         %           0         41,259         66.6           1         10,559         17.1           2         5,513         8.9           3 or more         4,586         7.4           TOTAL         61,917         100.0           Missing         0            Number of Prior Countable Sentences of 60 Days or Greater (§4A1.1(b))         N         %           0         44,416         71.7         1         10,032         16.2         2         4,258         6.9         3         3 or more         3,211         5.2         5.2         10.0         3         5.6         6.9         3         5.0         6.9         3         5.0         6.9         3         5.0         6.9         9         6.0          8         6.9         3         5.0         6.9         9          8         6.9         3         5.0         6.9         9          8         6.9         3         5.0         6.9         9          8         6.9         3         5.0         6.9         1         1         1.3         7.1         1.0         0 <th>Number of Prior Countable Sentences</th> <th></th> <th></th>	Number of Prior Countable Sentences		
1	Greater Than 13 Months (§4A1.1(a))		%
2   5,513   8.9   3 or more	0	41,259	66.6
3 or more	1	10,559	17.1
TOTAL         61,917         100.0           Missing         0            Number of Prior Countable Sentences of 60 Days or Greater (§4A1.1(b))         N         %           0         44,416         71.7           1         10,032         16.2           2         4,258         6.9           3 or more         3,211         5.2           TOTAL         61,917         100.0           Missing         0         -           0         35,063         56.6           1         13,718         22.2           2         6,526         10.5           3 or more         6,610         10.7           TOTAL         61,917         100.0           Missing         0         -           2         6,526         10.5           3 or more         6,610         10.7           TOTAL         61,917         100.0           Missing         0         -           Commission of Offense While Under         N         %           Commission of Offense While Under         N         %           Additional points given for commission of instant offense while under         15,344         24.8	2	5,513	8.9
Mumber of Prior Countable Sentences of 60 Days or Greater (§4A1.1(b))         N         %           0         44,416         71.7           1         10,032         16.2           2         4,258         6.9           3 or more         3,211         5.2           TOTAL         61,917         100.0           Missing         0            Number of Prior Countable Sentences of Less Than 60 Days (§4A1.1(c))         N         %           0         35,063         56.6           1         13,718         22.2           2         6,526         10.5           3 or more         6,610         10.7           TOTAL         61,917         100.0           Missing         0         -           Commission of Offense While Under         10.0         -           Commission of Offense While Under         15,344         24.8           Additional points given for commission of instant offense while under criminal justice Sentence (§4A1.1(d))         N         %           Additional criminal history points given         46,573         75.2           TOTAL         61,917         100.0           Missing         0         -           Commissi	3 or more	4,586	7.4
Number of Prior Countable Sentences         N         %           6 60 Days or Greater (§4A1.1(b))         N         %           1         10,032         16.2           2         4,258         6.9           3 or more         3,211         5.2           TOTAL         61,917         100.0           Missing         0            Number of Prior Countable Sentences         8         6           of Less Than 60 Days (§4A1.1(c))         N         %           0         35,063         56.6           1         13,718         22.2           2         6,526         10.5           3 or more         6,610         10.7           TOTAL         61,917         100.0           Missing         0         -           Commission of Offense While Under         1         15,344         24.8           Additional points given for commission of instant offense while under criminal justice Sentence (§4A1.1(d))         N         %           Additional points given for commission of instant offense while under criminal justice sentence         15,344         24.8           TOTAL         61,917         100.0         10.0         10.0           Missing	TOTAL	61,917	100.0
of 60 Days or Greater (§4A1.1(b))         N         %           0         44,416         71.7           1         10,032         16.2           2         4,258         6.9           3 or more         3,211         5.2           TOTAL         61,917         100.0           Missing         0            Number of Prior Countable Sentences of Less Than 60 Days (§4A1.1(c))         N         %           0         35,063         56.6           1         13,718         22.2           2         6,526         10.5           3 or more         6,610         10.7           TOTAL         61,917         100.0           Missing         0            Commission of Offense While Under Criminal Justice Sentence (§4A1.1(d))         N         %           Additional points given for commission of instant offense while under criminal justice sentence         15,344         24.8           TOTAL         61,917         100.0           Missing         0            Commission of a Prior Crime of Violence Missing         61,917         100.0           No additional criminal history points given for prior sentences resulting from a crime of violence that did not receive	Missing	0	
0         44,416         71.7           1         10,032         16.2           2         4,258         6.9           3 or more         3,211         5.2           TOTAL         61,917         100.0           Missing         0            Number of Prior Countable Sentences of Less Than 60 Days (§4A1.1(c))         N         %           0         35,063         56.6           1         13,718         22.2           2         6,526         10.5           3 or more         6,610         10.7           TOTAL         61,917         100.0           Missing         0            Commission of Offense While Under Criminal Justice Sentence (§4A1.1(d))         N         %           Additional points given for commission of instant offense while under criminal justice sentence         15,344         24.8           No additional criminal history points given         46,573         75.2           TOTAL         61,917         100.0           Missing         0            Commission of a Prior Crime of Violence         N         %           Not Receiving Points Under (a), (b), or (c) (§4A1.1(e)         N         %			
1         10,032         16.2           2         4,258         6.9           3 or more         3,211         5.2           TOTAL         61,917         100.0           Missing         0            Number of Prior Countable Sentences         5         10            O         35,063         56.6         56.6         1         13,718         22.2         2         6,526         10.5         3         10.7         100.0         10.7         100.0         10.7         100.0         10.7         100.0          10.0           10.0           10.0           10.0           10.0 <td< td=""><td></td><td></td><td></td></td<>			
2       4,258       6.9         3 or more       3,211       5.2         TOTAL       61,917       100.0         Missing       0          Number of Prior Countable Sentences         of Less Than 60 Days (§4A1.1(c))       N       %         0       35,063       56.6         1       13,718       22.2         2       6,526       10.5         3 or more       6,610       10.7         TOTAL       61,917       100.0         Missing       0          Commission of Offense While Under       N       %         Criminal Justice Sentence (§4A1.1(d))       N       %         Additional points given for commission of instant offense while under criminal justice sentence       15,344       24.8         TOTAL       61,917       100.0          No additional criminal history points given       46,573       75.2         TOTAL       61,917       100.0          Not Receiving Points Under (a), (b), or (c) (§4A1.1(e))       N       %         Additional points given for prior sentences resulting from a crime of violence that did not receive any points under (a), (b), or (c)       451       0.7         No			
3 or more         3,211         5.2           TOTAL         61,917         100.0           Missing         0            Number of Prior Countable Sentences of Less Than 60 Days (§4A1.1(c))         N         %           0         35,063         56.6           1         13,718         22.2           2         6,526         10.5           3 or more         6,610         10.7           TOTAL         61,917         100.0           Missing         0            Commission of Offense While Under Criminal Justice Sentence (§4A1.1(d))         N         %           Additional points given for commission of instant offense while under criminal justice sentence         15,344         24.8           No additional criminal history points given         46,573         75.2           TOTAL         61,917         100.0           Missing         0            Commission of a Prior Crime of Violence         N         %           Not Receiving Points Under (a), (b), or (c) (§4A1.1(e))         N         %           Additional points given for prior sentences resulting from a crime of violence that did not receive any points under (a), (b), or (c)         N         %           No additional criminal history			16.2
TOTAL         61,917         100.0           Missing         0            Number of Prior Countable Sentences of Less Than 60 Days (§4A1.1(c))         N         %           0         35,063         56.6           1         13,718         22.2           2         6,526         10.5           3 or more         6,610         10.7           TOTAL         61,917         100.0           Missing         0            Commission of Offense While Under Criminal Justice Sentence (§4A1.1(d))         N         %           Additional points given for commission of instant offense while under criminal justice sentence         15,344         24.8           No additional criminal history points given         46,573         75.2           TOTAL         61,917         100.0           Missing         0            Commission of a Prior Crime of Violence         N         %           Not Receiving Points Under (a), (b), or (c) (§4A1.1(e))         N         %           Additional points given for prior sentences resulting from a crime of violence that did not receive any points under (a), (b), or (c)         451         0.7           No additional criminal history points given         61,466         99.3	2	4,258	6.9
Missing         0            Number of Prior Countable Sentences of Less Than 60 Days (§4A1.1(c))         N         %           0         35,063         56.6           1         13,718         22.2           2         6,526         10.5           3 or more         6,610         10.7           TOTAL         61,917         100.0           Missing         0            Commission of Offense While Under         N         %           Criminal Justice Sentence (§4A1.1(d))         N         %           Additional points given for commission of instant offense while under criminal justice sentence         15,344         24.8           No additional points given for commission of instant offense while under criminal justice sentence         46,573         75.2           TOTAL         61,917         100.0           Missing         0            Commission of a Prior Crime of Violence         N         %           Not Receiving Points Under (a), (b), or (c) (§4A1.1(e))         N         %           Additional points given for prior sentences resulting from a crime of violence that did not receive any points under (a), (b), or (c)         451         0.7           No additional criminal history points given         61,466	3 or more	3,211	5.2
Number of Prior Countable Sentences of Less Than 60 Days (\$4A1.1(c))         N         %           0         35,063         56.6           1         13,718         22.2           2         6,526         10.5           3 or more         6,610         10.7           TOTAL         61,917         100.0           Missing         0            Commission of Offense While Under         N         %           Criminal Justice Sentence (§4A1.1(d))         N         %           Additional points given for commission of instant offense while under criminal justice sentence         15,344         24.8           No additional criminal history points given         46,573         75.2           TOTAL         61,917         100.0           Missing         0            Commission of a Prior Crime of Violence         N         %           Not Receiving Points Under (a), (b), or (c) (§4A1.1(e))         N         %           Additional points given for prior sentences resulting from a crime of violence that did not receive any points under (a), (b), or (c)         451         0.7           No additional criminal history points given         61,466         99.3           TOTAL         61,917         100.0	TOTAL	61,917	100.0
of Less Than 60 Days (§4A1.1(c))         N         %           0         35,063         56.6           1         13,718         22.2           2         6,526         10.5           3 or more         6,610         10.7           TOTAL         61,917         100.0           Missing         0            Commission of Offense While Under         Value         No.2           Criminal Justice Sentence (§4A1.1(d))         N         %           Additional points given for commission of instant offense while under criminal justice sentence         15,344         24.8           No additional criminal history points given         46,573         75.2           TOTAL         61,917         100.0           Missing         0            Commission of a Prior Crime of Violence         N         %           Not Receiving Points Under (a), (b), or (c) (§4A1.1(e))         N         %           Additional points given for prior sentences resulting from a crime of violence that did not receive any points under (a), (b), or (c)         And the did not receive any points under (a), (b), or (c)           No additional criminal history points given         61,466         99.3           TOTAL         61,917         100.0	Missing	0	
0       35,063       56.6         1       13,718       22.2         2       6,526       10.5         3 or more       6,610       10.7         TOTAL       61,917       100.0         Missing       0          Commission of Offense While Under Criminal Justice Sentence (§4A1.1(d))       N       %         Additional points given for commission of instant offense while under criminal justice sentence       15,344       24.8         No additional criminal history points given       46,573       75.2         TOTAL       61,917       100.0         Missing       0          Commission of a Prior Crime of Violence       N       %         Not Receiving Points Under (a), (b), or (c) (§4A1.1(e))       N       %         Additional points given for prior sentences resulting from a crime of violence that did not receive any points under (a), (b), or (c)       451       0.7         No additional criminal history points given       61,466       99.3         TOTAL       61,917       100.0			
1       13,718       22.2         2       6,526       10.5         3 or more       6,610       10.7         TOTAL       61,917       100.0         Missing       0          Commission of Offense While Under       N       %         Criminal Justice Sentence (§4A1.1(d))       N       %         Additional points given for commission of instant offense while under criminal justice sentence       15,344       24.8         No additional criminal history points given       46,573       75.2         TOTAL       61,917       100.0         Missing       0          Commission of a Prior Crime of Violence       N       %         Not Receiving Points Under (a), (b), or (c) (§4A1.1(e))       N       %         Additional points given for prior sentences resulting from a crime of violence that did not receive any points under (a), (b), or (c)       451       0.7         No additional criminal history points given       61,466       99.3         TOTAL       61,917       100.0			
2       6,526       10.5         3 or more       6,610       10.7         TOTAL       61,917       100.0         Missing       0          Commission of Offense While Under       N       %         Criminal Justice Sentence (§4A1.1(d))       N       %         Additional points given for commission of instant offense while under criminal justice sentence       15,344       24.8         No additional criminal history points given       46,573       75.2         TOTAL       61,917       100.0         Missing       0          Commission of a Prior Crime of Violence       Violence of the did not receive any points under (a), (b), or (c)       N       %         Additional points given for prior sentences resulting from a crime of violence that did not receive any points under (a), (b), or (c)       451       0.7         No additional criminal history points given       61,466       99.3         TOTAL       61,917       100.0			
3 or more       6,610       10.7         TOTAL       61,917       100.0         Missing       0          Commission of Offense While Under Criminal Justice Sentence (§4A1.1(d))       N       %         Additional points given for commission of instant offense while under criminal justice sentence       15,344       24.8         No additional criminal history points given       46,573       75.2         TOTAL       61,917       100.0         Missing       0          Commission of a Prior Crime of Violence Not Receiving Points Under (a), (b), or (c) (§4A1.1(e))       N       %         Additional points given for prior sentences resulting from a crime of violence that did not receive any points under (a), (b), or (c)       451       0.7         No additional criminal history points given       61,466       99.3         TOTAL       61,917       100.0			
TOTAL Missing  Commission of Offense While Under Criminal Justice Sentence (§4A1.1(d))  Additional points given for commission of instant offense while under criminal justice sentence No additional criminal history points given  TOTAL Missing  Commission of a Prior Crime of Violence Not Receiving Points Under (a), (b), or (c) (§4A1.1(e))  Additional points given for prior sentences resulting from a crime of violence that did not receive any points under (a), (b), or (c)  No additional criminal history points given  61,466  99.3  TOTAL 61,917 100.0	2	6,526	10.5
Missing0Commission of Offense While Under Criminal Justice Sentence (§4A1.1(d))N%Additional points given for commission of instant offense while under criminal justice sentence15,34424.8No additional criminal history points given46,57375.2TOTAL61,917100.0Missing0Commission of a Prior Crime of Violence Not Receiving Points Under (a), (b), or (c) (§4A1.1(e))N%Additional points given for prior sentences resulting from a crime of violence that did not receive any points under (a), (b), or (c)4510.7No additional criminal history points given61,46699.3TOTAL61,917100.0	3 or more	6,610	10.7
Commission of Offense While Under Criminal Justice Sentence (§4A1.1(d))N%Additional points given for commission of instant offense while under criminal justice sentence15,34424.8No additional criminal history points given46,57375.2TOTAL61,917100.0Missing0Commission of a Prior Crime of Violence Not Receiving Points Under (a), (b), or (c) (§4A1.1(e))N%Additional points given for prior sentences resulting from a crime of violence that did not receive any points under (a), (b), or (c)4510.7No additional criminal history points given61,46699.3TOTAL61,917100.0	TOTAL	61,917	100.0
Criminal Justice Sentence (§4A1.1(d))N%Additional points given for commission of instant offense while under criminal justice sentence15,34424.8No additional criminal history points given46,57375.2TOTAL61,917100.0Missing0Commission of a Prior Crime of Violence Not Receiving Points Under (a), (b), or (c) (§4A1.1(e))N%Additional points given for prior sentences resulting from a crime of violence that did not receive any points under (a), (b), or (c)4510.7No additional criminal history points given61,46699.3TOTAL61,917100.0	Missing	0	
Additional points given for commission of instant offense while under criminal justice sentence  No additional criminal history points given  TOTAL  Missing  Commission of a Prior Crime of Violence  Not Receiving Points Under (a), (b), or (c) (§4A1.1(e))  Additional points given for prior sentences resulting from a crime of violence that did not receive any points under (a), (b), or (c)  No additional criminal history points given  TOTAL  61,917  100.0			
criminal justice sentence  No additional criminal history points given  TOTAL  Missing  Commission of a Prior Crime of Violence  Not Receiving Points Under (a), (b), or (c) (§4A1.1(e))  Additional points given for prior sentences resulting from a crime of violence that did not receive any points under (a), (b), or (c)  No additional criminal history points given  TOTAL  100.0		N	%
TOTAL Missing  Commission of a Prior Crime of Violence Not Receiving Points Under (a), (b), or (c) (§4A1.1(e))  Additional points given for prior sentences resulting from a crime of violence that did not receive any points under (a), (b), or (c)  No additional criminal history points given  TOTAL  61,917 100.0  61,466 99.3  TOTAL		15,344	24.8
Missing 0  Commission of a Prior Crime of Violence  Not Receiving Points Under (a), (b), or (c) (§4A1.1(e))  Additional points given for prior sentences resulting from a crime of violence that did not receive any points under (a), (b), or (c)  No additional criminal history points given 61,466 99.3  TOTAL 61,917 100.0	No additional criminal history points given	46,573	75.2
Commission of a Prior Crime of Violence Not Receiving Points Under (a), (b), or (c) (§4A1.1(e))  Additional points given for prior sentences resulting from a crime of violence that did not receive any points under (a), (b), or (c)  No additional criminal history points given  TOTAL  No 451  61,466  99.3  100.0	TOTAL	61,917	100.0
Not Receiving Points Under (a), (b), or (c) (§4A1.1(e))N%Additional points given for prior sentences resulting from a crime of violence that did not receive any points under (a), (b), or (c)4510.7No additional criminal history points given61,46699.3TOTAL61,917100.0	Missing	0	
Additional points given for prior sentences resulting from a crime of violence that did not receive any points under (a), (b), or (c)  No additional criminal history points given  TOTAL  451  0.7  61,466  99.3  TOTAL  61,917  100.0		N	%
No additional criminal history points given 61,466 99.3 TOTAL 61,917 100.0	Additional points given for prior sentences resulting from a crime of		
TOTAL 61,917 100.0	• •	61.466	99.3
<i>'</i>			
	Missing	0	

Table 20 (cont.)

<b>Total Criminal History Points</b>	N	%
0	21,773	35.2
1	5,053	8.2
2	3,313	5.4
3	5,484	8.9
4	3,524	5.7
5	3,773	6.1
6	3,594	5.8
7	2,147	3.5
8	2,614	4.2
9	1,914	3.1
10	1,401	2.3
11	1,439	2.3
12	1,171	1.9
13 or more	4,717	7.6
TOTAL	61,917	100.0
Missing	0	
Career Offender (§4B1.1)	N	%
Offender found to be career offender	1,593	2.6
Offender found not to be career offender	60,324	97.4
TOTAL	61,917	100.0
Missing	0	
Armed Career Criminal (§4B1.4)	N	%
Offender found to be armed career criminal	276	0.4
Offender found not to be armed career criminal	61,641	99.6
Offense committed before adjustment was added to guidelines	0	0.0
TOTAL	61,917	100.0
Missing	0	
Repeat and Dangerous Sex Offender Against Minors (§4B1.5)	N	%
Offender found to be a repeat and dangerous sex offender against minors	338	0.5
Offender found not to be a repeat and dangerous sex offender against minors	61,565	99.4
Offense committed before adjustment was added to guidelines	14	0.0
TOTAL	61,917	100.0
Missing	0	

Of the 66,873 cases, the Commission received complete guideline application information for 61,917 cases. Descriptions of each guideline adjustment can be found in USSG Chapter Four.

 $\begin{tabular}{ll} Table~21\\ OFFENDERS~IN~EACH~OFFENSE~LEVEL~AND~CRIMINAL~HISTORY~CATEGORY$^1\\ Fiscal~Year~2017\\ \end{tabular}$ 

		TOTAL			CRIMIN	NAL HISTO	RY CATEO	GORY	
OFFENSE LEVEL	N	%	Cumulative %	I	П	III	IV	$\mathbf{v}$	VI
1	2	0.0	0.0	2	0	0	0	0	0
2	164	0.3	0.3	114	14	11	11	6	8
3	13	0.0	0.3	11	0	1	1	0	0
4	783	1.3	1.6	461	96	87	50	45	44
5	95	0.2	1.7	50	10	10	8	6	11
6	6,263	10.1	11.8	4,179	1,158	675	152	49	50
7	456	0.7	12.6	132	29	60	96	55	84
8	1,369	2.2	14.8	773	201	233	73	55	34
9	251	0.4	15.2	127	30	39	24	13	18
10	7,586	12.3	27.4	1,686	1,769	2,125	1,053	560	393
11	504	0.8	28.2	226	41	83	51	40	63
12	2,974	4.8	33.0	1,168	486	557	325	191	247
13	4,882	7.9	40.9	1,551	884	1,137	692	323	295
14	581	0.9	41.9	302	81	74	39	27	58
15	3,311	5.3	47.2	1,266	516	758	377	192	202
16	728	1.2	48.4	459	88	81	39	20	41
17	3,358	5.4	53.8	1,238	303	625	521	333	338
18	660	1.1	54.9	386	66	81	56	29	42
19	2,685	4.3	59.2	1,216	272	411	353	184	249
20	635	1.0	60.2	385	65	84	41	30	30
21	3,496	5.6	65.9	1,035	441	700	518	352	450
22	659	1.1	67.0	358	75	86	50	40	50
23	2,629	4.2	71.2	1,212	285	427	285	185	235
24	796	1.3	72.5	502	57	83	60	37	57
25	2,181	3.5	76.0	1,034	266	332	209	148	192
26	785	1.3	77.3	453	80	107	63	41	41
27	2,595	4.2	81.5	1,348	275	383	230	148	211
28	648	1.0	82.5	394	62	100	36	26	30
29	2,467	4.0	86.5	768	276	331	215	126	751
30	749	1.2	87.7	395	63	81	65	36	109
31	1,888	3.0	90.8	681	186	228	165	80	548
32	377	0.6	91.4	186	34	46	28	14	69
33	1,323	2.1	93.5	757	133	169	107	53	104
34	755	1.2	94.7	263	47	44	32	26	343
35	937	1.5	96.2	499	107	133	62	33	103
36	201	0.3	96.6	105	30	20	19	11	16
37	565	0.9	97.5	263	83	82	30	20	87
38	202	0.3	97.8	119	22	29	14	9	9
39	299	0.5	98.3	151	38	34	27	19	30
40	241	0.4	98.7	118	16	38	23	20	26
41	157	0.3	98.9	87	12	24	10	9	15
42	157	0.3	99.2	74	19	23	12	10	19
43	510	0.8	100.0	250	53	63	40	32	72
TOTAL	61,917			26,784	8,769	10,695	6,262	3,633	5,774
%		100.0	100.0	43.3	14.2	17.3	10.1	5.9	9.3

<sup>1</sup> Of the 66,873 cases, the Commission received complete guideline application information on 61,917 cases. Descriptions of variables used in this table are provided in Appendix A.

Table 22

OFFENDERS RECEIVING CAREER OFFENDER/ARMED CAREER CRIMINAL ADJUSTMENTS
IN EACH PRIMARY OFFENSE CATEGORY<sup>1</sup>
Fiscal Year 2017

	CAREER OFF	ARMED CAREER CRIMINAL			
	Adjustment (	Given	Adjustment (	Given	
PRIMARY OFFENSE	N	%	N	%	
TOTAL	1,593	100.0	276	100.0	
Murder	3	0.2	0	0.0	
Sexual Abuse	5	0.3	0	0.0	
Assault	25	1.6	0	0.0	
Robbery	78	4.9	0	0.0	
Arson	1	0.1	0	0.0	
Drugs - Trafficking	1,248	78.3	2	0.7	
Firearms	143	9.0	274	99.3	
Racketeering/Extortion	49	3.1	0	0.0	
Other Miscellaneous Offenses	41	2.6	0	0.0	

<sup>&</sup>lt;sup>1</sup> Of the 66,873 cases, the Commission received complete guideline application information for 61,917 cases. Of these, 1,593 received career offender status and 276 received armed career criminal status. Descriptions of variables used in this table are provided in Appendix A. A description of career offender and armed career criminal adjustments can be found in USSG §4B1.1 and §4B1.4.

Table 23

OFFENDERS IN EACH GUIDELINE SENTENCING RANGE<sup>1</sup>
Fiscal Year 2017

(in months)         N         %         %           0-6         5,959         9.6         9.6           1-7         1,176         1.9         11.5           2-8         754         1.2         12.7           3-9         0         0.0         0.0         12.7           4-10         441         0.7         13.5         16.9           8-14         2,130         3.4         20.4           9-15         60         0.1         20.5           10-16         3,407         5.5         26.0           12-18         2,249         3.6         29.6           15-21         2,935         4.7         34.3           18-24         2,582         4.2         38.5           21-27         1,952         3.2         41.7           24-30         3,209         5.2         46.8           30-37         2,884         4.6         53.2           33-41         1,099         1.8         54.9           37-46         2,281         3.7         58.6           41-51         1,161         1.9         60.5           46-57         2,714         4.4	FINAL GUIDELINE RANGE			Cumulative
1-7		N	%	
2-8	0-6	5,959	9.6	9.6
3-9	1-7	1,176	1.9	11.5
4-10 441 0.7 13.5 16.9 8-14 2.151 3.5 16.9 8-14 2.130 3.4 20.4 9-15 60 0.1 20.5 10-16 3.407 5.5 26.0 12-18 2.249 3.6 29.6 15-21 2.935 4.7 34.3 18-24 2.582 4.2 38.5 21-27 1.952 3.2 41.7 24-30 3.209 5.2 46.8 27-33 1.063 1.7 48.6 27-33 1.063 1.7 48.6 33-341 1.099 1.8 54.9 37-46 2.281 3.7 58.6 41.51 1.161 1.9 60.5 46.57 2.714 4.4 64.9 37-46 2.281 3.7 58.6 41.51 1.161 1.9 60.5 46.57 2.714 4.4 64.9 51.63 1.281 2.1 67.0 57-71 2.262 3.7 70.6 6.378 1.130 1.8 72.4 70-87 2.426 3.9 76.4 77-96 550 0.9 77-2 78-97 776 1.3 78-8 84-105 444 0.7 79.2 87-108 1.213 2.0 81.2 92-115 335 1.213 2.0 81.2 92-115 335 1.213 2.0 81.2 92-115 335 1.05 81.7 97-121 771 1.2 83.0 1.2 92-115 335 1.05 81.7 97-121 771 1.2 83.0 1.2 92-115 335 1.05 81.7 97-121 771 1.2 83.0 1.2 92-115 335 1.05 81.7 97-121 771 1.2 83.0 1.2 92-115 335 1.05 81.7 97-121 771 1.2 83.0 1.2 92-115 335 1.05 81.7 97-121 771 1.2 83.0 1.2 92-115 335 1.05 81.7 97-121 771 1.2 83.0 1.2 92-115 335 1.05 81.7 97-121 771 1.2 83.0 1.2 92-115 335 1.05 81.7 97-121 771 1.2 83.0 1.2 92-115 335 1.05 81.7 97-121 771 1.2 83.0 1.2 92-115 335 1.05 81.7 97-121 771 1.2 83.0 1.2 92-115 335 1.05 81.7 97-121 771 1.2 83.0 1.2 92-115 335 1.05 81.7 97-121 771 1.2 83.0 1.2 92-115 1.1 668 1.1 88 8.9 3 1.0 1.2 1.3 1.1 1.1 1.1 1.1 1.1 1.1 1.1 1.1 1.1	2-8	754	1.2	12.7
6-12 2,151 3.5 16.9 8-14 2,130 3.4 20.4 9-15 60 0.1 20.5 10-16 3,407 5.5 26.0 112-18 2,249 3.6 29.6 15-21 2,935 4.7 34.3 18-24 2,582 4.2 38.5 21-27 1,952 3.2 41.7 24-30 3,209 5.2 46.8 27-33 1,063 1.7 48.6 30-37 2,854 4.6 53.2 33-41 1,099 1.8 54.9 37-46 2,281 3.7 58.6 41-51 1,161 1.9 60.5 46-57 2,714 4.4 64.9 51-63 1,281 2.1 67.0 57-71 2,262 3.7 70.6 63-78 1,130 1.8 72.4 70-87 2,426 3.9 76.4 77-96 550 0.9 77.2 78-97 776 1.3 78.5 84-105 444 0.7 79.2 87-108 1,213 2.0 81.2 87-108 1,213 2.0 81.2 92-115 335 0.5 81.7 97-121 771 1.2 83.0 100-125 445 0.7 83.7 108-135 1,075 1.7 85.4 110-137 268 0.4 85.8 110-137 268 0.4 85.8 110-137 268 0.4 85.8 110-157 156 0.3 89.6 151-188 1,370 2.2 91.8 168-210 931 1.5 93.3 188-235 908 1.5 93.3 189.3 360-Life 533 0.9 99.92 Life 510 0.8 100.0	3-9	0	0.0	12.7
8-14	4-10	441	0.7	13.5
9-15 60 0.1 20.5 10-16 3.407 5.5 26.0 12-18 2.249 3.6 29.6 15-21 2.935 4.7 34.3 18-24 2.582 4.2 38.5 21-27 1.952 3.2 41.7 24-30 3.209 5.2 46.8 27-33 1.063 1.7 48.6 30-37 2.854 4.6 53.2 33-41 1.099 1.8 54.9 37-46 2.281 3.7 58.6 41-51 1.161 1.9 60.5 46-57 2.714 4.4 64.9 51-63 1.281 2.1 67.0 57-71 2.262 3.7 70.6 63-78 1.130 1.8 72.4 70-87 2.426 3.9 76.4 77-96 550 0.9 77.2 78-97 776 1.3 78.5 84-105 4444 0.7 79.2 87-108 1.213 2.0 81.2 92-115 335 0.5 81.7 97-121 771 1.2 83.0 100-125 435 0.7 83.7 108-135 1.075 1.7 85.4 110-137 268 0.4 85.8 120-150 189 0.3 86.1 121-151 668 1.1 87.2 130-162 237 0.4 87.6 131-188 1.21-15 1.084 1.8 89.3 140-175 1.56 0.3 89.6 151-188 1.370 2.2 91.8 100-125 1.370 2.2 91.8 11.8 89.3 140-175 1.56 0.3 89.6 151-188 1.370 2.2 91.8 188-235 90.8 1.5 94.8 10.0 93.1 1.5 93.3 188-235 90.8 1.5 94.8 1.10 93.1 1.5 93.3 188-235 90.8 1.5 94.8 1.10 93.1 1.5 93.3 188-235 90.9 9.7 95.7 292-365 331 0.5 98.0 324-405 1.87 0.3 99.9 2.16 50.0 99 95.7 292-365 331 0.5 98.0 324-405 1.87 0.3 99.9 2.16 50.0 99 99.2	6-12	2,151	3.5	16.9
10-16	8-14	2,130	3.4	20.4
12-18       2,249       3.6       29.6         15-21       2,935       4.7       34.3         18-24       2,582       4.2       38.5         21-27       1,952       3.2       41.7         24-30       3,209       5.2       46.8         27-33       1,063       1.7       48.6         30-37       2,854       4.6       53.2         33-41       1,099       1.8       54.9         37-46       2,281       3.7       58.6         41-51       1,161       1.9       60.5         46-57       2,714       4.4       4.6       64.9         51-63       1,281       2.1       67.0         57-71       2,262       3.7       70.6         63-78       1,130       1.8       72.4         70-87       2,426       3.9       76.4         77-96       550       0.9       77.2         78-97       776       1.3       78.5         84-105       444       0.7       79.2         87-108       1,213       2.0       81.2         92-115       335       0.5       81.7         9	9-15	60	0.1	20.5
15-21       2,935       4,7       34,3         18-24       2,582       4,2       38,5         21-27       1,952       3,2       41,7         24-30       3,209       5,2       46,8         27-33       1,063       1,7       48,6         30-37       2,854       4,6       53,2         33-41       1,099       1,8       54,9         37-46       2,281       3,7       58,6         41-51       1,161       1,9       60,5         46-57       2,714       4,4       64,9         51-63       1,281       2,1       67,0         57-71       2,262       3,7       70,6         63-78       1,130       1,8       72,4         70-87       2,426       3,9       76,4         77-96       550       0,9       77,2         78-97       776       1,3       78,5         84-105       444       0,7       79,2         87-108       1,213       2,0       81,2         97-121       771       1,2       83,0         100-125       435       0,5       81,7         97-121 <t< td=""><td>10-16</td><td>3,407</td><td>5.5</td><td>26.0</td></t<>	10-16	3,407	5.5	26.0
18-24     2,582     4.2     38.5       21-27     1,952     3.2     41.7       24-30     3,209     5.2     46.8       27-33     1,063     1.7     48.6       30-37     2,854     4.6     53.2       33-41     1,099     1.8     54.9       37-46     2,281     3.7     58.6       41-51     1,161     1.9     60.5       46-57     2,714     4.4     64.9       51-63     1,281     2.1     67.0       57-71     2,262     3.7     70.6       63-78     1,130     1.8     72.4       70-87     2,426     3.9     76.4       77-96     550     0.9     77.2       78-97     776     1.3     78.5       84-105     444     0.7     79.2       87-108     1,213     2.0     81.2       92-115     335     0.5     81.7       97-121     771     1.2     83.0       100-125     435     0.7     83.7       108-135     1.075     1.7     85.4       110-137     268     0.4     85.8       120-150     189     0.3     86.1       121-151 </td <td></td> <td></td> <td></td> <td></td>				
21-27       1,952       3.2       41,7         24-30       3,209       5.2       46,8         27-33       1,063       1.7       48,6         30-37       2,854       4,6       53.2         33-41       1,099       1.8       54,9         37-46       2,281       3,7       58,6         41-51       1,161       1.9       60.5         46-57       2,714       4,4       64,9         51-63       1,281       2.1       67,0         57-71       2,262       3,7       70,6         63-78       1,130       1.8       72,4         70-87       2,426       3,9       76,4         77-96       550       0,9       77,2         78-97       776       1.3       78,5         84-105       444       0,7       79,2         87-108       1,213       2,0       81,2         92-115       335       0,5       81,7         97-121       771       1,2       83,0         100-125       435       0,7       83,7         110-137       268       0,4       85,8         120-150 <t< td=""><td>15-21</td><td>2,935</td><td>4.7</td><td>34.3</td></t<>	15-21	2,935	4.7	34.3
24-30       3,209       5,2       46,8         27-33       1,063       1.7       48,6         30-37       2,854       4,6       53,2         33-41       1,099       1.8       54,9         37-46       2,281       3.7       58,6         41-51       1,161       1.9       60,5         46-57       2,714       4,4       64,9         51-63       1,281       2.1       67,0         57-71       2,262       3.7       70,6         63-78       1,130       1.8       72,4         70-87       2,426       3,9       76,4         77-96       550       0.9       77,2         78-97       776       1.3       78,5         84-105       444       0.7       79,2         87-108       1,213       2.0       81,2         92-115       335       0.5       81,7         97-121       771       1,2       83,0         108-135       1,075       1.7       85,4         110-137       268       0.4       85,8         120-150       189       0.3       861         121-151       <	18-24	2,582	4.2	38.5
27-33         1,063         1.7         48.6           30-37         2,854         4.6         53.2           33-41         1,099         1.8         54.9           37-46         2,281         3.7         58.6           41-51         1,161         1.9         60.5           46-57         2,714         4.4         64.9           51-63         1,281         2.1         67.0           57-71         2,262         3.7         70.6           63-78         1,130         1.8         72.4           70-87         2,426         3.9         76.4           77-96         550         0.9         77.2           78-97         776         1.3         78.5           84-105         444         0.7         79.2           87-108         1,213         2.0         81.2           92-115         335         0.5         81.7           97-121         771         1.2         83.0           100-125         435         0.7         83.7           108-135         1.075         1.7         85.4           110-137         268         0.4         85.8 </td <td>21-27</td> <td>1,952</td> <td>3.2</td> <td>41.7</td>	21-27	1,952	3.2	41.7
30-37	24-30	3,209		46.8
33-41       1,099       1.8       54.9         37-46       2,281       3.7       58.6         41-51       1,161       1.9       60.5         46-57       2,714       4.4       64.9         51-63       1,281       2.1       67.0         57-71       2,262       3.7       70.6         63-78       1,130       1.8       72.4         70-87       2,426       3.9       76.4         77-96       550       0.9       77.2         78-97       776       1.3       78.5         84-105       444       0.7       79.2         87-108       1,213       2.0       81.2         92-115       335       0.5       81.7         97-121       771       1.2       83.0         100-125       435       0.7       83.7         108-135       1,075       1.7       85.4         110-137       268       0.4       85.8         120-150       189       0.3       86.1         121-151       668       1.1       87.6         135-168       1,084       1.8       89.3         140-175	27-33	1,063	1.7	48.6
37-46       2,281       3,7       58.6         41-51       1,161       1.9       60.5         46-57       2,714       4,4       64.9         51-63       1,281       2.1       67.0         57-71       2,262       3,7       70.6         63-78       1,130       1.8       72.4         70-87       2,426       3.9       76.4         77-96       550       0.9       77.2         78-97       776       1.3       78.5         84-105       444       0.7       79.2         87-108       1,213       2.0       81.2         92-115       335       0.5       81.7         97-121       771       1.2       83.0         100-125       435       0.7       83.7         108-135       1,075       1.7       85.4         110-137       268       0.4       85.8         120-150       189       0.3       86.1         121-151       668       1.1       87.2         135-168       1,084       1.8       89.3         140-175       156       0.3       89.6         151-188	30-37	2,854		53.2
41-51       1,161       1.9       60.5         46-57       2,714       4.4       64.9         51-63       1,281       2.1       67.0         57-71       2,262       3.7       70.6         63-78       1,130       1.8       72.4         70-87       2,426       3.9       76.4         77-96       550       0.9       77.2         78-97       776       1.3       78.5         84-105       444       0.7       79.2         87-108       1,213       2.0       81.2         92-115       335       0.5       81.7         97-121       771       1.2       83.0         100-125       435       0.7       83.7         110-137       268       0.4       85.8         120-150       189       0.3       86.1         121-151       668       1.1       87.2         130-162       237       0.4       87.6         135-168       1,084       1.8       89.3         140-175       156       0.3       89.6         151-188       1,370       2.2       91.8         168-210	33-41	1,099	1.8	54.9
46-57       2,714       4.4       64.9         51-63       1,281       2.1       67.0         57-71       2,262       3.7       70.6         63-78       1,130       1.8       72.4         70-87       2,426       3.9       76.4         77-96       550       0.9       77.2         78-97       776       1.3       78.5         84-105       444       0.7       79.2         87-108       1,213       2.0       81.2         92-115       335       0.5       81.7         97-121       771       1.2       83.0         100-125       435       0.7       83.7         108-135       1,075       1.7       85.4         110-137       268       0.4       85.8         120-150       189       0.3       86.1         121-151       668       1.1       87.2         135-168       1,084       1.8       89.3         140-175       156       0.3       89.6         151-188       1,370       2.2       91.8         168-210       931       1.5       93.3         188-235	37-46	2,281	3.7	58.6
51-63       1,281       2.1       67.0         57-71       2,262       3.7       70.6         63-78       1,130       1.8       72.4         70-87       2,426       3.9       76.4         77-96       550       0.9       77.2         78-97       776       1.3       78.5         84-105       444       0.7       79.2         87-108       1,213       2.0       81.2         92-115       335       0.5       81.7         97-121       771       1.2       83.0         100-125       435       0.7       83.7         108-135       1,075       1.7       85.4         110-137       268       0.4       85.8         120-150       189       0.3       86.1         121-151       668       1.1       87.2         130-162       237       0.4       87.6         135-168       1,084       1.8       89.3         140-175       156       0.3       89.6         151-188       1,370       2.2       91.8         168-210       931       1.5       93.3         188-235	41-51	1,161	1.9	60.5
57-71       2,262       3.7       70.6         63-78       1,130       1.8       72.4         70-87       2,426       3.9       76.4         77-96       550       0.9       77.2         78-97       776       1.3       78.5         84-105       444       0.7       79.2         87-108       1,213       2.0       81.2         92-115       335       0.5       81.7         97-121       771       1.2       83.0         100-125       435       0.7       83.7         108-135       1,075       1.7       85.4         110-137       268       0.4       85.8         120-150       189       0.3       86.1         121-151       668       1.1       87.2         130-162       237       0.4       87.6         135-168       1,084       1.8       89.3         140-175       156       0.3       89.6         151-188       1,370       2.2       91.8         168-210       931       1.5       93.3         188-235       908       1.5       94.8         210-262	46-57			
63-78       1,130       1.8       72.4         70-87       2,426       3.9       76.4         77-96       550       0.9       77.2         78-97       776       1.3       78.5         84-105       444       0.7       79.2         87-108       1,213       2.0       81.2         92-115       335       0.5       81.7         97-121       771       1.2       83.0         100-125       435       0.7       83.7         108-135       1,075       1.7       85.4         110-137       268       0.4       85.8         120-150       189       0.3       86.1         121-151       668       1.1       87.2         130-162       237       0.4       87.6         135-168       1,084       1.8       89.3         140-175       156       0.3       89.6         151-188       1,370       2.2       91.8         168-210       931       1.5       93.3         188-235       908       1.5       94.8         210-262       570       0.9       95.7         235-293				67.0
70-87         2,426         3.9         76.4           77-96         550         0.9         77.2           78-97         776         1.3         78.5           84-105         444         0.7         79.2           87-108         1,213         2.0         81.2           92-115         335         0.5         81.7           97-121         771         1.2         83.0           100-125         435         0.7         83.7           108-135         1,075         1.7         85.4           110-137         268         0.4         85.8           120-150         189         0.3         86.1           121-151         668         1.1         87.2           130-162         237         0.4         87.6           135-168         1,084         1.8         89.3           140-175         156         0.3         89.6           151-188         1,370         2.2         91.8           168-210         931         1.5         93.3           188-235         908         1.5         94.8           210-262         570         0.9         95.7		2,262		70.6
77-96         550         0.9         77.2           78-97         776         1.3         78.5           84-105         444         0.7         79.2           87-108         1,213         2.0         81.2           92-115         335         0.5         81.7           97-121         771         1.2         83.0           100-125         435         0.7         83.7           108-135         1,075         1.7         85.4           110-137         268         0.4         85.8           120-150         189         0.3         86.1           121-151         668         1.1         87.2           130-162         237         0.4         87.6           135-168         1,084         1.8         89.3           140-175         156         0.3         89.6           151-188         1,370         2.2         91.8           168-210         931         1.5         93.3           188-235         908         1.5         94.8           210-262         570         0.9         95.7           235-293         413         0.7         96.4				
78-97       776       1.3       78.5         84-105       444       0.7       79.2         87-108       1,213       2.0       81.2         92-115       335       0.5       81.7         97-121       771       1.2       83.0         100-125       435       0.7       83.7         108-135       1,075       1.7       85.4         110-137       268       0.4       85.8         120-150       189       0.3       86.1         121-151       668       1.1       87.2         130-162       237       0.4       87.6         135-168       1,084       1.8       89.3         140-175       156       0.3       89.6         151-188       1,370       2.2       91.8         168-210       931       1.5       93.3         188-235       908       1.5       94.8         210-262       570       0.9       95.7         235-293       413       0.7       96.4         262-327       687       1.1       97.5         292-365       331       0.5       98.0         324-405		2,426		
84-105       444       0.7       79.2         87-108       1,213       2.0       81.2         92-115       335       0.5       81.7         97-121       771       1.2       83.0         100-125       435       0.7       83.7         108-135       1,075       1.7       85.4         110-137       268       0.4       85.8         120-150       189       0.3       86.1         121-151       668       1.1       87.2         130-162       237       0.4       87.6         135-168       1,084       1.8       89.3         140-175       156       0.3       89.6         151-188       1,370       2.2       91.8         168-210       931       1.5       93.3         188-235       908       1.5       94.8         210-262       570       0.9       95.7         235-293       413       0.7       96.4         262-327       687       1.1       97.5         292-365       331       0.5       98.0         324-405       187       0.3       98.3         360-Life <td></td> <td>550</td> <td></td> <td>77.2</td>		550		77.2
87-108       1,213       2.0       81.2         92-115       335       0.5       81.7         97-121       771       1.2       83.0         100-125       435       0.7       83.7         108-135       1,075       1.7       85.4         110-137       268       0.4       85.8         120-150       189       0.3       86.1         121-151       668       1.1       87.2         130-162       237       0.4       87.6         135-168       1,084       1.8       89.3         140-175       156       0.3       89.6         151-188       1,370       2.2       91.8         168-210       931       1.5       93.3         188-235       908       1.5       94.8         210-262       570       0.9       95.7         235-293       413       0.7       96.4         262-327       687       1.1       97.5         292-365       331       0.5       98.0         324-405       187       0.3       98.3         360-Life       533       0.9       99.2         Life	78-97	776	1.3	78.5
92-115       335       0.5       81.7         97-121       771       1.2       83.0         100-125       435       0.7       83.7         108-135       1,075       1.7       85.4         110-137       268       0.4       85.8         120-150       189       0.3       86.1         121-151       668       1.1       87.2         130-162       237       0.4       87.6         135-168       1,084       1.8       89.3         140-175       156       0.3       89.6         151-188       1,370       2.2       91.8         168-210       931       1.5       93.3         188-235       908       1.5       94.8         210-262       570       0.9       95.7         235-293       413       0.7       96.4         262-327       687       1.1       97.5         292-365       331       0.5       98.0         324-405       187       0.3       98.3         360-Life       533       0.9       99.2         Life       510       0.8       100.0	84-105	444		
97-121       771       1.2       83.0         100-125       435       0.7       83.7         108-135       1,075       1.7       85.4         110-137       268       0.4       85.8         120-150       189       0.3       86.1         121-151       668       1.1       87.2         130-162       237       0.4       87.6         135-168       1,084       1.8       89.3         140-175       156       0.3       89.6         151-188       1,370       2.2       91.8         168-210       931       1.5       93.3         188-235       908       1.5       94.8         210-262       570       0.9       95.7         235-293       413       0.7       96.4         262-327       687       1.1       97.5         292-365       331       0.5       98.0         324-405       187       0.3       98.3         360-Life       533       0.9       99.2         Life       510       0.8       100.0				
100-125       435       0.7       83.7         108-135       1,075       1.7       85.4         110-137       268       0.4       85.8         120-150       189       0.3       86.1         121-151       668       1.1       87.2         130-162       237       0.4       87.6         135-168       1,084       1.8       89.3         140-175       156       0.3       89.6         151-188       1,370       2.2       91.8         168-210       931       1.5       93.3         188-235       908       1.5       94.8         210-262       570       0.9       95.7         235-293       413       0.7       96.4         262-327       687       1.1       97.5         292-365       331       0.5       98.0         324-405       187       0.3       98.3         360-Life       533       0.9       99.2         Life       510       0.8       100.0				
108-135       1,075       1.7       85.4         110-137       268       0.4       85.8         120-150       189       0.3       86.1         121-151       668       1.1       87.2         130-162       237       0.4       87.6         135-168       1,084       1.8       89.3         140-175       156       0.3       89.6         151-188       1,370       2.2       91.8         168-210       931       1.5       93.3         188-235       908       1.5       94.8         210-262       570       0.9       95.7         235-293       413       0.7       96.4         262-327       687       1.1       97.5         292-365       331       0.5       98.0         324-405       187       0.3       98.3         360-Life       533       0.9       99.2         Life       510       0.8       100.0	97-121			83.0
110-137       268       0.4       85.8         120-150       189       0.3       86.1         121-151       668       1.1       87.2         130-162       237       0.4       87.6         135-168       1,084       1.8       89.3         140-175       156       0.3       89.6         151-188       1,370       2.2       91.8         168-210       931       1.5       93.3         188-235       908       1.5       94.8         210-262       570       0.9       95.7         235-293       413       0.7       96.4         262-327       687       1.1       97.5         292-365       331       0.5       98.0         324-405       187       0.3       98.3         360-Life       533       0.9       99.2         Life       510       0.8       100.0	100-125			
120-150       189       0.3       86.1         121-151       668       1.1       87.2         130-162       237       0.4       87.6         135-168       1,084       1.8       89.3         140-175       156       0.3       89.6         151-188       1,370       2.2       91.8         168-210       931       1.5       93.3         188-235       908       1.5       94.8         210-262       570       0.9       95.7         235-293       413       0.7       96.4         262-327       687       1.1       97.5         292-365       331       0.5       98.0         324-405       187       0.3       98.3         360-Life       533       0.9       99.2         Life       510       0.8       100.0	108-135	1,075		
121-151       668       1.1       87.2         130-162       237       0.4       87.6         135-168       1,084       1.8       89.3         140-175       156       0.3       89.6         151-188       1,370       2.2       91.8         168-210       931       1.5       93.3         188-235       908       1.5       94.8         210-262       570       0.9       95.7         235-293       413       0.7       96.4         262-327       687       1.1       97.5         292-365       331       0.5       98.0         324-405       187       0.3       98.3         360-Life       533       0.9       99.2         Life       510       0.8       100.0	110-137			85.8
130-162       237       0.4       87.6         135-168       1,084       1.8       89.3         140-175       156       0.3       89.6         151-188       1,370       2.2       91.8         168-210       931       1.5       93.3         188-235       908       1.5       94.8         210-262       570       0.9       95.7         235-293       413       0.7       96.4         262-327       687       1.1       97.5         292-365       331       0.5       98.0         324-405       187       0.3       98.3         360-Life       533       0.9       99.2         Life       510       0.8       100.0				
135-168       1,084       1.8       89.3         140-175       156       0.3       89.6         151-188       1,370       2.2       91.8         168-210       931       1.5       93.3         188-235       908       1.5       94.8         210-262       570       0.9       95.7         235-293       413       0.7       96.4         262-327       687       1.1       97.5         292-365       331       0.5       98.0         324-405       187       0.3       98.3         360-Life       533       0.9       99.2         Life       510       0.8       100.0	121-151		1.1	
140-175       156       0.3       89.6         151-188       1,370       2.2       91.8         168-210       931       1.5       93.3         188-235       908       1.5       94.8         210-262       570       0.9       95.7         235-293       413       0.7       96.4         262-327       687       1.1       97.5         292-365       331       0.5       98.0         324-405       187       0.3       98.3         360-Life       533       0.9       99.2         Life       510       0.8       100.0	130-162	237		
151-188       1,370       2.2       91.8         168-210       931       1.5       93.3         188-235       908       1.5       94.8         210-262       570       0.9       95.7         235-293       413       0.7       96.4         262-327       687       1.1       97.5         292-365       331       0.5       98.0         324-405       187       0.3       98.3         360-Life       533       0.9       99.2         Life       510       0.8       100.0		1,084		
168-210       931       1.5       93.3         188-235       908       1.5       94.8         210-262       570       0.9       95.7         235-293       413       0.7       96.4         262-327       687       1.1       97.5         292-365       331       0.5       98.0         324-405       187       0.3       98.3         360-Life       533       0.9       99.2         Life       510       0.8       100.0				
188-235       908       1.5       94.8         210-262       570       0.9       95.7         235-293       413       0.7       96.4         262-327       687       1.1       97.5         292-365       331       0.5       98.0         324-405       187       0.3       98.3         360-Life       533       0.9       99.2         Life       510       0.8       100.0				
210-262       570       0.9       95.7         235-293       413       0.7       96.4         262-327       687       1.1       97.5         292-365       331       0.5       98.0         324-405       187       0.3       98.3         360-Life       533       0.9       99.2         Life       510       0.8       100.0				
235-293       413       0.7       96.4         262-327       687       1.1       97.5         292-365       331       0.5       98.0         324-405       187       0.3       98.3         360-Life       533       0.9       99.2         Life       510       0.8       100.0				
262-327       687       1.1       97.5         292-365       331       0.5       98.0         324-405       187       0.3       98.3         360-Life       533       0.9       99.2         Life       510       0.8       100.0				
292-365       331       0.5       98.0         324-405       187       0.3       98.3         360-Life       533       0.9       99.2         Life       510       0.8       100.0				
324-405       187       0.3       98.3         360-Life       533       0.9       99.2         Life       510       0.8       100.0				
360-Life 533 0.9 99.2 Life 510 0.8 100.0				
Life 510 0.8 100.0				
TOTAL 61,917 100.0				100.0
	TOTAL	61,917	100.0	

<sup>&</sup>lt;sup>1</sup> Of the 66,873 cases, the Commission received complete guideline application information for 61,917 cases. Descriptions of variables used in this table are provided in Appendix A.

## Departures and Sentences Within the Guideline Range

#### Table N

# NATIONAL COMPARISON OF SENTENCE IMPOSED AND POSITION RELATIVE TO THE GUIDELINE RANGE<sup>1</sup> Fiscal Year 2017

	<u>N</u>	%
TOTAL CASES	66,266	100.0
CASES SENTENCED WITHIN GUIDELINE RANGE	32,552	49.1
CASES SENTENCED ABOVE GUIDELINE RANGE	1,950	2.9
DEPARTURE ABOVE GUIDELINE RANGE	456	0.7
Upward Departure From Guideline Range <sup>2</sup>	352	0.5
Upward Departure With <i>Booker</i> /18 U.S.C. § 3553 <sup>3</sup>	104	0.2
OTHERWISE ABOVE GUIDELINE RANGE	1,494	2.3
Above Guideline Range With Booker/18 U.S.C. § 3553 <sup>4</sup>	1,411	2.1
All Remaining Cases Above Guideline Range <sup>5</sup>	83	0.1
GOVERNMENT SPONSORED BELOW RANGE <sup>6</sup>	18,417	27.8
§5K1.1 Substantial Assistance Departure	7,128	10.8
§5K3.1 Early Disposition Program Departure	5,828	8.8
Other Government Sponsored Below Range	5,461	8.2
NON-GOVERNMENT SPONSORED BELOW RANGE	13,347	20.1
DEPARTURE BELOW GUIDELINE RANGE	1,563	2.4
Downward Departure From Guideline Range <sup>2</sup>	1,142	1.7
Downward Departure With Booker/18 U.S.C. § 3553 <sup>3</sup>	421	0.6
OTHERWISE BELOW GUIDELINE RANGE	11,784	17.8
Below Guideline Range With <i>Booker</i> /18 U.S.C. § 3553 <sup>4</sup>	11,457	17.3
All Remaining Cases Below Guideline Range <sup>5</sup>	327	0.5

<sup>&</sup>lt;sup>1</sup> This table reflects the 66,873 cases sentenced in fiscal year 2017. Of these, 607 cases were excluded because information was missing from the submitted documents that prevented the comparison of the sentence and the guideline range. Descriptions of variables used in this table are provided in Appendix A.

<sup>&</sup>lt;sup>2</sup> All cases with departures in which the court did not indicate as a reason either *United States v. Booker*, 18 U.S.C. § 3553, or a factor or reason specifically prohibited in the provisions, policy statements, or commentary of the *Guidelines Manual*.

<sup>&</sup>lt;sup>3</sup> All cases sentenced outside of the guideline range in which the court indicated both a departure (see footnote 2) and a reference to either *United States v. Booker*, 18 U.S.C. § 3553, or related factors as a reason for sentencing outside of the guideline system.

<sup>&</sup>lt;sup>4</sup> All cases sentenced outside of the guideline range in which no departure was indicated and in which the court cited *United States v. Booker*, 18 U.S.C. § 3553, or related factors as one of the reasons for sentencing outside of the guideline system.

<sup>&</sup>lt;sup>5</sup> All cases sentenced outside of the guideline range that could not be classified into any of the three previous outside of the range categories. This category includes cases in which no reason was provided for a sentence outside of the guideline range.

<sup>&</sup>lt;sup>6</sup> Cases in which a reason for the sentence indicated that the prosecution initiated, proposed, or stipulated to a sentence outside of the guideline range, either pursuant to a plea agreement or as part of a non-plea negotiation with the defendant.

#### **Table N-DC**

#### COMPARISON OF SENTENCE IMPOSED AND POSITION RELATIVE TO THE GUIDELINE RANGE BY CIRCUIT<sup>1</sup> Fiscal Year 2017

	Natio	nal	D.C. Circuit	
	N	%	N	%
TOTAL CASES	66,266	100.0	230	100.0
CASES SENTENCED WITHIN GUIDELINE RANGE	32,552	49.1	73	31.7
CASES SENTENCED ABOVE GUIDELINE RANGE	1,950	2.9	4	1.7
DEPARTURE ABOVE GUIDELINE RANGE	456	0.7	3	1.3
Upward Departure From Guideline Range <sup>2</sup>	352	0.5	2	0.9
Upward Departure With <i>Booker</i> /18 U.S.C. § 3553 <sup>3</sup>	104	0.2	1	0.4
OTHERWISE ABOVE GUIDELINE RANGE	1,494	2.3	1	0.4
Above Guideline Range With <i>Booker</i> /18 U.S.C. § 3553 <sup>4</sup>	1,411	2.1	1	0.4
All Remaining Cases Above Guideline Range <sup>5</sup>	83	0.1	0	0.0
GOVERNMENT SPONSORED BELOW RANGE <sup>6</sup>	18,417	27.8	93	40.4
§5K1.1 Substantial Assistance Departure	7,128	10.8	40	17.4
§5K3.1 Early Disposition Program Departure	5,828	8.8	3	1.3
Other Government Sponsored Below Range	5,461	8.2	50	21.7
NON-GOVERNMENT SPONSORED BELOW RANGE	13,347	20.1	60	26.1
DEPARTURE BELOW GUIDELINE RANGE	1,563	2.4	14	6.1
Downward Departure From Guideline Range <sup>2</sup>	1,142	1.7	6	2.6
Downward Departure With <i>Booker</i> /18 U.S.C. § 3553 <sup>3</sup>	421	0.6	8	3.5
OTHERWISE BELOW GUIDELINE RANGE	11,784	17.8	46	20.0
Below Guideline Range With <i>Booker</i> /18 U.S.C. § 3553 <sup>4</sup>	11,457	17.3	42	18.3
All Remaining Cases Below Guideline Range <sup>5</sup>	327	0.5	4	1.7

<sup>&</sup>lt;sup>1</sup> This table reflects the 66,873 cases sentenced nationally in fiscal year 2017, 232 of which were from district courts in the D.C. Circuit. Of these, 607 cases nationally and two cases from courts in the D.C. Circuit were excluded because information was missing from the submitted documents that prevented the comparison of the sentence and the guideline range. Descriptions of variables used in this table are provided in Appendix A.

<sup>&</sup>lt;sup>2</sup> All cases with departures in which the court did not indicate as a reason either *United States v. Booker*, 18 U.S.C. § 3553, or a factor or reason specifically prohibited in the provisions, policy statements, or commentary of the *Guidelines Manual*.

<sup>&</sup>lt;sup>3</sup> All cases sentenced outside of the guideline range in which the court indicated both a departure (see footnote 2) and a reference to either *United States v. Booker*, 18 U.S.C. § 3553, or related factors as a reason for sentencing outside of the guideline system.

<sup>&</sup>lt;sup>4</sup> All cases sentenced outside of the guideline range in which no departure was indicated and in which the court cited *United States v. Booker*, 18 U.S.C. § 3553, or related factors as one of the reasons for sentencing outside of the guideline system.

<sup>&</sup>lt;sup>5</sup> All cases sentenced outside of the guideline range that could not be classified into any of the three previous outside of the range categories. This category includes cases in which no reason was provided for a sentence outside of the guideline range.

<sup>&</sup>lt;sup>6</sup> Cases in which a reason for the sentence indicated that the prosecution initiated, proposed, or stipulated to a sentence outside of the guideline range, either pursuant to a plea agreement or as part of a non-plea negotiation with the defendant.

Table N-1

	Natio	nal	First Circuit	
	N	%	N	%
TOTAL CASES	66,266	100.0	1,992	100.0
CASES SENTENCED WITHIN GUIDELINE RANGE	32,552	49.1	987	49.5
CASES SENTENCED ABOVE GUIDELINE RANGE	1,950	2.9	91	4.6
DEPARTURE ABOVE GUIDELINE RANGE	456	0.7	11	0.6
Upward Departure From Guideline Range <sup>2</sup>	352	0.5	10	0.5
Upward Departure With <i>Booker</i> /18 U.S.C. § 3553 <sup>3</sup>	104	0.2	1	0.1
OTHERWISE ABOVE GUIDELINE RANGE	1,494	2.3	80	4.0
Above Guideline Range With <i>Booker</i> /18 U.S.C. § 3553 <sup>4</sup>	1,411	2.1	74	3.7
All Remaining Cases Above Guideline Range <sup>5</sup>	83	0.1	6	0.3
GOVERNMENT SPONSORED BELOW RANGE <sup>6</sup>	18,417	27.8	524	26.3
§5K1.1 Substantial Assistance Departure	7,128	10.8	210	10.5
§5K3.1 Early Disposition Program Departure	5,828	8.8	17	0.9
Other Government Sponsored Below Range	5,461	8.2	297	14.9
NON-GOVERNMENT SPONSORED BELOW RANGE	13,347	20.1	390	19.6
DEPARTURE BELOW GUIDELINE RANGE	1,563	2.4	51	2.6
Downward Departure From Guideline Range <sup>2</sup>	1,142	1.7	43	2.2
Downward Departure With <i>Booker</i> /18 U.S.C. § 3553 <sup>3</sup>	421	0.6	8	0.4
OTHERWISE BELOW GUIDELINE RANGE	11,784	17.8	339	17.0
Below Guideline Range With <i>Booker</i> /18 U.S.C. § 3553 <sup>4</sup>	11,457	17.3	329	16.5
All Remaining Cases Below Guideline Range <sup>5</sup>	327	0.5	10	0.5

<sup>&</sup>lt;sup>1</sup> This table reflects the 66,873 cases sentenced nationally in fiscal year 2017, 1,993 of which were from district courts in the First Circuit. Of these, 607 cases nationally and one case from courts in the First Circuit were excluded because information was missing from the submitted documents that prevented the comparison of the sentence and the guideline range. Descriptions of variables used in this table are provided in Appendix A.

<sup>&</sup>lt;sup>2</sup> All cases with departures in which the court did not indicate as a reason either *United States v. Booker*, 18 U.S.C. § 3553, or a factor or reason specifically prohibited in the provisions, policy statements, or commentary of the *Guidelines Manual*.

<sup>&</sup>lt;sup>3</sup> All cases sentenced outside of the guideline range in which the court indicated both a departure (see footnote 2) and a reference to either *United States v. Booker*, 18 U.S.C. § 3553, or related factors as a reason for sentencing outside of the guideline system.

<sup>&</sup>lt;sup>4</sup> All cases sentenced outside of the guideline range in which no departure was indicated and in which the court cited *United States v. Booker*, 18 U.S.C. § 3553, or related factors as one of the reasons for sentencing outside of the guideline system.

<sup>&</sup>lt;sup>5</sup> All cases sentenced outside of the guideline range that could not be classified into any of the three previous outside of the range categories. This category includes cases in which no reason was provided for a sentence outside of the guideline range.

<sup>&</sup>lt;sup>6</sup> Cases in which a reason for the sentence indicated that the prosecution initiated, proposed, or stipulated to a sentence outside of the guideline range, either pursuant to a plea agreement or as part of a non-plea negotiation with the defendant.

Table N-2

	Natio	National		<b>Second Circuit</b>	
	N	%	N	%	
TOTAL CASES	66,266	100.0	3,513	100.0	
CASES SENTENCED WITHIN GUIDELINE RANGE	32,552	49.1	1,087	30.9	
CASES SENTENCED ABOVE GUIDELINE RANGE	1,950	2.9	62	1.8	
DEPARTURE ABOVE GUIDELINE RANGE	456	0.7	20	0.6	
Upward Departure From Guideline Range <sup>2</sup>	352	0.5	14	0.4	
Upward Departure With <i>Booker</i> /18 U.S.C. § 3553 <sup>3</sup>	104	0.2	6	0.2	
OTHERWISE ABOVE GUIDELINE RANGE	1,494	2.3	42	1.2	
Above Guideline Range With <i>Booker</i> /18 U.S.C. § 3553 <sup>4</sup>	1,411	2.1	40	1.1	
All Remaining Cases Above Guideline Range <sup>5</sup>	83	0.1	2	0.1	
GOVERNMENT SPONSORED BELOW RANGE <sup>6</sup>	18,417	27.8	912	26.0	
§5K1.1 Substantial Assistance Departure	7,128	10.8	628	17.9	
§5K3.1 Early Disposition Program Departure	5,828	8.8	10	0.3	
Other Government Sponsored Below Range	5,461	8.2	274	7.8	
NON-GOVERNMENT SPONSORED BELOW RANGE	13,347	20.1	1,452	41.3	
DEPARTURE BELOW GUIDELINE RANGE	1,563	2.4	121	3.4	
Downward Departure From Guideline Range <sup>2</sup>	1,142	1.7	64	1.8	
Downward Departure With <i>Booker</i> /18 U.S.C. § 3553 <sup>3</sup>	421	0.6	57	1.6	
OTHERWISE BELOW GUIDELINE RANGE	11,784	17.8	1,331	37.9	
Below Guideline Range With <i>Booker</i> /18 U.S.C. § 3553 <sup>4</sup>	11,457	17.3	1,314	37.4	
All Remaining Cases Below Guideline Range <sup>5</sup>	327	0.5	17	0.5	

<sup>&</sup>lt;sup>1</sup> This table reflects the 66,873 cases sentenced nationally in fiscal year 2017, 3,525 of which were from district courts in the Second Circuit. Of these, 607 cases nationally and 12 cases from courts in the Second Circuit were excluded because information was missing from the submitted documents that prevented the comparison of the sentence and the guideline range. Descriptions of variables used in this table are provided in Appendix A.

<sup>&</sup>lt;sup>2</sup> All cases with departures in which the court did not indicate as a reason either *United States v. Booker*, 18 U.S.C. § 3553, or a factor or reason specifically prohibited in the provisions, policy statements, or commentary of the *Guidelines Manual*.

<sup>&</sup>lt;sup>3</sup> All cases sentenced outside of the guideline range in which the court indicated both a departure (see footnote 2) and a reference to either *United States v. Booker*, 18 U.S.C. § 3553, or related factors as a reason for sentencing outside of the guideline system.

<sup>&</sup>lt;sup>4</sup> All cases sentenced outside of the guideline range in which no departure was indicated and in which the court cited *United States v. Booker*, 18 U.S.C. § 3553, or related factors as one of the reasons for sentencing outside of the guideline system.

<sup>&</sup>lt;sup>5</sup> All cases sentenced outside of the guideline range that could not be classified into any of the three previous outside of the range categories. This category includes cases in which no reason was provided for a sentence outside of the guideline range.

<sup>&</sup>lt;sup>6</sup> Cases in which a reason for the sentence indicated that the prosecution initiated, proposed, or stipulated to a sentence outside of the guideline range, either pursuant to a plea agreement or as part of a non-plea negotiation with the defendant.

Table N-3

	Natio	nal	<b>Third Circuit</b>	
	N	%	N	%
TOTAL CASES	66,266	100.0	2,174	100.0
CASES SENTENCED WITHIN GUIDELINE RANGE	32,552	49.1	828	38.1
CASES SENTENCED ABOVE GUIDELINE RANGE	1,950	2.9	42	1.9
DEPARTURE ABOVE GUIDELINE RANGE	456	0.7	7	0.3
Upward Departure From Guideline Range <sup>2</sup>	352	0.5	4	0.2
Upward Departure With <i>Booker</i> /18 U.S.C. § 3553 <sup>3</sup>	104	0.2	3	0.1
OTHERWISE ABOVE GUIDELINE RANGE	1,494	2.3	35	1.6
Above Guideline Range With <i>Booker</i> /18 U.S.C. § 3553 <sup>4</sup>	1,411	2.1	32	1.5
All Remaining Cases Above Guideline Range <sup>5</sup>	83	0.1	3	0.1
GOVERNMENT SPONSORED BELOW RANGE <sup>6</sup>	18,417	27.8	797	36.7
§5K1.1 Substantial Assistance Departure	7,128	10.8	542	24.9
§5K3.1 Early Disposition Program Departure	5,828	8.8	10	0.5
Other Government Sponsored Below Range	5,461	8.2	245	11.3
NON-GOVERNMENT SPONSORED BELOW RANGE	13,347	20.1	507	23.3
DEPARTURE BELOW GUIDELINE RANGE	1,563	2.4	33	1.5
Downward Departure From Guideline Range <sup>2</sup>	1,142	1.7	19	0.9
Downward Departure With <i>Booker</i> /18 U.S.C. § 3553 <sup>3</sup>	421	0.6	14	0.6
OTHERWISE BELOW GUIDELINE RANGE	11,784	17.8	474	21.8
Below Guideline Range With <i>Booker</i> /18 U.S.C. § 3553 <sup>4</sup>	11,457	17.3	449	20.7
All Remaining Cases Below Guideline Range <sup>5</sup>	327	0.5	25	1.1

<sup>&</sup>lt;sup>1</sup> This table reflects the 66,873 cases sentenced nationally in fiscal year 2017, 2,189 of which were from district courts in the Third Circuit. Of these, 607 cases nationally and 15 cases from courts in the Third Circuit were excluded because information was missing from the submitted documents that prevented the comparison of the sentence and the guideline range. Descriptions of variables used in this table are provided in Appendix A.

<sup>&</sup>lt;sup>2</sup> All cases with departures in which the court did not indicate as a reason either *United States v. Booker*, 18 U.S.C. § 3553, or a factor or reason specifically prohibited in the provisions, policy statements, or commentary of the *Guidelines Manual*.

<sup>&</sup>lt;sup>3</sup> All cases sentenced outside of the guideline range in which the court indicated both a departure (see footnote 2) and a reference to either *United States v. Booker*, 18 U.S.C. § 3553, or related factors as a reason for sentencing outside of the guideline system.

<sup>&</sup>lt;sup>4</sup> All cases sentenced outside of the guideline range in which no departure was indicated and in which the court cited *United States v. Booker*, 18 U.S.C. § 3553, or related factors as one of the reasons for sentencing outside of the guideline system.

<sup>&</sup>lt;sup>5</sup> All cases sentenced outside of the guideline range that could not be classified into any of the three previous outside of the range categories. This category includes cases in which no reason was provided for a sentence outside of the guideline range.

<sup>&</sup>lt;sup>6</sup> Cases in which a reason for the sentence indicated that the prosecution initiated, proposed, or stipulated to a sentence outside of the guideline range, either pursuant to a plea agreement or as part of a non-plea negotiation with the defendant.

Table N-4

	National		Fourth Circuit	
	N	%	<u>N</u>	%
TOTAL CASES	66,266	100.0	4,827	100.0
CASES SENTENCED WITHIN GUIDELINE RANGE	32,552	49.1	2,626	54.4
CASES SENTENCED ABOVE GUIDELINE RANGE	1,950	2.9	178	3.7
DEPARTURE ABOVE GUIDELINE RANGE	456	0.7	52	1.1
Upward Departure From Guideline Range <sup>2</sup>	352	0.5	37	0.8
Upward Departure With <i>Booker</i> /18 U.S.C. § 3553 <sup>3</sup>	104	0.2	15	0.3
OTHERWISE ABOVE GUIDELINE RANGE	1,494	2.3	126	2.6
Above Guideline Range With <i>Booker</i> /18 U.S.C. § 3553 <sup>4</sup>	1,411	2.1	114	2.4
All Remaining Cases Above Guideline Range <sup>5</sup>	83	0.1	12	0.2
GOVERNMENT SPONSORED BELOW RANGE <sup>6</sup>	18,417	27.8	1,028	21.3
§5K1.1 Substantial Assistance Departure	7,128	10.8	676	14.0
§5K3.1 Early Disposition Program Departure	5,828	8.8	2	0.0
Other Government Sponsored Below Range	5,461	8.2	350	7.3
NON-GOVERNMENT SPONSORED BELOW RANGE	13,347	20.1	995	20.6
DEPARTURE BELOW GUIDELINE RANGE	1,563	2.4	94	1.9
Downward Departure From Guideline Range <sup>2</sup>	1,142	1.7	53	1.1
Downward Departure With <i>Booker</i> /18 U.S.C. § 3553 <sup>3</sup>	421	0.6	41	0.8
OTHERWISE BELOW GUIDELINE RANGE	11,784	17.8	901	18.7
Below Guideline Range With <i>Booker</i> /18 U.S.C. § 3553 <sup>4</sup>	11,457	17.3	889	18.4
All Remaining Cases Below Guideline Range <sup>5</sup>	327	0.5	12	0.2

<sup>&</sup>lt;sup>1</sup> This table reflects the 66,873 cases sentenced nationally in fiscal year 2017, 4,966 of which were from district courts in the Fourth Circuit. Of these, 607 cases nationally and 139 cases from courts in the Fourth Circuit were excluded because information was missing from the submitted documents that prevented the comparison of the sentence and the guideline range. Descriptions of variables used in this table are provided in Appendix A.

<sup>&</sup>lt;sup>2</sup> All cases with departures in which the court did not indicate as a reason either *United States v. Booker*, 18 U.S.C. § 3553, or a factor or reason specifically prohibited in the provisions, policy statements, or commentary of the *Guidelines Manual*.

<sup>&</sup>lt;sup>3</sup> All cases sentenced outside of the guideline range in which the court indicated both a departure (see footnote 2) and a reference to either *United States v. Booker*, 18 U.S.C. § 3553, or related factors as a reason for sentencing outside of the guideline system.

<sup>&</sup>lt;sup>4</sup> All cases sentenced outside of the guideline range in which no departure was indicated and in which the court cited *United States v. Booker*, 18 U.S.C. § 3553, or related factors as one of the reasons for sentencing outside of the guideline system.

<sup>&</sup>lt;sup>5</sup> All cases sentenced outside of the guideline range that could not be classified into any of the three previous outside of the range categories. This category includes cases in which no reason was provided for a sentence outside of the guideline range.

<sup>&</sup>lt;sup>6</sup> Cases in which a reason for the sentence indicated that the prosecution initiated, proposed, or stipulated to a sentence outside of the guideline range, either pursuant to a plea agreement or as part of a non-plea negotiation with the defendant.

Table N-5

	Natio	National		Fifth Circuit	
	N	%	N	%	
TOTAL CASES	66,266	100.0	16,589	100.0	
CASES SENTENCED WITHIN GUIDELINE RANGE	32,552	49.1	10,795	65.1	
CASES SENTENCED ABOVE GUIDELINE RANGE	1,950	2.9	654	3.9	
DEPARTURE ABOVE GUIDELINE RANGE	456	0.7	151	0.9	
Upward Departure From Guideline Range <sup>2</sup>	352	0.5	120	0.7	
Upward Departure With <i>Booker</i> /18 U.S.C. § 3553 <sup>3</sup>	104	0.2	31	0.2	
OTHERWISE ABOVE GUIDELINE RANGE	1,494	2.3	503	3.0	
Above Guideline Range With <i>Booker</i> /18 U.S.C. § 3553 <sup>4</sup>	1,411	2.1	481	2.9	
All Remaining Cases Above Guideline Range <sup>5</sup>	83	0.1	22	0.1	
GOVERNMENT SPONSORED BELOW RANGE <sup>6</sup>	18,417	27.8	2,322	14.0	
§5K1.1 Substantial Assistance Departure	7,128	10.8	1,211	7.3	
§5K3.1 Early Disposition Program Departure	5,828	8.8	615	3.7	
Other Government Sponsored Below Range	5,461	8.2	496	3.0	
NON-GOVERNMENT SPONSORED BELOW RANGE	13,347	20.1	2,818	17.0	
DEPARTURE BELOW GUIDELINE RANGE	1,563	2.4	668	4.0	
Downward Departure From Guideline Range <sup>2</sup>	1,142	1.7	624	3.8	
Downward Departure With <i>Booker</i> /18 U.S.C. § 3553 <sup>3</sup>	421	0.6	44	0.3	
OTHERWISE BELOW GUIDELINE RANGE	11,784	17.8	2,150	13.0	
Below Guideline Range With <i>Booker</i> /18 U.S.C. § 3553 <sup>4</sup>	11,457	17.3	2,058	12.4	
All Remaining Cases Below Guideline Range <sup>5</sup>	327	0.5	92	0.6	

<sup>&</sup>lt;sup>1</sup> This table reflects the 66,873 cases sentenced nationally in fiscal year 2017, 16,712 of which were from district courts in the Fifth Circuit. Of these, 607 cases nationally and 123 cases from courts in the Fifth Circuit were excluded because information was missing from the submitted documents that prevented the comparison of the sentence and the guideline range. Descriptions of variables used in this table are provided in Appendix A.

<sup>&</sup>lt;sup>2</sup> All cases with departures in which the court did not indicate as a reason either *United States v. Booker*, 18 U.S.C. § 3553, or a factor or reason specifically prohibited in the provisions, policy statements, or commentary of the *Guidelines Manual*.

<sup>&</sup>lt;sup>3</sup> All cases sentenced outside of the guideline range in which the court indicated both a departure (see footnote 2) and a reference to either *United States v. Booker*, 18 U.S.C. § 3553, or related factors as a reason for sentencing outside of the guideline system.

<sup>&</sup>lt;sup>4</sup> All cases sentenced outside of the guideline range in which no departure was indicated and in which the court cited *United States v. Booker*, 18 U.S.C. § 3553, or related factors as one of the reasons for sentencing outside of the guideline system.

<sup>&</sup>lt;sup>5</sup> All cases sentenced outside of the guideline range that could not be classified into any of the three previous outside of the range categories. This category includes cases in which no reason was provided for a sentence outside of the guideline range.

<sup>&</sup>lt;sup>6</sup> Cases in which a reason for the sentence indicated that the prosecution initiated, proposed, or stipulated to a sentence outside of the guideline range, either pursuant to a plea agreement or as part of a non-plea negotiation with the defendant.

Table N-6

	Natio	nal	Sixth Circuit	
	N	%	N	%
TOTAL CASES	66,266	100.0	4,205	100.0
CASES SENTENCED WITHIN GUIDELINE RANGE	32,552	49.1	1,795	42.7
CASES SENTENCED ABOVE GUIDELINE RANGE	1,950	2.9	103	2.4
DEPARTURE ABOVE GUIDELINE RANGE	456	0.7	30	0.7
Upward Departure From Guideline Range <sup>2</sup>	352	0.5	19	0.5
Upward Departure With <i>Booker</i> /18 U.S.C. § 3553 <sup>3</sup>	104	0.2	11	0.3
OTHERWISE ABOVE GUIDELINE RANGE	1,494	2.3	73	1.7
Above Guideline Range With <i>Booker</i> /18 U.S.C. § 3553 <sup>4</sup>	1,411	2.1	69	1.6
All Remaining Cases Above Guideline Range <sup>5</sup>	83	0.1	4	0.1
GOVERNMENT SPONSORED BELOW RANGE <sup>6</sup>	18,417	27.8	1,308	31.1
§5K1.1 Substantial Assistance Departure	7,128	10.8	845	20.1
§5K3.1 Early Disposition Program Departure	5,828	8.8	11	0.3
Other Government Sponsored Below Range	5,461	8.2	452	10.7
NON-GOVERNMENT SPONSORED BELOW RANGE	13,347	20.1	999	23.8
DEPARTURE BELOW GUIDELINE RANGE	1,563	2.4	100	2.4
Downward Departure From Guideline Range <sup>2</sup>	1,142	1.7	52	1.2
Downward Departure With <i>Booker</i> /18 U.S.C. § 3553 <sup>3</sup>	421	0.6	48	1.1
OTHERWISE BELOW GUIDELINE RANGE	11,784	17.8	899	21.4
Below Guideline Range With <i>Booker</i> /18 U.S.C. § 3553 <sup>4</sup>	11,457	17.3	892	21.2
All Remaining Cases Below Guideline Range <sup>5</sup>	327	0.5	7	0.2

<sup>&</sup>lt;sup>1</sup> This table reflects the 66,873 cases sentenced nationally in fiscal year 2017, 4,249 of which were from district courts in the Sixth Circuit. Of these, 607 cases nationally and 44 cases from courts in the Sixth Circuit were excluded because information was missing from the submitted documents that prevented the comparison of the sentence and the guideline range. Descriptions of variables used in this table are provided in Appendix A.

<sup>&</sup>lt;sup>2</sup> All cases with departures in which the court did not indicate as a reason either *United States v. Booker*, 18 U.S.C. § 3553, or a factor or reason specifically prohibited in the provisions, policy statements, or commentary of the *Guidelines Manual*.

<sup>&</sup>lt;sup>3</sup> All cases sentenced outside of the guideline range in which the court indicated both a departure (see footnote 2) and a reference to either *United States v. Booker*, 18 U.S.C. § 3553, or related factors as a reason for sentencing outside of the guideline system.

<sup>&</sup>lt;sup>4</sup> All cases sentenced outside of the guideline range in which no departure was indicated and in which the court cited *United States v. Booker*, 18 U.S.C. § 3553, or related factors as one of the reasons for sentencing outside of the guideline system.

<sup>&</sup>lt;sup>5</sup> All cases sentenced outside of the guideline range that could not be classified into any of the three previous outside of the range categories. This category includes cases in which no reason was provided for a sentence outside of the guideline range.

<sup>&</sup>lt;sup>6</sup> Cases in which a reason for the sentence indicated that the prosecution initiated, proposed, or stipulated to a sentence outside of the guideline range, either pursuant to a plea agreement or as part of a non-plea negotiation with the defendant.

Table N-7

	Natio	nal	<b>Seventh Circuit</b>	
	N	%	N	%
TOTAL CASES	66,266	100.0	2,279	100.0
CASES SENTENCED WITHIN GUIDELINE RANGE	32,552	49.1	818	35.9
CASES SENTENCED ABOVE GUIDELINE RANGE	1,950	2.9	54	2.4
DEPARTURE ABOVE GUIDELINE RANGE	456	0.7	8	0.4
Upward Departure From Guideline Range <sup>2</sup>	352	0.5	7	0.3
Upward Departure With <i>Booker</i> /18 U.S.C. § 3553 <sup>3</sup>	104	0.2	1	0.0
OTHERWISE ABOVE GUIDELINE RANGE	1,494	2.3	46	2.0
Above Guideline Range With <i>Booker</i> /18 U.S.C. § 3553 <sup>4</sup>	1,411	2.1	46	2.0
All Remaining Cases Above Guideline Range <sup>5</sup>	83	0.1	0	0.0
GOVERNMENT SPONSORED BELOW RANGE <sup>6</sup>	18,417	27.8	576	25.3
§5K1.1 Substantial Assistance Departure	7,128	10.8	313	13.7
§5K3.1 Early Disposition Program Departure	5,828	8.8	0	0.0
Other Government Sponsored Below Range	5,461	8.2	263	11.5
NON-GOVERNMENT SPONSORED BELOW RANGE	13,347	20.1	831	36.5
DEPARTURE BELOW GUIDELINE RANGE	1,563	2.4	75	3.3
Downward Departure From Guideline Range <sup>2</sup>	1,142	1.7	40	1.8
Downward Departure With <i>Booker</i> /18 U.S.C. § 3553 <sup>3</sup>	421	0.6	35	1.5
OTHERWISE BELOW GUIDELINE RANGE	11,784	17.8	756	33.2
Below Guideline Range With <i>Booker</i> /18 U.S.C. § 3553 <sup>4</sup>	11,457	17.3	735	32.3
All Remaining Cases Below Guideline Range <sup>5</sup>	327	0.5	21	0.9

<sup>&</sup>lt;sup>1</sup> This table reflects the 66,873 cases sentenced nationally in fiscal year 2017, 2,288 of which were from district courts in the Seventh Circuit. Of these, 607 cases nationally and nine cases from courts in the Seventh Circuit were excluded because information was missing from the submitted documents that prevented the comparison of the sentence and the guideline range. Descriptions of variables used in this table are provided in Appendix A.

<sup>&</sup>lt;sup>2</sup> All cases with departures in which the court did not indicate as a reason either *United States v. Booker*, 18 U.S.C. § 3553, or a factor or reason specifically prohibited in the provisions, policy statements, or commentary of the *Guidelines Manual*.

<sup>&</sup>lt;sup>3</sup> All cases sentenced outside of the guideline range in which the court indicated both a departure (see footnote 2) and a reference to either *United States v. Booker*, 18 U.S.C. § 3553, or related factors as a reason for sentencing outside of the guideline system.

<sup>&</sup>lt;sup>4</sup> All cases sentenced outside of the guideline range in which no departure was indicated and in which the court cited *United States v. Booker*, 18 U.S.C. § 3553, or related factors as one of the reasons for sentencing outside of the guideline system.

<sup>&</sup>lt;sup>5</sup> All cases sentenced outside of the guideline range that could not be classified into any of the three previous outside of the range categories. This category includes cases in which no reason was provided for a sentence outside of the guideline range.

<sup>&</sup>lt;sup>6</sup> Cases in which a reason for the sentence indicated that the prosecution initiated, proposed, or stipulated to a sentence outside of the guideline range, either pursuant to a plea agreement or as part of a non-plea negotiation with the defendant.

Table N-8

	Natio	nal	<b>Eighth Circuit</b>	
	N	%	N	%
TOTAL CASES	66,266	100.0	4,704	100.0
CASES SENTENCED WITHIN GUIDELINE RANGE	32,552	49.1	2,217	47.1
CASES SENTENCED ABOVE GUIDELINE RANGE	1,950	2.9	195	4.1
DEPARTURE ABOVE GUIDELINE RANGE	456	0.7	40	0.9
Upward Departure From Guideline Range <sup>2</sup>	352	0.5	29	0.6
Upward Departure With <i>Booker</i> /18 U.S.C. § 3553 <sup>3</sup>	104	0.2	11	0.2
OTHERWISE ABOVE GUIDELINE RANGE	1,494	2.3	155	3.3
Above Guideline Range With <i>Booker</i> /18 U.S.C. § 3553 <sup>4</sup>	1,411	2.1	152	3.2
All Remaining Cases Above Guideline Range <sup>5</sup>	83	0.1	3	0.1
GOVERNMENT SPONSORED BELOW RANGE <sup>6</sup>	18,417	27.8	1,062	22.6
§5K1.1 Substantial Assistance Departure	7,128	10.8	577	12.3
§5K3.1 Early Disposition Program Departure	5,828	8.8	69	1.5
Other Government Sponsored Below Range	5,461	8.2	416	8.8
NON-GOVERNMENT SPONSORED BELOW RANGE	13,347	20.1	1,230	26.1
DEPARTURE BELOW GUIDELINE RANGE	1,563	2.4	67	1.4
Downward Departure From Guideline Range <sup>2</sup>	1,142	1.7	31	0.7
Downward Departure With <i>Booker</i> /18 U.S.C. § 3553 <sup>3</sup>	421	0.6	36	0.8
OTHERWISE BELOW GUIDELINE RANGE	11,784	17.8	1,163	24.7
Below Guideline Range With <i>Booker</i> /18 U.S.C. § 3553 <sup>4</sup>	11,457	17.3	1,142	24.3
All Remaining Cases Below Guideline Range <sup>5</sup>	327	0.5	21	0.4

<sup>&</sup>lt;sup>1</sup> This table reflects the 66,873 cases sentenced nationally in fiscal year 2017, 4,709 of which were from district courts in the Eighth Circuit. Of these, 607 cases nationally and five cases from courts in the Eighth Circuit were excluded because information was missing from the submitted documents that prevented the comparison of the sentence and the guideline range. Descriptions of variables used in this table are provided in Appendix A.

<sup>&</sup>lt;sup>2</sup> All cases with departures in which the court did not indicate as a reason either *United States v. Booker*, 18 U.S.C. § 3553, or a factor or reason specifically prohibited in the provisions, policy statements, or commentary of the *Guidelines Manual*.

<sup>&</sup>lt;sup>3</sup> All cases sentenced outside of the guideline range in which the court indicated both a departure (see footnote 2) and a reference to either *United States v. Booker*, 18 U.S.C. § 3553, or related factors as a reason for sentencing outside of the guideline system.

<sup>&</sup>lt;sup>4</sup> All cases sentenced outside of the guideline range in which no departure was indicated and in which the court cited *United States v. Booker*, 18 U.S.C. § 3553, or related factors as one of the reasons for sentencing outside of the guideline system.

<sup>&</sup>lt;sup>5</sup> All cases sentenced outside of the guideline range that could not be classified into any of the three previous outside of the range categories. This category includes cases in which no reason was provided for a sentence outside of the guideline range.

<sup>&</sup>lt;sup>6</sup> Cases in which a reason for the sentence indicated that the prosecution initiated, proposed, or stipulated to a sentence outside of the guideline range, either pursuant to a plea agreement or as part of a non-plea negotiation with the defendant.

Table N-9

	National		<b>Ninth Circuit</b>	
	N	%	N	%
TOTAL CASES	66,266	100.0	13,049	100.0
CASES SENTENCED WITHIN GUIDELINE RANGE	32,552	49.1	4,524	34.7
CASES SENTENCED ABOVE GUIDELINE RANGE	1,950	2.9	351	2.7
DEPARTURE ABOVE GUIDELINE RANGE	456	0.7	89	0.7
Upward Departure From Guideline Range <sup>2</sup>	352	0.5	74	0.6
Upward Departure With <i>Booker</i> /18 U.S.C. § 3553 <sup>3</sup>	104	0.2	15	0.1
OTHERWISE ABOVE GUIDELINE RANGE	1,494	2.3	262	2.0
Above Guideline Range With <i>Booker</i> /18 U.S.C. § 3553 <sup>4</sup>	1,411	2.1	243	1.9
All Remaining Cases Above Guideline Range <sup>5</sup>	83	0.1	19	0.1
GOVERNMENT SPONSORED BELOW RANGE <sup>6</sup>	18,417	27.8	6,418	49.2
§5K1.1 Substantial Assistance Departure	7,128	10.8	928	7.1
§5K3.1 Early Disposition Program Departure	5,828	8.8	3,925	30.1
Other Government Sponsored Below Range	5,461	8.2	1,565	12.0
NON-GOVERNMENT SPONSORED BELOW RANGE	13,347	20.1	1,756	13.5
DEPARTURE BELOW GUIDELINE RANGE	1,563	2.4	204	1.6
Downward Departure From Guideline Range <sup>2</sup>	1,142	1.7	134	1.0
Downward Departure With <i>Booker</i> /18 U.S.C. § 3553 <sup>3</sup>	421	0.6	70	0.5
OTHERWISE BELOW GUIDELINE RANGE	11,784	17.8	1,552	11.9
Below Guideline Range With <i>Booker</i> /18 U.S.C. § 3553 <sup>4</sup>	11,457	17.3	1,471	11.3
All Remaining Cases Below Guideline Range <sup>5</sup>	327	0.5	81	0.6

<sup>&</sup>lt;sup>1</sup> This table reflects the 66,873 cases sentenced nationally in fiscal year 2017, 13,122 of which were from district courts in the Ninth Circuit. Of these, 607 cases nationally and 73 cases from courts in the Ninth Circuit were excluded because information was missing from the submitted documents that prevented the comparison of the sentence and the guideline range. Descriptions of variables used in this table are provided in Appendix A.

<sup>&</sup>lt;sup>2</sup> All cases with departures in which the court did not indicate as a reason either *United States v. Booker*, 18 U.S.C. § 3553, or a factor or reason specifically prohibited in the provisions, policy statements, or commentary of the *Guidelines Manual*.

<sup>&</sup>lt;sup>3</sup> All cases sentenced outside of the guideline range in which the court indicated both a departure (see footnote 2) and a reference to either *United States v. Booker*, 18 U.S.C. § 3553, or related factors as a reason for sentencing outside of the guideline system.

<sup>&</sup>lt;sup>4</sup> All cases sentenced outside of the guideline range in which no departure was indicated and in which the court cited *United States v. Booker*, 18 U.S.C. § 3553, or related factors as one of the reasons for sentencing outside of the guideline system.

<sup>&</sup>lt;sup>5</sup> All cases sentenced outside of the guideline range that could not be classified into any of the three previous outside of the range categories. This category includes cases in which no reason was provided for a sentence outside of the guideline range.

<sup>&</sup>lt;sup>6</sup> Cases in which a reason for the sentence indicated that the prosecution initiated, proposed, or stipulated to a sentence outside of the guideline range, either pursuant to a plea agreement or as part of a non-plea negotiation with the defendant.

Table N-10

National		<b>Tenth Circuit</b>	
N	%	N	%
66,266	100.0	6,308	100.0
32,552	49.1	3,327	52.7
1,950	2.9	92	1.5
456	0.7	28	0.4
352	0.5	24	0.4
104	0.2	4	0.1
1,494	2.3	64	1.0
1,411	2.1	60	1.0
83	0.1	4	0.1
18,417	27.8	2,135	33.8
7,128	10.8	307	4.9
5,828	8.8	1,150	18.2
5,461	8.2	678	10.7
13,347	20.1	754	12.0
1,563	2.4	71	1.1
1,142	1.7	45	0.7
421	0.6	26	0.4
11,784	17.8	683	10.8
11,457	17.3	668	10.6
327	0.5	15	0.2
	N 66,266 32,552 1,950 456 352 104 1,494 1,411 83 18,417 7,128 5,828 5,461 13,347 1,563 1,142 421 11,784 11,457	N         %           66,266         100.0           32,552         49.1           1,950         2.9           456         0.7           352         0.5           104         0.2           1,494         2.3           1,411         2.1           83         0.1           18,417         27.8           7,128         10.8           5,828         8.8           5,461         8.2           13,347         20.1           1,563         2.4           1,142         1.7           421         0.6           11,784         17.8           11,457         17.3	N         %         N           66,266         100.0         6,308           32,552         49.1         3,327           1,950         2.9         92           456         0.7         28           352         0.5         24           104         0.2         4           1,494         2.3         64           1,411         2.1         60           83         0.1         4           18,417         27.8         2,135           7,128         10.8         307           5,828         8.8         1,150           5,461         8.2         678           13,347         20.1         754           1,142         1.7         45           421         0.6         26           11,784         17.8         683           11,457         17.3         668

<sup>&</sup>lt;sup>1</sup> This table reflects the 66,873 cases sentenced nationally in fiscal year 2017, 6,346 of which were from district courts in the Tenth Circuit. Of these, 607 cases nationally and 38 cases from courts in the Tenth Circuit were excluded because information was missing from the submitted documents that prevented the comparison of the sentence and the guideline range. Descriptions of variables used in this table are provided in Appendix A.

<sup>&</sup>lt;sup>2</sup> All cases with departures in which the court did not indicate as a reason either *United States v. Booker*, 18 U.S.C. § 3553, or a factor or reason specifically prohibited in the provisions, policy statements, or commentary of the *Guidelines Manual*.

<sup>&</sup>lt;sup>3</sup> All cases sentenced outside of the guideline range in which the court indicated both a departure (see footnote 2) and a reference to either *United States v. Booker*, 18 U.S.C. § 3553, or related factors as a reason for sentencing outside of the guideline system.

<sup>&</sup>lt;sup>4</sup> All cases sentenced outside of the guideline range in which no departure was indicated and in which the court cited *United States v. Booker*, 18 U.S.C. § 3553, or related factors as one of the reasons for sentencing outside of the guideline system.

<sup>&</sup>lt;sup>5</sup> All cases sentenced outside of the guideline range that could not be classified into any of the three previous outside of the range categories. This category includes cases in which no reason was provided for a sentence outside of the guideline range.

<sup>&</sup>lt;sup>6</sup> Cases in which a reason for the sentence indicated that the prosecution initiated, proposed, or stipulated to a sentence outside of the guideline range, either pursuant to a plea agreement or as part of a non-plea negotiation with the defendant.

Table N-11

National		Eleventh Circuit		
	N	%	N	%
TOTAL CASES	66,266	100.0	6,396	100.0
CASES SENTENCED WITHIN GUIDELINE RANGE	32,552	49.1	3,475	54.3
CASES SENTENCED ABOVE GUIDELINE RANGE	1,950	2.9	124	1.9
DEPARTURE ABOVE GUIDELINE RANGE	456	0.7	17	0.3
Upward Departure From Guideline Range <sup>2</sup>	352	0.5	12	0.2
Upward Departure With <i>Booker</i> /18 U.S.C. § 3553 <sup>3</sup>	104	0.2	5	0.1
OTHERWISE ABOVE GUIDELINE RANGE	1,494	2.3	107	1.6
Above Guideline Range With <i>Booker</i> /18 U.S.C. § 3553 <sup>4</sup>	1,411	2.1	99	1.5
All Remaining Cases Above Guideline Range <sup>5</sup>	83	0.1	8	0.1
GOVERNMENT SPONSORED BELOW RANGE <sup>6</sup>	18,417	27.8	1,242	19.5
§5K1.1 Substantial Assistance Departure	7,128	10.8	851	13.3
§5K3.1 Early Disposition Program Departure	5,828	8.8	16	0.3
Other Government Sponsored Below Range	5,461	8.2	375	5.9
NON-GOVERNMENT SPONSORED BELOW RANGE	13,347	20.1	1,555	24.3
DEPARTURE BELOW GUIDELINE RANGE	1,563	2.4	65	1.0
Downward Departure From Guideline Range <sup>2</sup>	1,142	1.7	31	0.5
Downward Departure With <i>Booker</i> /18 U.S.C. § 3553 <sup>3</sup>	421	0.6	34	0.5
OTHERWISE BELOW GUIDELINE RANGE	11,784	17.8	1,490	23.3
Below Guideline Range With Booker/18 U.S.C. § 3553 <sup>4</sup>	11,457	17.3	1,468	23.0
All Remaining Cases Below Guideline Range <sup>5</sup>	327	0.5	22	0.3

<sup>&</sup>lt;sup>1</sup> This table reflects the 66,873 cases sentenced nationally in fiscal year 2017, 6,542 of which were from district courts in the Eleventh Circuit. Of these, 607 cases nationally and 146 cases from courts in the Eleventh Circuit were excluded because information was missing from the submitted documents that prevented the comparison of the sentence and the guideline range. Descriptions of variables used in this table are provided in Appendix A.

<sup>&</sup>lt;sup>2</sup> All cases with departures in which the court did not indicate as a reason either *United States v. Booker*, 18 U.S.C. § 3553, or a factor or reason specifically prohibited in the provisions, policy statements, or commentary of the *Guidelines Manual*.

<sup>&</sup>lt;sup>3</sup> All cases sentenced outside of the guideline range in which the court indicated both a departure (see footnote 2) and a reference to either *United States v. Booker*, 18 U.S.C. § 3553, or related factors as a reason for sentencing outside of the guideline system.

<sup>&</sup>lt;sup>4</sup> All cases sentenced outside of the guideline range in which no departure was indicated and in which the court cited *United States v. Booker*, 18 U.S.C. § 3553, or related factors as one of the reasons for sentencing outside of the guideline system.

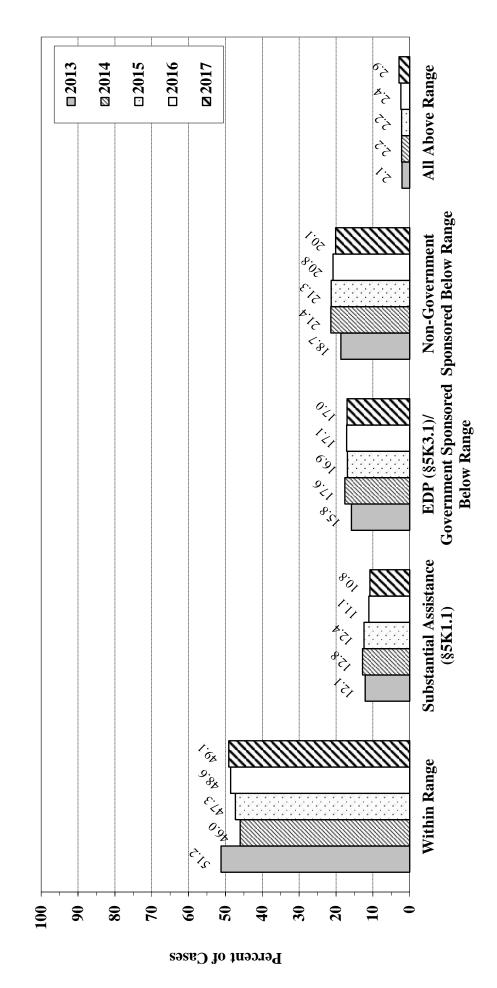
<sup>&</sup>lt;sup>5</sup> All cases sentenced outside of the guideline range that could not be classified into any of the three previous outside of the range categories. This category includes cases in which no reason was provided for a sentence outside of the guideline range.

<sup>&</sup>lt;sup>6</sup> Cases in which a reason for the sentence indicated that the prosecution initiated, proposed, or stipulated to a sentence outside of the guideline range, either pursuant to a plea agreement or as part of a non-plea negotiation with the defendant.

Figure G

# COMPARISON OF SENTENCE IMPOSED AND POSITION OF SENTENCE RELATIVE TO THE GUIDELINE RANGE BY YEAR<sup>1</sup>





<sup>1</sup> Departure information represents all guideline cases for which complete court data were available. Descriptions of variables used in this figure are provided in Appendix A.

SOURCE: U.S. Sentencing Commission, 2013 - 2017 Datafiles, USSCFY13 - USSCFY17.

Table 24

REASONS GIVEN BY SENTENCING COURTS FOR UPWARD DEPARTURES FROM THE GUIDELINE RANGE<sup>1</sup>
Fiscal Year 2017

REASONS	N	%
Criminal history issues	292	47.6
Dismissed and uncharged conduct (§5K2.21)	61	10.0
Pursuant to plea agreement	60	9.8
General aggravating circumstances (§5K2.0)	53	8.6
Criminal history issues in application of §2L1.2	26	4.2
Extreme conduct (§5K2.8)	13	2.1
General guideline adequacy issues	13	2.1
Death (§5K2.1)	12	2.0
Physical injury (§5K2.2)	10	1.6
Weapons/dangerous instrumentalities (§5K2.6)	10	1.6
Propensity for violence	8	1.3
Insufficient documentation provided on SOR to determine reason	7	1.1
Conduct while on release, bond, or supervision	5	0.8
Age or health of sex offenders (§5K2.22)	3	0.5
Extreme psychological injury (§5K2.3)	2	0.3
Property damage or loss (§5K2.5)	2	0.3
Public welfare (§5K2.14)	2	0.3
Discharge terms of imprisonment (§5K2.23)	2	0.3
Cultural assimilation	2	0.3
Sufficient punishment	2	0.3
Ongoing nature of activity	2	0.3
Lack of remorse	2	0.3
Other	24	3.9
TOTAL	613	100.0

<sup>&</sup>lt;sup>1</sup> Of the 66,873 cases, 352 received an upward departure from the guideline range. Courts may cite multiple reasons for sentencing outside the guideline range; consequently, the total number of reasons cited generally exceeds the total number of cases. In this table, 613 reasons were cited for the 352 cases. In seven cases where the SOR was received, there was insufficient documentation provided to determine some of the reasons for the sentence. The "Other" category includes all reasons cited fewer than two times among relevant cases. Descriptions of the variables used in this table are provided in Appendix A.

Table 24A

REASONS GIVEN BY SENTENCING COURTS FOR UPWARD DEPARTURES WITH *BOOKER*/18 U.S.C. § 3553<sup>1</sup>

#### Fiscal Year 2017

REASONS	N	%
Criminal history issues	140	19.4
Reflect seriousness of offense/promotes respect for law/just punishment	64	8.9
Afford adequate deterrence to criminal conduct	61	8.5
Protect public from further crimes	56	7.8
The nature and circumstance of the offense pursuant to 18 U.S.C. § 3553(a)(1)	55	7.6
The history and characteristics of the defendant pursuant to 18 U.S.C. § 3553(a)(1)	51	7.1
General aggravating circumstances (§5K2.0)	32	4.4
Dismissed and uncharged conduct (§5K2.21)	20	2.8
Extreme conduct (§5K2.8)	18	2.5
Insufficient documentation provided on SOR to determine reason	16	2.2
Victim impact	14	1.9
Avoid unwarranted sentencing disparity	13	1.8
Physical injury (§5K2.2)	12	1.7
Propensity for violence	12	1.7
General guideline adequacy issues	11	1.5
Death (§5K2.1)	10	1.4
Weapons/dangerous instrumentalities (§5K2.6)	8	1.1
Drug dependence and alcohol abuse (§5H1.4)	7	1.0
Pursuant to plea agreement	7	1.0
Role in the offense	7	1.0
Circumstance not considered by guidelines	6	0.8
Deterrence	6	0.8
Conduct while on release, bond, or supervision	5	0.7
18 U.S.C. § 3553(a)	5	0.7
Violent street gang (§5K2.18)	4	0.6
Sufficient punishment	4	0.6
Excerpt from 18 U.S.C. § 3553(a)	4	0.6
Criminal history issues in application of §2L1.2	4	0.6
Mental and emotional conditions	4	0.6
Other	65	9.0
TOTAL	721	100.0

Of the 66,873 cases, 104 received an upward departure from the guideline range with *Booker*/18 U.S.C. § 3553. Courts may cite multiple reasons for sentencing outside the guideline range; consequently, the total number of reasons cited generally exceeds the total number of cases. In this table, 721 reasons were cited for the 104 cases. In 16 cases where the SOR was received, there was insufficient documentation provided to determine some of the reasons for the sentence. The "Other" category includes all reasons cited fewer than four times among relevant cases. Descriptions of the variables used in this table are provided in Appendix A.

Table 24B

REASONS GIVEN BY SENTENCING COURTS FOR SENTENCES ABOVE
THE GUIDELINE RANGE WITH *BOOKER*/18 U.S.C. § 3553<sup>1</sup>
Fiscal Year 2017

REASONS	N	%
Reflect seriousness of offense/promotes respect for law/just punishment	947	14.8
Afford adequate deterrence to criminal conduct	816	12.7
Protect public from further crimes	755	11.8
Criminal history issues	646	10.1
The nature and circumstance of the offense pursuant to 18 U.S.C. § 3553(a)(1)	569	8.9
The history and characteristics of the defendant pursuant to 18 U.S.C. § 3553(a)(1)	557	8.7
Pursuant to plea agreement	217	3.4
General aggravating circumstances (§5K2.0)	183	2.9
Nature and circumstance of offense/history of defendant	170	2.7
Avoid unwarranted sentencing disparity	115	1.8
Victim impact	105	1.6
Dismissed and uncharged conduct (§5K2.21)	93	1.5
Role in the offense	87	1.4
Extreme conduct (§5K2.8)	82	1.3
Provide correctional treatment pursuant to 18 U.S.C. § 3553(a)(2)(D)	80	1.2
Propensity for violence	80	1.2
Provide educational or vocational training	79	1.2
Insufficient documentation provided on SOR to determine reason	66	1.0
Drug dependence and alcohol abuse (§5H1.4)	47	0.7
Lack of remorse	37	0.6
General guideline adequacy issues	36	0.6
Provide medical care	35	0.5
Conduct while on release, bond, or supervision	34	0.5
Age (§5H1.1)	28	0.4
Mental and emotional conditions	28	0.4
Provide restitution to any victims	20	0.3
Provide defendant with educational or vocational training/medical care	19	0.3
Death (§5K2.1)	19	0.3
Weapons/dangerous instrumentalities (§5K2.6)	19	0.3
Mens Rea	19	0.3
Acceptance of responsibility	17	0.3
Other	401	6.3
TOTAL	6,406	100.0

Of the 66,873 cases, 1,411 were sentenced above the guideline range with *Booker/*18 U.S.C. § 3553. Courts may cite multiple reasons for sentencing outside the guideline range; consequently, the total number of reasons cited generally exceeds the total number of cases. In this table, 6,406 reasons were cited for the 1,411 cases. In 66 cases where the SOR was received, there was insufficient documentation provided to determine some of the reasons for the sentence. The "Other" category includes all reasons cited fewer than 16 times among relevant cases. Descriptions of the variables used in this table are provided in Appendix A.

Table 25

REASONS GIVEN BY SENTENCING COURTS FOR DOWNWARD DEPARTURES FROM THE GUIDELINE RANGE<sup>1</sup>
Fiscal Year 2017

REASONS	N	%
Criminal history issues	744	32.3
General mitigating circumstances (§5K2.0)	332	14.4
Family ties and responsibilities (§5H1.6)	224	9.7
Mental and emotional conditions	94	4.1
Aberrant behavior (§5K2.20)	86	3.7
Age (§5H1.1)	78	3.4
Physical condition (§5H1.4)	74	3.2
Criminal history issues in application of §2L1.2	66	2.9
Previous employment record (§5H1.5)	40	1.7
Discharged terms of imprisonment (§5K2.23)	40	1.7
Time served/U.S. v. Barrera-Saucedo	37	1.6
Cultural assimilation	31	1.3
Rehabilitation	30	1.3
Insufficient documentation provided on SOR to determine reason	24	1.0
Party motion/agreement/consent (reason unspecified)	22	1.0
Role in the offense	20	0.9
Coercion and duress (§5K2.12)	19	0.8
Lack of youthful guidance/tragic or troubled childhood	19	0.8
Educational and vocational skills (§5H1.2)	18	0.8
Drug dependence/alcohol abuse (§5H1.4)	18	0.8
Low likelihood of recidivism/not a risk to community	14	0.6
General guideline adequacy issues	14	0.6
Convictions on related counts (§5G1.3)	14	0.6
Diminished capacity (§5K2.13)	12	0.5
Conduct while on release, bond, or supervision	11	0.5
Military record	11	0.5
Cooperation without motion (not §5K1.1)	11	0.5
Charitable service/good works	11	0.5
Not representative of the heartland	9	0.4
Deportation	8	0.3
Victim's conduct (§5K2.10)	7	0.3
Mitigating factors regarding illegal entry	7	0.3
Other	159	6.9
TOTAL	2,304	100.0

<sup>&</sup>lt;sup>1</sup> Of the 66,873 cases, 1,142 received a downward departure from the guideline range. Courts may cite multiple reasons for sentencing outside the guideline range; consequently, the total number of reasons cited generally exceeds the total number of cases. In this table, 2,304 reasons were cited for the 1,142 cases. In 24 cases where the SOR was received, there was insufficient documentation provided to determine some of the reasons for the sentence. The "Other" category includes all reasons cited fewer than seven times among relevant cases. Descriptions of the variables used in this table are provided in Appendix A.

Table 25A

# REASONS GIVEN BY SENTENCING COURTS FOR DOWNWARD DEPARTURES WITH *BOOKER* /18 U.S.C. § 3553<sup>1</sup> Fiscal Year 2017

REASONS	N	%
Criminal history issues	312	11.6
The history and characteristics of the defendant pursuant to 18 U.S.C. § 3553(a)(1)	210	7.8
Reflect seriousness of offense/promotes respect for law/just punishment	158	5.9
Family ties and responsibilities (§5H1.6)	142	5.3
The nature and circumstance of the offense pursuant to 18 U.S.C. § 3553(a)(1)	130	4.8
Afford adequate deterrence to criminal conduct	122	4.5
Age (§5H1.1)	104	3.9
Avoid unwarranted sentencing disparity	101	3.8
Mental and emotional conditions	94	3.5
Insufficient documentation provided on SOR to determine reason	82	3.0
Physical condition (§5H1.4)	73	2.7
General mitigating circumstances (§5K2.0)	66	2.5
Role in the offense	65	2.4
Protect public from further crimes	63	2.3
Acceptance of responsibility	57	2.1
Previous employment record (§5H1.5)	48	1.8
Drug dependence/alcohol abuse (§5H1.4)	47	1.7
Nonviolent offense/offender	46	1.7
Remorse	46	1.7
Lack of youthful guidance/tragic or troubled childhood	41	1.5
Aberrant behavior (§5K2.20)	34	1.3
Provide educational or vocational training	34	1.3
Pre-sentence rehabilitation	32	1.2
Provide correctional treatment pursuant to 18 U.S.C. § 3553(a)(2)(D)	31	1.2
18 U.S.C. § 3553(a)	29	1.1
Party motion/agreement/consent (reason unspecified)	26	1.0
Provide medical care	25	0.9
Community ties (§5H1.6)	24	0.9
Discharged terms of imprisonment (§5K2.23)	19	0.7
Rehabilitation	19	0.7
Time served/U.S. v. Barrera-Saucedo	18	0.7
Diminished capacity (§5K2.13)	17	0.6
Military record	16	0.6
Other	360	13.4
TOTAL	2,691	100.0

To the 66,873 cases, 421 received a downward departure from the guideline range with *Booker/*18 U.S.C. § 3553. Courts may cite multiple reasons for sentencing outside the guideline range; consequently, the total number of reasons cited generally exceeds the total number of cases. In this table, 2,691 reasons were cited for the 421 cases. In 82 cases where the SOR was received, there was insufficient documentation provided to determine some of the reasons for the sentence. The "Other" category includes all reasons cited fewer than 16 times among relevant cases. Descriptions of the variables used in this table are provided in Appendix A.

Table 25B

REASONS GIVEN BY SENTENCING COURTS FOR SENTENCES BELOW

THE GUIDELINE RANGE WITH BOOKER/18 U.S.C. § 3553<sup>1</sup>

Fiscal Year 2017

REASONS	N	%
The history and characteristics of the defendant pursuant to 18 U.S.C. § 3553(a)(1)	6,930	11.3
Reflect seriousness of offense/promotes respect for law/just punishment	5,658	9.2
Afford adequate deterrence to criminal conduct	4,693	7.6
The nature and circumstance of the offense pursuant to 18 U.S.C. § 3553(a)(1)	4,319	7.0
Criminal history issues	3,756	6.1
Family ties and responsibilities (§5H1.6)	2,922	4.7
Protect public from further crimes	2,818	4.6
Avoid unwarranted sentencing disparity	2,627	4.3
Age (§5H1.1)	1,845	3.0
Previous employment record (§5H1.5)	1,623	2.6
Role in the offense	1,505	2.4
Drug dependence/alcohol abuse (§5H1.4)	1,439	2.3
Remorse	1,344	2.2
Mental and emotional conditions	1,258	2.0
Acceptance of responsibility	1,201	2.0
General mitigating circumstances (§5K2.0)	980	1.6
Lack of youthful guidance/tragic or troubled childhood	955	1.6
Nonviolent offense/offender	931	1.5
Pre-sentence rehabilitation	828	1.3
Provide correctional treatment pursuant to 18 U.S.C. § 3553(a)(2)(D)	808	1.3
Physical condition (§5H1.4)	753	1.2
Insufficient documentation provided on SOR to determine reason	752	1.2
Provide educational or vocational training	663	1.1
Conduct while on release, bond, or supervision	654	1.1
Aberrant behavior (§5K2.20)	621	1.0
Community ties (§5H1.6)	608	1.0
Cooperation without motion (not §5K1.1)	604	1.0
Provide restitution to any victims	572	0.9
Time served/U.S. v. Barrera-Saucedo	407	0.7
Provide medical care	399	0.6
Charitable service/good works	395	0.6
Nature and circumstance of offense/history of defendant	369	0.6
Low likelihood of recidivism/not a risk to community	361	0.6
Other	5,941	9.7
TOTAL	61,539	100.0

<sup>&</sup>lt;sup>1</sup> Of the 66,873 cases, 11,457 were sentenced below the guideline range with *Booker/*18 U.S.C. § 3553. Courts may cite multiple reasons for sentencing outside the guideline range; consequently, the total number of reasons cited generally exceeds the total number of cases. In this table, 61,539 reasons were cited for the 11,457 cases. In 752 cases where the SOR was received, there was insufficient documentation provided to determine some of the reasons for the sentence. The "Other" category includes all reasons cited fewer than 350 times among relevant cases. Descriptions of the variables used in this table are provided in Appendix A.

CIRCUIT			WITH GUIDEI	LINE	UPWA		UPWA DEPART	URE	ABOV RANG	E	REMAIN ABOV	<b>E</b>
Northern   1,463   32,552   49,1   352   0.5   104   0.2   1,411   2,1   83   0,1	CIRCUIT											
District of Columbia   230   73   31.7   2   0.9   1   0.4   1   0.4   0   0.0     District of Columbia   230   73   31.7   2   0.9   1   0.4   1   0.4   0   0.0     District of Columbia   230   73   31.7   2   0.9   1   0.4   1   0.4   0   0.0     PIRST CIRCUIT   1.992   987   49.5   10   0.5   1   0.1   74   3.7   6   0.3     Maine   197   64   32.5   2   1.0   0   0.0   1   0.5   0   0.0     Massachusetts   504   157   31.2   4   0.8   0   0.0   0   1   0.5   0   0.0     Massachusetts   504   157   31.2   4   0.8   0   0.0   0   10   4.7   0   0.0     New Hampshire   212   93   43.9   0   0.0   0   0   0   0   10   4.7   0   0.0     Puerto Rico   980   647   66.0   4   0.4   1   0.1   55   5.6   6   0.6     Rhode Island   99   26   26.3   0   0.0   0   0   0   0   1   1.0   0   0     Connecticut   3.44   112   32.6   5   1.5   2   0.6   6   1.7   0   0.0     New York     Eastern   739   171   23.1   3   0.4   3   0.4   3   0.4   0.5   0     Southern   1.463   361   24.7   1   0.1   0   0.0   16   1.1   1   0   0.0     Vermont   1.78   34   19.1   0   0.0   0   0   0   0   0   0   0												
District of Columbia   230   73   31.7   2   0.9   1   0.4   1   0.4   0   0.0     FIRST CIRCUIT   1.992   987   49.5   10   0.5   1   0.1   74   3.7   6   0.3     Maine   197   64   32.5   2   1.0   0   0.0   1   0.5   0   0.0     Massachusets   504   15.7   31.2   4   0.8   0   0.0   0.0   1   0.5   0   0.0     New Hampshire   212   93   43.9   0   0.0   0   0   0   0   0   0   1   1.0   0   0.0     Puerto Rico   980   647   66.0   4   0.4   1   0.1   55   5.6   6   6.6   6.6     Rhode Island   99   26   26.3   0   0.0   0   0   0   0   1   1.0   0   0.0     SECOND CIRCUIT   3.513   1.087   30.9   14   0.4   6   0.2   40   1.1   2   0.1     Connecticut   344   112   32.6   5   1.5   2   0.6   6   1.7   0   0.0     New York   Eastern   739   171   23.1   3   0.4   3   0.4   9   1.2   0   0.0     Northem   334   179   53.6   2   0.6   1   0.3   3   0.9   0   0   0.0     Northem   1.463   361   24.7   1   0.1   0   0.0   16   1.1   1   0.1     Western   455   230   50.5   3   0.7   0   0.0   2   0.4   1   0.2     Vermont   178   34   19.1   0   0.0   0   0   0   0   0   0   0	TOTAL	66,266	32,552	49.1	352	0.5	104	0.2	1,411	2.1	83	0.1
FIRST CIRCUIT	D.C. CIRCUIT	230	73	31.7	2	0.9	1	0.4	1	0.4	0	0.0
Maine         197         64         32.5         2         1.0         0         0.0         1         0.5         0         0.0           Massachusetts         504         157         31.2         4         0.8         0         0.0         7         1.4         0         0.0           New Hampshire         212         39         34.9         0         0.0         0         0.0         10         14,7         0         0.0           Puerto Rico         980         647         66.0         4         0.4         1         0.1         55         5.6         6         0.6           Rhode Island         99         26         26.3         0         0.0         0         0         1         1.0         0         0           SECOND CIRCUIT         3,513         1,087         30.9         1.4         0.4         6         0.2         40         1.1         2         0.1           Connecticut         3,43         312         32.6         2         0.6         1.2         0.1           Norther         333         171         23.1         3         0.4         3         0.4         9         1.2<	District of Columbia	230	73	31.7	2	0.9	1	0.4	1	0.4	0	0.0
Massachusetts         504         157         31.2         4         0.8         0         0.0         7         1.4         0         0.0           New Hampshire         212         93         43.9         0         0.0         0         0.0         1.0         4.7         0         0.0           Puerto Rico         980         647         66.0         4         0.4         1         1.1         1.5         5.6         6         0           Rhode Island         99         26         26.3         3         0.0         0         0         0         1.1         1.0         0         0.0           SECOND CIRCUIT         3,513         1.087         30.9         14         0.4         6         0.2         40         1.1         2         0.0           Norther         344         112         23.6         5         1.5         2         0.6         6         1.7         0         0.0           Northern         334         179         53.6         2         0.6         1         0.3         3         0.9         0         0           Western         455         230         50.5         3	FIRST CIRCUIT	1,992	987	49.5	10	0.5	1	0.1	74	3.7	6	0.3
New Hampshire   12	Maine	197	64	32.5	2	1.0	0	0.0	1	0.5	0	0.0
Puerto Rico   980   647   66.0   4   0.4   1   0.1   55   5.6   6   0.6     Rhode Island   99   26   26.3   0   0.0   0   0   0.0   1   1.0   0   0.0     SECOND CIRCUIT   3,513   1,087   30.9   14   0.4   6   0.2   40   1.1   2   0.1     Connecticut   344   112   32.6   5   1.5   2   0.6   6   1.7   0   0.0     New York	Massachusetts	504	157	31.2	4	0.8	0	0.0	7	1.4	0	0.0
Rhode Island         99         26         26.3         0         0.0         0         0.0         1         1.0         0         0.0           SECOND CIRCUIT         3,513         1,087         30.9         14         0.4         6         0.2         40         1.1         2         0.1           Connecticut         344         112         32.6         5         1.5         2         0.6         6         1.7         0         0.0           New York         8         3         0.4         3         0.4         9         1.2         0         0.0           Northern         334         179         53.6         2         0.6         1         0.3         3         0.9         0         0           Southern         1,463         361         24.7         1         0.1         0.1         0.0         0.0         1.1         1         1         1         1         0.1         0.1         0.1         1         1.2         0         0.0         0         0         0         0         0         0         0         0         0         0         0         0         0         0         0	New Hampshire	212	93	43.9	0	0.0	0	0.0	10	4.7	0	0.0
SECOND CIRCUIT   3,513   1,087   30.9   14   0.4   6   0.2   40   1.1   2   0.1	Puerto Rico	980	647	66.0	4	0.4	1	0.1	55	5.6	6	0.6
Connecticut	Rhode Island	99	26	26.3	0	0.0	0	0.0	1	1.0	0	0.0
New York	SECOND CIRCUIT	3,513	1,087	30.9	14	0.4	6	0.2	40	1.1	2	0.1
Eastern   739	Connecticut	344	112	32.6	5	1.5	2	0.6	6	1.7	0	0.0
Northern         334         179         53.6         2         0.6         1         0.3         3         0.9         0         0.0           Southern         1,463         361         24.7         1         0.1         0         0.0         16         1.1         1         0.1           Western         455         230         50.5         3         0.7         0         0.0         2         0.4         1         0.2           Vermont         178         234         19.1         0         0.0         0         0.0         2         0.4         1         0.2           Vermont         178         828         38.1         4         0.2         3         0.1         32         1.5         3         0.1           Delaware         84         25         29.8         1         1.2         0         0.0         1         1.2         0         0.0           New Jersey         589         220         37.4         0         0.0         0         0.0         1         1.6         1         0.1           Middle         404         211         52.2         1         0.2         1	New York											
Southern         1,463         361         24.7         1         0.1         0         0.0         16         1.1         1         0.1           Western         455         230         50.5         3         0.7         0         0.0         2         0.4         1         0.2           Vermont         178         34         19.1         0         0.0         0         0.0         2         0.4         1         0.2           THIRD CIRCUIT         2,174         828         38.1         4         0.2         3         0.1         32         1.5         3         0.1           Delaware         84         25         29.8         1         1.2         0         0.0         1         1.2         0         0.0           New Jersey         589         220         37.4         0         0.0         0         0         1         1.1         1.6         0         0.0           Pennsylvania         Eastern         669         218         32.6         0         0.0         1         0.1         11         1.6         1         0.1         0.1           Middle         404	Eastern	739	171	23.1	3	0.4	3	0.4	9	1.2	0	0.0
Western Vermont         455         230         50.5         3         0.7         0         0.0         2         0.4         1         0.2           Vermont         178         34         19.1         0         0.0         0         0.0         2         0.4         1         0.2           THIRD CIRCUIT         2,174         828         38.1         4         0.2         3         0.1         32         1.5         3         0.1           Delaware         84         25         29.8         1         1.2         0         0.0         1         1.2         0         0.0           New Jersey         589         220         37.4         0         0.0         0         0.0         3         0.5         0         0.0           Pennsylvania         1         0.2         0         0         0         0         1         0.1         11         1.6         1         0.1 <th< td=""><td>Northern</td><td>334</td><td>179</td><td>53.6</td><td>2</td><td>0.6</td><td>1</td><td>0.3</td><td>3</td><td>0.9</td><td>0</td><td>0.0</td></th<>	Northern	334	179	53.6	2	0.6	1	0.3	3	0.9	0	0.0
Vermont         178         34         19.1         0         0.0         0         0.0         4         2.2         0         0.0           THIRD CIRCUIT         2,174         828         38.1         4         0.2         3         0.1         32         1.5         3         0.1           Delaware         84         25         29.8         1         1.2         0         0.0         1         1.2         0         0.0           New Jersey         589         220         37.4         0         0.0         0.0         0.0         1         1.2         0         0.0           Pennsylvania         Bastern         669         218         32.6         0         0.0         1         0.1         11         1.6         1         0.1           Middle         404         211         52.2         1         0.2         1         0.2         4         1.0         0         0.0           Western         355         106         29.9         2         0.6         1         0.3         12         3.4         0         0.0           FOURTH CIRCUIT         4,827         2,626         54	Southern	1,463	361	24.7	1	0.1	0	0.0	16	1.1	1	0.1
THIRD CIRCUIT 2,174 828 38.1 4 0.2 3 0.1 1.2 0 0.0 1 1.2 0 0.0 1 1.2 0 0.0 0 0 0 0 0 0 0 0 0 0 0 0 0 0 0 0	Western	455	230	50.5	3	0.7	0	0.0	2	0.4	1	0.2
Delaware   See	Vermont	178	34	19.1	0	0.0	0	0.0	4	2.2	0	0.0
New Jersey         589         220         37.4         0         0.0         0         0.0         3         0.5         0         0.0           Pennsylvania           Eastern         669         218         32.6         0         0.0         1         0.1         11         1.6         1         0.1           Middle         404         211         52.2         1         0.2         1         0.2         4         1.0         0         0.0           Western         355         106         29.9         2         0.6         1         0.3         12         3.4         0         0.0           Virgin Islands         73         48         65.8         0         0.0         0         0.0         1         1.4         2         2.7           FOURTH CIRCUIT         4,827         2,626         54.4         37         0.8         15         0.3         114         2.4         12         0.2           Maryland         698         239         34.2         4         0.6         3         0.4         22         3.2         3         0.4           North Carolina         407         235         <	THIRD CIRCUIT	2,174	828	38.1	4	0.2	3	0.1	32	1.5	3	0.1
Pennsylvania   Eastern   669   218   32.6   0   0.0   1   0.1   11   1.6   1   0.1	Delaware	84	25	29.8	1	1.2	0	0.0	1	1.2	0	0.0
Eastern         669         218         32.6         0         0.0         1         0.1         11         1.6         1         0.1           Middle         404         211         52.2         1         0.2         1         0.2         4         1.0         0         0.0           Western         355         106         29.9         2         0.6         1         0.3         12         3.4         0         0.0           Virgin Islands         73         48         65.8         0         0.0         0         0.0         1         1.4         2         2.7           FOURTH CIRCUIT         4,827         2,626         54.4         37         0.8         15         0.3         114         2.4         12         0.2           Maryland         698         239         34.2         4         0.6         3         0.4         22         3.2         3         0.4           North Carolina         568         292         51.4         8         1.4         5         0.9         8         1.4         0         0.0           Mestern         554         306         55.2         1	New Jersey	589	220	37.4	0	0.0	0	0.0	3	0.5	0	0.0
Eastern         669         218         32.6         0         0.0         1         0.1         11         1.6         1         0.1           Middle         404         211         52.2         1         0.2         1         0.2         4         1.0         0         0.0           Western         355         106         29.9         2         0.6         1         0.3         12         3.4         0         0.0           Virgin Islands         73         48         65.8         0         0.0         0         0.0         1         1.4         2         2.7           FOURTH CIRCUIT         4,827         2,626         54.4         37         0.8         15         0.3         114         2.4         12         0.2           Maryland         698         239         34.2         4         0.6         3         0.4         22         3.2         3         0.4           North Carolina         568         292         51.4         8         1.4         5         0.9         8         1.4         0         0.0           Mestern         554         306         55.2         1	Pennsylvania											
Western         355         106         29.9         2         0.6         1         0.3         12         3.4         0         0.0           Virgin Islands         73         48         65.8         0         0.0         0         0.0         1         1.4         2         2.7           FOURTH CIRCUIT         4,827         2,626         54.4         37         0.8         15         0.3         114         2.4         12         0.2           Maryland         698         239         34.2         4         0.6         3         0.4         22         3.2         3         0.4           North Carolina         Eastern         568         292         51.4         8         1.4         5         0.9         8         1.4         0         0.0           Middle         407         235         57.7         2         0.5         2         0.5         17         4.2         3         0.7           Western         554         306         55.2         1         0.2         0         0.0         9         1.6         0         0.0           South Carolina         706         404	Eastern	669	218	32.6	0	0.0	1	0.1	11	1.6	1	0.1
Virgin Islands         73         48         65.8         0         0.0         0         0.0         1         1.4         2         2.7           FOURTH CIRCUIT         4,827         2,626         54.4         37         0.8         15         0.3         114         2.4         12         0.2           Maryland         698         239         34.2         4         0.6         3         0.4         22         3.2         3         0.4           North Carolina         568         292         51.4         8         1.4         5         0.9         8         1.4         0         0.0           Middle         407         235         57.7         2         0.5         2         0.5         17         4.2         3         0.7           Western         554         306         55.2         1         0.2         0         0.0         9         1.6         0         0.0           South Carolina         706         404         57.2         10         1.4         1         0.1         11         1.6         1         0.1           Virginia         Eastern         1,175         779         66.3	Middle	404	211	52.2	1	0.2	1	0.2	4	1.0	0	0.0
FOURTH CIRCUIT 4,827 2,626 54.4 37 0.8 15 0.3 114 2.4 12 0.2 Maryland 698 239 34.2 4 0.6 3 0.4 22 3.2 3.2 3 0.4 North Carolina  Eastern 568 292 51.4 8 1.4 5 0.9 8 1.4 0 0.0 0.0 Middle 407 235 57.7 2 0.5 2 0.5 17 4.2 3 0.7 Western 554 306 55.2 1 0.2 0 0.0 9 1.6 0 0.0 South Carolina 706 404 57.2 10 1.4 1 0.1 11 1.6 1 0.1 Virginia  Eastern 1,175 779 66.3 9 0.8 3 0.3 20 1.7 2 0.2 Western 273 123 45.1 2 0.7 1 0.4 12 4.4 2 0.7 West Virginia  West Virginia  Northern 235 137 58.3 1 0.4 0 0.0 0.0 9 3.8 0 0.0 0.0	Western	355	106	29.9	2	0.6	1	0.3	12	3.4	0	0.0
Maryland     698     239     34.2     4     0.6     3     0.4     22     3.2     3     0.4       North Carolina       Eastern     568     292     51.4     8     1.4     5     0.9     8     1.4     0     0.0       Middle     407     235     57.7     2     0.5     2     0.5     17     4.2     3     0.7       Western     554     306     55.2     1     0.2     0     0.0     9     1.6     0     0.0       South Carolina     706     404     57.2     10     1.4     1     0.1     11     1.6     1     0.1       Virginia       Eastern     1,175     779     66.3     9     0.8     3     0.3     20     1.7     2     0.2       Western     273     123     45.1     2     0.7     1     0.4     12     4.4     2     0.7       West Virginia       Northern     235     137     58.3     1     0.4     0     0.0     9     3.8     0     0.0	Virgin Islands	73	48	65.8	0	0.0	0	0.0	1	1.4	2	2.7
North Carolina           Eastern         568         292         51.4         8         1.4         5         0.9         8         1.4         0         0.0           Middle         407         235         57.7         2         0.5         2         0.5         17         4.2         3         0.7           Western         554         306         55.2         1         0.2         0         0.0         9         1.6         0         0.0           South Carolina         706         404         57.2         10         1.4         1         0.1         11         1.6         1         0.1           Virginia         Eastern         1,175         779         66.3         9         0.8         3         0.3         20         1.7         2         0.2           Western         273         123         45.1         2         0.7         1         0.4         12         4.4         2         0.7           West Virginia         Northern         235         137         58.3         1         0.4         0         0.0         9         3.8         0         0         0	FOURTH CIRCUIT	4,827	2,626	54.4	37	0.8	15	0.3	114	2.4	12	0.2
Eastern         568         292         51.4         8         1.4         5         0.9         8         1.4         0         0.0           Middle         407         235         57.7         2         0.5         2         0.5         17         4.2         3         0.7           Western         554         306         55.2         1         0.2         0         0.0         9         1.6         0         0.0           South Carolina         706         404         57.2         10         1.4         1         0.1         11         1.6         1         0.1           Virginia         Eastern         1,175         779         66.3         9         0.8         3         0.3         20         1.7         2         0.2           Western         273         123         45.1         2         0.7         1         0.4         12         4.4         2         0.7           West Virginia         Northern         235         137         58.3         1         0.4         0         0.0         9         3.8         0         0.0	Maryland	698	239	34.2	4	0.6	3	0.4	22	3.2	3	0.4
Middle         407         235         57.7         2         0.5         2         0.5         17         4.2         3         0.7           Western         554         306         55.2         1         0.2         0         0.0         9         1.6         0         0.0           South Carolina         706         404         57.2         10         1.4         1         0.1         11         1.6         1         0.1           Virginia         Eastern         1,175         779         66.3         9         0.8         3         0.3         20         1.7         2         0.2           Western         273         123         45.1         2         0.7         1         0.4         12         4.4         2         0.7           West Virginia         Northern         235         137         58.3         1         0.4         0         0.0         9         3.8         0         0.0	North Carolina											
Western         554         306         55.2         1         0.2         0         0.0         9         1.6         0         0.0           South Carolina         706         404         57.2         10         1.4         1         0.1         11         1.6         1         0.1           Virginia         Eastern         1,175         779         66.3         9         0.8         3         0.3         20         1.7         2         0.2           Western         273         123         45.1         2         0.7         1         0.4         12         4.4         2         0.7           West Virginia         Northern         235         137         58.3         1         0.4         0         0.0         9         3.8         0         0.0	Eastern	568	292	51.4	8	1.4	5	0.9	8	1.4	0	0.0
Western         554         306         55.2         1         0.2         0         0.0         9         1.6         0         0.0           South Carolina         706         404         57.2         10         1.4         1         0.1         11         1.6         1         0.1           Virginia         Eastern         1,175         779         66.3         9         0.8         3         0.3         20         1.7         2         0.2           Western         273         123         45.1         2         0.7         1         0.4         12         4.4         2         0.7           West Virginia         Northern         235         137         58.3         1         0.4         0         0.0         9         3.8         0         0.0	Middle	407	235	57.7	2	0.5	2	0.5	17	4.2	3	0.7
Virginia       Eastern     1,175     779     66.3     9     0.8     3     0.3     20     1.7     2     0.2       Western     273     123     45.1     2     0.7     1     0.4     12     4.4     2     0.7       West Virginia       Northern     235     137     58.3     1     0.4     0     0.0     9     3.8     0     0.0	Western	554				0.2	0	0.0		1.6	0	0.0
Eastern         1,175         779         66.3         9         0.8         3         0.3         20         1.7         2         0.2           Western         273         123         45.1         2         0.7         1         0.4         12         4.4         2         0.7           West Virginia         Northern         235         137         58.3         1         0.4         0         0.0         9         3.8         0         0.0	South Carolina	706	404	57.2	10	1.4	1	0.1	11	1.6	1	0.1
Eastern         1,175         779         66.3         9         0.8         3         0.3         20         1.7         2         0.2           Western         273         123         45.1         2         0.7         1         0.4         12         4.4         2         0.7           West Virginia         Northern         235         137         58.3         1         0.4         0         0.0         9         3.8         0         0.0												
Western     273     123     45.1     2     0.7     1     0.4     12     4.4     2     0.7       West Virginia       Northern     235     137     58.3     1     0.4     0     0.0     9     3.8     0     0.0		1,175	779	66.3	9	0.8	3	0.3	20	1.7	2	0.2
West Virginia       Northern     235     137     58.3     1     0.4     0     0.0     9     3.8     0     0.0												
Northern 235 137 58.3 1 0.4 0 0.0 9 3.8 0 0.0												
	-	235	137	58.3	1	0.4	0	0.0	9	3.8	0	0.0
					0				6	2.8	1	

Table 26 (cont.)

CVDCVVV	§5K SUBSTA	NTIAL		LY	OTH GOV	<b>T''</b>			DOWNW DEPART	TURE	BELO RANG	GE	REMAIN BELO	W
CIRCUIT			DISPOSI		SPONSO		DEPART				W/ BOO		RANG	
District	N = 120	%	N	%	N	%	N	%	N	%	N	%	N	%
TOTAL	7,128	10.8	5,828	8.8	5,461	8.2	1,142	1.7	421	0.6	11,457	17.3	327	0.5
D.C. CIRCUIT	40	17.4	3	1.3	50	21.7	6	2.6	8	3.5	42	18.3	4	1.7
District of Columbia	40	17.4	3	1.3	50	21.7	6	2.6	8	3.5	42	18.3	4	1.7
FIRST CIRCUIT	210	10.5	17	0.9	297	14.9	43	2.2	8	0.4	329	16.5	10	0.5
Maine	57	28.9	0	0.0	18	9.1	2	1.0	1	0.5	52	26.4	0	0.0
Massachusetts	45	8.9	7	1.4	148	29.4	9	1.8	2	0.4	123	24.4	2	0.4
New Hampshire	25	11.8	0	0.0	44	20.8	6	2.8	1	0.5	32	15.1	1	0.5
Puerto Rico	75	7.7	10	1.0	66	6.7	26	2.7	4	0.4	79	8.1	7	0.7
Rhode Island	8	8.1	0	0.0	21	21.2	0	0.0	0	0.0	43	43.4	0	0.0
SECOND CIRCUIT	628	17.9	10	0.3	274	7.8	64	1.8	57	1.6	1,314	37.4	17	0.5
Connecticut	47	13.7	1	0.3	46	13.4	11	3.2	5	1.5	109	31.7	0	0.0
New York														
Eastern	173	23.4	2	0.3	48	6.5	33	4.5	25	3.4	263	35.6	9	1.2
Northern	48	14.4	1	0.3	9	2.7	3	0.9	2	0.6	83	24.9	3	0.9
Southern	223	15.2	6	0.4	81	5.5	15	1.0	23	1.6	732	50.0	4	0.3
Western	108	23.7	0	0.0	37	8.1	2	0.4	0	0.0	71	15.6	1	0.2
Vermont	29	16.3	0	0.0	53	29.8	0	0.0	2	1.1	56	31.5	0	0.0
THIRD CIRCUIT	542	24.9	10	0.5	245	11.3	19	0.9	14	0.6	449	20.7	25	1.1
Delaware	12	14.3	1	1.2	20	23.8	0	0.0	0	0.0	23	27.4	1	1.2
New Jersey	140	23.8	2	0.3	71	12.1	7	1.2	2	0.3	141	23.9	3	0.5
Pennsylvania														
Eastern	233	34.8	3	0.4	58	8.7	2	0.3	4	0.6	129	19.3	9	1.3
Middle	88	21.8	4	1.0	17	4.2	6	1.5	4	1.0	65	16.1	3	0.7
Western	58	16.3	0	0.0	77	21.7	4	1.1	4	1.1	89	25.1	2	0.6
Virgin Islands	11	15.1	0	0.0	2	2.7	0	0.0	0	0.0	2	2.7	7	9.6
FOURTH CIRCUIT	676	14.0	2	0.0	350	7.3	53	1.1	41	0.8	889	18.4	12	0.2
Maryland	128	18.3	2	0.3	174	24.9	8	1.1	11	1.6	104	14.9	0	0.0
North Carolina														
Eastern	135	23.8	0	0.0	3	0.5	2	0.4	4	0.7	110	19.4	1	0.2
Middle	64	15.7	0	0.0	4	1.0	0	0.0	3	0.7	77	18.9	0	0.0
Western	139	25.1	0	0.0	28	5.1	3	0.5	4	0.7	62	11.2	2	0.4
South Carolina	90	12.7	0	0.0	37	5.2	7	1.0	1	0.1	140	19.8	4	0.6
Virginia														
Eastern	37	3.1	0	0.0	42	3.6	25	2.1	15	1.3	239	20.3	4	0.3
Western	48	17.6	0	0.0	27	9.9	6	2.2	3	1.1	48	17.6	1	0.4
West Virginia														
Northern	14	6.0	0	0.0	29	12.3	1	0.4	0	0.0	44	18.7	0	0.0
Southern	21	10.0	0	0.0	6	2.8	1	0.5	0	0.0	65	30.8	0	0.0

Table 26 (cont.)

CIRCUIT		WITH GUIDEI RANG	LINE	UPWA DEPART		UPWAI DEPART W/ <i>BOOK</i>	URE	ABOV RANG W/ <i>BOOR</i>	ΈE	REMAIN ABOV RANG	<b>E</b>
District	TOTAL	N	%	N	%	N	%	N	%	N	%
FIFTH CIRCUIT	16,589	10,795	65.1	120	0.7	31	0.2	481	2.9	22	0.1
Louisiana		,									
Eastern	348	171	49.1	3	0.9	0	0.0	8	2.3	2	0.6
Middle	171	73	42.7	3	1.8	0	0.0	7	4.1	0	0.0
Western	254	143	56.3	1	0.4	0	0.0	2	0.8	0	0.0
Mississippi	254	143	30.3	1	0.4	O	0.0	2	0.0	O	0.0
Northern	155	64	41.3	0	0.0	0	0.0	7	4.5	0	0.0
Southern	278	213	76.6	3	1.1	3	1.1	14	5.0	0	0.0
	210	213	70.0	3	1.1	3	1.1	14	3.0	U	0.0
Texas	704	402	62.1	7	0.0	0	0.0	10	2.4	1	0.1
Eastern	794	493	62.1	7	0.9	0	0.0	19	2.4	1	0.1
Northern	1,428	886	62.0	5	0.4	7	0.5	67	4.7	0	0.0
Southern	6,629	4,237	63.9	93	1.4	18	0.3	134	2.0	6	0.1
Western	6,532	4,515	69.1	5	0.1	3	0.0	223	3.4	13	0.2
SIXTH CIRCUIT	4,205	1,795	42.7	19	0.5	11	0.3	69	1.6	4	0.1
Kentucky	260	102	50.6	-		-	1.0			0	0.0
Eastern	360	193	53.6	5	1.4	7	1.9	6	1.7	0	0.0
Western	277	132	47.7	2	0.7	0	0.0	2	0.7	0	0.0
Michigan											
Eastern	859	329	38.3	1	0.1	0	0.0	9	1.0	1	0.1
Western	369	202	54.7	4	1.1	1	0.3	6	1.6	0	0.0
Ohio											
Northern	544	234	43.0	1	0.2	1	0.2	16	2.9	3	0.6
Southern	538	160	29.7	2	0.4	1	0.2	8	1.5	0	0.0
Tennessee											
Eastern	637	304	47.7	2	0.3	1	0.2	14	2.2	0	0.0
Middle	237	58	24.5	2	0.8	0	0.0	3	1.3	0	0.0
Western	384	183	47.7	0	0.0	0	0.0	5	1.3	0	0.0
SEVENTH CIRCUIT	2,279	818	35.9	7	0.3	1	0.0	46	2.0	0	0.0
Illinois											
Central	246	101	41.1	0	0.0	0	0.0	16	6.5	0	0.0
Northern	640	180	28.1	0	0.0	1	0.2	8	1.3	0	0.0
Southern	266	140	52.6	4	1.5	0	0.0	4	1.5	0	0.0
Indiana											
Northern	289	141	48.8	0	0.0	0	0.0	4	1.4	0	0.0
Southern	423	179	42.3	1	0.2	0	0.0	10	2.4	0	0.0
Wisconsin											
Eastern	301	37	12.3	0	0.0	0	0.0	3	1.0	0	0.0
Western	114	40	35.1	2	1.8	0	0.0	1	0.9	0	0.0
EIGHTH CIRCUIT	4,704	2,217	47.1	29	0.6	11	0.2	152	3.2	3	0.1
Arkansas	,	Í									
Eastern	432	251	58.1	0	0.0	0	0.0	16	3.7	0	0.0
Western	237	111	46.8	0	0.0	0	0.0	4	1.7	0	0.0
Iowa			.0.0	v	0.0		0.0	·		Ů	0.0
Northern	376	213	56.6	14	3.7	1	0.3	9	2.4	1	0.3
Southern	404	171	42.3	0	0.0	0	0.0	9	2.2	0	0.0
Minnesota	413	156	37.8	1	0.2	0	0.0	3	0.7	0	0.0
Missouri		-20		-	<b>-</b>	•				Ŭ	
Eastern	670	304	45.4	0	0.0	4	0.6	15	2.2	0	0.0
Western	802	307	38.3	2	0.2	0	0.0	73	9.1	1	0.0
Nebraska	551	278	50.5	1	0.2	0	0.0	6	1.1	0	0.0
North Dakota	324	124	38.3	5	1.5	0	0.0	8	2.5	0	0.0
South Dakota	495	302	61.0	6	1.3	6	1.2	9	1.8	1	0.0
South Dakola	473	302	01.0	U	1.2	U	1.4	7	1.0	1	0.2

Table 26 (cont.)

CIRCUIT	§5K SUBSTA ASSIST	NTIAI	§5K3 L EARI DISPOSI	LY	OTH GOV SPONSO	<b>T''</b>	DOWNV DEPART			TURE	BELO RANO W/ <i>BOO</i>	GE	REMAII BELO RANG	W
District	N	%	N	%	N	%	N	%	N	%	N	%	N	%
FIFTH CIRCUIT	1,211	7.3	615	3.7	496	3.0	624	3.8	44	0.3	2,058	12.4	92	0.6
Louisiana	,										,			
Eastern	73	21.0	6	1.7	22	6.3	5	1.4	0	0.0	57	16.4	1	0.3
Middle	31	18.1	1	0.6	0	0.0	1	0.6	1	0.6	54	31.6	0	0.0
Western	36	14.2	0	0.0	3	1.2	5	2.0	5	2.0	54	21.3	5	2.0
	30	14.2	U	0.0	3	1.2	3	2.0	3	2.0	34	21.3	3	2.0
Mississippi	4.5	20.0	0	0.0			0	0.0	0	0.0	20	10.1	0	0.0
Northern	45	29.0	0	0.0	11	7.1	0	0.0	0	0.0	28	18.1	0	0.0
Southern	15	5.4	0	0.0	4	1.4	0	0.0	0	0.0	25	9.0	1	0.4
Texas														
Eastern	25	3.1	0	0.0	206	25.9	2	0.3	1	0.1	40	5.0	0	0.0
Northern	187	13.1	1	0.1	34	2.4	21	1.5	7	0.5	211	14.8	2	0.1
Southern	412	6.2	395	6.0	68	1.0	439	6.6	13	0.2	802	12.1	12	0.2
Western	387	5.9	212	3.2	148	2.3	151	2.3	17	0.3	787	12.0	71	1.1
SIXTH CIRCUIT	845	20.1	11	0.3	452	10.7	52	1.2	48	1.1	892	21.2	7	0.2
Kentucky														
Eastern	57	15.8	0	0.0	12	3.3	4	1.1	2	0.6	74	20.6	0	0.0
Western	69	24.9	2	0.7	35	12.6	4	1.4	2	0.7	28	10.1	1	0.4
Michigan														
Eastern	121	14.1	1	0.1	81	9.4	8	0.9	15	1.7	293	34.1	0	0.0
Western	63	17.1	0	0.0	4	1.1	7	1.9	9	2.4	73	19.8	0	0.0
Ohio														
Northern	139	25.6	0	0.0	18	3.3	13	2.4	8	1.5	109	20.0	2	0.4
Southern	108	20.1	8	1.5	135	25.1	5	0.9	7	1.3	109	19.3	0	0.0
	100	20.1	0	1.3	155	23.1	3	0.9	/	1.3	104	19.3	U	0.0
Tennessee									_				_	
Eastern	175	27.5	0	0.0	55	8.6	9	1.4	2	0.3	73	11.5	2	0.3
Middle	50	21.1	0	0.0	68	28.7	1	0.4	1	0.4	53	22.4	1	0.4
Western	63	16.4	0	0.0	44	11.5	1	0.3	2	0.5	85	22.1	1	0.3
SEVENTH CIRCUIT	313	13.7	0	0.0	263	11.5	40	1.8	35	1.5	735	32.3	21	0.9
Illinois														
Central	32	13.0	0	0.0	29	11.8	1	0.4	1	0.4	65	26.4	1	0.4
Northern	60	9.4	0	0.0	59	9.2	15	2.3	23	3.6	281	43.9	13	2.0
Southern	48	18.0	0	0.0	19	7.1	4	1.5	2	0.8	40	15.0	5	1.9
Indiana														
Northern	39	13.5	0	0.0	42	14.5	0	0.0	0	0.0	61	21.1	2	0.7
Southern	85	20.1	0	0.0	40	9.5	1	0.2	1	0.2	106	25.1	0	0.0
Wisconsin														
Eastern	39	13.0	0	0.0	62	20.6	0	0.0	0	0.0	160	53.2	0	0.0
Western	10	8.8	0	0.0	12	10.5	19	16.7	8	7.0	22	19.3	0	0.0
EIGHTH CIRCUIT	577	12.3	69	1.5	416	8.8	31	0.7	36	0.8	1,142	24.3	21	0.4
Arkansas														
Eastern	49	11.3	0	0.0	20	4.6	2	0.5	0	0.0	86	19.9	8	1.9
Western	29	12.2	1	0.4	2	0.8	1	0.4	0	0.0	88	37.1	1	0.4
Iowa														
Northern	66	17.6	0	0.0	5	1.3	1	0.3	1	0.3	64	17.0	1	0.3
Southern	40	9.9	2	0.5	65	16.1	0	0.0	2	0.5	115	28.5	0	0.0
Minnesota	62	15.0	0	0.0	27	6.5	3	0.7	12	2.9	148	35.8	1	0.2
Missouri														
Eastern	75	11.2	0	0.0	76	11.3	2	0.3	6	0.9	182	27.2	6	0.9
Western	122	15.2	0	0.0	91	11.3	0	0.0	5	0.6	199	24.8	2	0.2
Nebraska	17	3.1	50	9.1	69	12.5	2	0.4	2	0.4	125	22.7	1	0.2
North Dakota	99													
		30.6	9	2.8	32	9.9	3	0.9	5	1.5	38	11.7	1	0.3
South Dakota	18	3.6	7	1.4	29	5.9	17	3.4	3	0.6	97	19.6	0	0.0

Table 26 (cont.)

		WITH GUIDEI	LINE	UPWA		UPWA DEPART	URE	ABOV RANG	E	REMAIN ABOV	
CIRCUIT		RANG	GE	DEPART	URE <sup>2</sup>	W/BOOK	KER <sup>2</sup>	W/BOOK	KER <sup>2</sup>	RANG	E
District	TOTAL	N	%	N	%	N	%	N	%	N	%
NINTH CIRCUIT	13,049	4,524	34.7	74	0.6	15	0.1	243	1.9	19	0.1
Alaska	178	71	39.9	1	0.6	2	1.1	6	3.4	0	0.0
Arizona	5,391	2,350	43.6	56	1.0	6	0.1	146	2.7	5	0.1
California											
Central	1,012	332	32.8	3	0.3	1	0.1	6	0.6	4	0.4
Eastern	517	217	42.0	1	0.2	2	0.4	9	1.7	2	0.4
Northern	516	187	36.2	0	0.0	0	0.0	9	1.7	0	0.0
Southern	2,887	434	15.0	3	0.1	0	0.0	15	0.5	4	0.1
Guam	55	22	40.0	0	0.0	0	0.0	1	1.8	1	1.8
Hawaii	128	52	40.6	1	0.8	0	0.0	2	1.6	0	0.0
Idaho	342	149	43.6	0	0.0	2	0.6	1	0.3	1	0.3
Montana	318	91	28.6	2	0.6	0	0.0	7	2.2	0	0.0
Nevada	484	235	48.6	2	0.4	0	0.0	11	2.3	0	0.0
Northern Mariana Islands	13	6	46.2	0	0.0	0	0.0	0	0.0	0	0.0
Oregon	411	119	29.0	2	0.5	1	0.2	10	2.4	2	0.5
Washington											
Eastern	338	122	36.1	3	0.9	1	0.3	10	3.0	0	0.0
Western	459	137	29.8	0	0.0	0	0.0	10	2.2	0	0.0
TENTH CIRCUIT	6,308	3,327	52.7	24	0.4	4	0.1	60	1.0	4	0.1
Colorado	433	186	43.0	2	0.5	0	0.0	15	3.5	0	0.0
Kansas	566	223	39.4	1	0.2	2	0.4	20	3.5	0	0.0
New Mexico	3,785	2,355	62.2	7	0.2	1	0.0	6	0.2	3	0.1
Oklahoma											
Eastern	107	72	67.3	2	1.9	0	0.0	2	1.9	0	0.0
Northern	167	60	35.9	3	1.8	0	0.0	0	0.0	0	0.0
Western	292	145	49.7	1	0.3	0	0.0	4	1.4	0	0.0
Utah	726	209	28.8	7	1.0	0	0.0	9	1.2	0	0.0
Wyoming	232	77	33.2	1	0.4	1	0.4	4	1.7	1	0.4
ELEVENTH CIRCUIT	6,396	3,475	54.3	12	0.2	5	0.1	99	1.5	8	0.1
Alabama	,	Ź									
Middle	199	109	54.8	0	0.0	2	1.0	9	4.5	0	0.0
Northern	428	226	52.8	0	0.0	0	0.0	7	1.6	1	0.2
Southern	333	200	60.1	0	0.0	0	0.0	4	1.2	0	0.0
Florida											
Middle	1,520	786	51.7	1	0.1	1	0.1	16	1.1	2	0.1
Northern	263	114	43.3	1	0.4	0	0.0	6	2.3	1	0.4
Southern	2,282	1,260	55.2	4	0.2	1	0.0	36	1.6	3	0.1
Georgia	_,	-,=00		•		•	0		0		J. 1
Middle	439	300	68.3	0	0.0	0	0.0	5	1.1	0	0.0
Northern	519	161	31.0	4	0.8	1	0.2	10	1.9	1	0.2
Southern	413	319	77.2	2	0.5	0	0.0	6	1.5	0	0.0
Southern	713	31)	77.2	2	0.5	0	0.0	3	1.5	J	0.0

Table 26 (cont.)

	§5K SUBSTA		§5K3 EAR		OTH GOV		DOWNW	VARD	DOWNW DEPART		BEL( RAN(		REMAII BELC	
CIRCUIT			DISPOS		SPONSO		DEPART				W/ <i>BOO</i>		RANG	
District	N	%	N	%	N	%	N	%	N	%	N	%	N	%
NINTH CIRCUIT	928	7.1	3,925	30.1	1,565	12.0	134	1.0	70	0.5	1,471	11.3	81	0.6
Alaska	22	12.4	0	0.0	30	16.9	0	0.0	2	1.1	42	23.6	2	1.1
Arizona	108	2.0	1,983	36.8	440	8.2	24	0.4	10	0.2	258	4.8	5	0.1
California														
Central	134	13.2	60	5.9	184	18.2	28	2.8	17	1.7	206	20.4	37	3.7
Eastern	93	18.0	21	4.1	45	8.7	1	0.2	5	1.0	119	23.0	2	0.4
Northern	68	13.2	7	1.4	49	9.5	4	0.8	8	1.6	179	34.7	5	1.0
Southern	166	5.7	1,762	61.0	273	9.5	60	2.1	7	0.2	140	4.8	23	0.8
Guam	23	41.8	0	0.0	2	3.6	2	3.6	0	0.0	4	7.3	0	0.0
Hawaii	29	22.7	0	0.0	0	0.0	0	0.0	0	0.0	44	34.4	0	0.0
Idaho	75	21.9	12	3.5	12	3.5	5	1.5	6	1.8	78	22.8	1	0.3
Montana	64	20.1	0	0.0	22	6.9	2	0.6	2	0.6	126	39.6	2	0.6
Nevada	35	7.2	19	3.9	90	18.6	3	0.6	4	0.8	84	17.4	1	0.2
Northern Mariana Island	s 4	30.8	0	0.0	3	23.1	0	0.0	0	0.0	0	0.0	0	0.0
Oregon	39	9.5	1	0.2	159	38.7	0	0.0	4	1.0	72	17.5	2	0.5
Washington														
Eastern	56	16.6	28	8.3	56	16.6	4	1.2	4	1.2	53	15.7	1	0.3
Western	12	2.6	32	7.0	200	43.6	1	0.2	1	0.2	66	14.4	0	0.0
TENTH CIRCUIT	307	4.9	1,150	18.2	678	10.7	45	0.7	26	0.4	668	10.6	15	0.2
Colorado	52	12.0	19	4.4	67	15.5	10	2.3	6	1.4	76	17.6	0	0.0
Kansas	74	13.1	4	0.7	167	29.5	5	0.9	2	0.4	67	11.8	1	0.2
New Mexico	69	1.8	874	23.1	204	5.4	20	0.5	8	0.2	227	6.0	11	0.3
Oklahoma														
Eastern	14	13.1	0	0.0	6	5.6	0	0.0	0	0.0	11	10.3	0	0.0
Northern	42	25.1	0	0.0	13	7.8	2	1.2	0	0.0	47	28.1	0	0.0
Western	20	6.8	0	0.0	10	3.4	0	0.0	0	0.0	111	38.0	1	0.3
Utah	26	3.6	232	32.0	143	19.7	6	0.8	2	0.3	91	12.5	1	0.1
Wyoming	10	4.3	21	9.1	68	29.3	2	0.9	8	3.4	38	16.4	1	0.4
ELEVENTH CIRCUIT	Г 851	13.3	16	0.3	375	5.9	31	0.5	34	0.5	1,468	23.0	22	0.3
Alabama														
Middle	27	13.6	0	0.0	8	4.0	0	0.0	0	0.0	44	22.1	0	0.0
Northern	101	23.6	0	0.0	12	2.8	1	0.2	0	0.0	78	18.2	2	0.5
Southern	64	19.2	0	0.0	4	1.2	3	0.9	1	0.3	57	17.1	0	0.0
Florida														
Middle	255	16.8	12	0.8	41	2.7	7	0.5	7	0.5	390	25.7	2	0.1
Northern	62	23.6	2	0.8	3	1.1	0	0.0	6	2.3	68	25.9	0	0.0
Southern	199	8.7	2	0.1	100	4.4	13	0.6	15	0.7	632	27.7	17	0.7
Georgia														
Middle	51	11.6	0	0.0	24	5.5	2	0.5	0	0.0	56	12.8	1	0.2
Northern	55	10.6	0	0.0	174	33.5	4	0.8	5	1.0	104	20.0	0	0.0
Southern	37	9.0	0	0.0	9	2.2	1	0.2	0	0.0	39	9.4	0	0.0

<sup>&</sup>lt;sup>1</sup> Of the 66,873 cases, 607 were excluded because information was missing from the submitted documents that prevented the comparison of the sentence and the guideline range. The information needed to determine the relationship between the sentence imposed and the guideline range was missing in five percent or more of the cases received from: Eastern North Carolina (13.1%), Middle Tennessee (11.9%), Western Louisiana (7.0%), Middle Georgia (5.8%), and Northern Florida (5.1%). Descriptions of variables used in this table are provided in Appendix A.

 $<sup>^{2}</sup>$  See Tables 24-24B for a list of departure reasons comprising these categories.

<sup>&</sup>lt;sup>3</sup> See Tables 25-25B for a list of departure reasons comprising these categories.

Table 27

SENTENCES RELATIVE TO THE GUIDELINE RANGE
BY EACH PRIMARY OFFENSE CATEGORY<sup>1</sup>
Fiscal Year 2017

		WITHI GUIDEL	INE	UPWAR		UPWAR DEPARTU	JRE	ABOVE RA		REMAINI	
	-	RANG		DEPARTU		W/ BOOK		W/BOOK		ABOVE RA	NGE
PRIMARY OFFENSE	TOTAL	N	%	N	%	N	%	N	%	N	%
TOTAL	66,266	32,552	49.1	352	0.5	104	0.2	1,411	2.1	83	0.1
Murder	72	36	50.0	2	2.8	2	2.8	2	2.8	0	0.0
Manslaughter	62	21	33.9	9	14.5	1	1.6	15	24.2	0	0.0
Kidnapping/Hostage Taking	62	27	43.5	0	0.0	0	0.0	1	1.6	0	0.0
Sexual Abuse	649	285	43.9	5	0.8	3	0.5	28	4.3	1	0.2
Assault	763	392	51.4	23	3.0	13	1.7	31	4.1	3	0.4
Robbery	650	308	47.4	4	0.6	2	0.3	31	4.8	1	0.2
Arson	40	16	40.0	1	2.5	0	0.0	4	10.0	0	0.0
Drugs - Trafficking	19,022	6,649	35.0	66	0.3	21	0.1	176	0.9	19	0.1
<b>Drugs - Communication Facility</b>	262	124	47.3	1	0.4	0	0.0	3	1.1	1	0.4
<b>Drugs - Simple Possession</b>	1,198	1,062	88.6	3	0.3	0	0.0	107	8.9	1	0.1
Firearms	8,055	4,223	52.4	75	0.9	22	0.3	326	4.0	15	0.2
Burglary/B&E	33	14	42.4	0	0.0	0	0.0	1	3.0	1	3.0
Auto Theft	64	31	48.4	1	1.6	0	0.0	5	7.8	0	0.0
Larceny	768	461	60.0	1	0.1	0	0.0	8	1.0	1	0.1
Fraud	5,967	2,552	42.8	12	0.2	7	0.1	96	1.6	9	0.2
Embezzlement	390	218	55.9	1	0.3	0	0.0	2	0.5	0	0.0
Forgery/Counterfeiting	369	190	51.5	1	0.3	1	0.3	11	3.0	1	0.3
Bribery	155	36	23.2	0	0.0	0	0.0	1	0.6	0	0.0
Tax	430	107	24.9	0	0.0	1	0.2	6	1.4	0	0.0
Money Laundering	676	170	25.1	0	0.0	0	0.0	4	0.6	0	0.0
Racketeering/Extortion	939	346	36.8	6	0.6	2	0.2	26	2.8	4	0.4
Gambling/Lottery	47	16	34.0	0	0.0	0	0.0	0	0.0	0	0.0
Civil Rights	56	16	28.6	2	3.6	0	0.0	0	0.0	0	0.0
Immigration	20,334	12,630	62.1	119	0.6	24	0.1	413	2.0	21	0.1
Child Pornography	1,809	525	29.0	7	0.4	1	0.1	37	2.0	0	0.0
Prison Offenses	511	336	65.8	0	0.0	0	0.0	12	2.3	1	0.2
Administration of Justice Offenses	1,052	557	52.9	7	0.7	2	0.2	35	3.3	1	0.1
Environmental/Wildlife	90	41	45.6	0	0.0	0	0.0	0	0.0	0	0.0
National Defense	88	23	26.1	0	0.0	0	0.0	0	0.0	0	0.0
Antitrust	31	7	22.6	0	0.0	0	0.0	0	0.0	0	0.0
Food & Drug	83	40	48.2	0	0.0	0	0.0	1	1.2	1	1.2
Other Miscellaneous Offenses	1,539	1,093	71.0	6	0.4	2	0.1	29	1.9	2	0.1

Table 27 (cont.)

	§5K1 SUBSTAN	NTIAL	§5K3 EARI	LY	OTHI GOV	'T	DOWNW		DOWNW DEPART	URE	BELC RANG	ξE	REMAIN BELO	W
DDIMA DV. OFFENCE	ASSISTA		DISPOSI		SPONSO		DEPART		W/BOOK		W/ BOO		RANG	
PRIMARY OFFENSE	N	%	N	%	N	%	N	%	N	%	N	%	N	%
TOTAL	7,128	10.8	5,828	8.8	5,461	8.2	1,142	1.7	421	0.6	11,457	17.3	327	0.5
Murder	12	16.7	0	0.0	12	16.7	0	0.0	1	1.4	5	6.9	0	0.0
Manslaughter	0	0.0	1	1.6	6	9.7	2	3.2	1	1.6	6	9.7	0	0.0
Kidnapping/Hostage Taking	16	25.8	0	0.0	8	12.9	3	4.8	0	0.0	7	11.3	0	0.0
Sexual Abuse	66	10.2	0	0.0	121	18.6	4	0.6	5	0.8	128	19.7	3	0.5
Assault	6	0.8	4	0.5	150	19.7	17	2.2	8	1.0	110	14.4	6	0.8
Robbery	59	9.1	0	0.0	63	9.7	9	1.4	9	1.4	161	24.8	3	0.5
Arson	10	25.0	0	0.0	4	10.0	0	0.0	0	0.0	5	12.5	0	0.0
Drugs - Trafficking	4,264	22.4	1,364	7.2	2,039	10.7	299	1.6	154	0.8	3,902	20.5	69	0.4
Drugs - Communication Facility	34	13.0	0	0.0	32	12.2	2	0.8	1	0.4	62	23.7	2	0.8
Drugs - Simple Possession	2	0.2	1	0.1	7	0.6	1	0.1	0	0.0	11	0.9	3	0.3
Firearms	670	8.3	7	0.1	787	9.8	108	1.3	62	0.8	1,729	21.5	31	0.4
Burglary/B&E	2	6.1	0	0.0	7	21.2	1	3.0	0	0.0	7	21.2	0	0.0
Auto Theft	14	21.9	2	3.1	3	4.7	3	4.7	0	0.0	5	7.8	0	0.0
Larceny	45	5.9	2	0.3	71	9.2	13	1.7	5	0.7	156	20.3	5	0.7
Fraud	1,005	16.8	4	0.1	608	10.2	49	0.8	55	0.9	1,522	25.5	48	0.8
Embezzlement	20	5.1	0	0.0	29	7.4	5	1.3	5	1.3	104	26.7	6	1.5
Forgery/Counterfeiting	34	9.2	0	0.0	28	7.6	8	2.2	4	1.1	89	24.1	2	0.5
Bribery	34	21.9	0	0.0	24	15.5	3	1.9	2	1.3	55	35.5	0	0.0
Tax	50	11.6	3	0.7	53	12.3	10	2.3	4	0.9	189	44.0	7	1.6
Money Laundering	185	27.4	2	0.3	109	16.1	14	2.1	9	1.3	177	26.2	6	0.9
Racketeering/Extortion	148	15.8	0	0.0	143	15.2	18	1.9	9	1.0	236	25.1	1	0.1
Gambling/Lottery	7	14.9	0	0.0	12	25.5	0	0.0	1	2.1	9	19.1	2	4.3
Civil Rights	13	23.2	0	0.0	14	25.0	0	0.0	0	0.0	11	19.6	0	0.0
Immigration	189	0.9	4,431	21.8	361	1.8	513	2.5	42	0.2	1,497	7.4	94	0.5
Child Pornography	37	2.0	0	0.0	435	24.0	27	1.5	19	1.1	710	39.2	11	0.6
Prison Offenses	8	1.6	2	0.4	59	11.5	5	1.0	0	0.0	84	16.4	4	0.8
Administration of Justice Offenses	72	6.8	1	0.1	116	11.0	11	1.0	5	0.5	234	22.2	11	1.0
Environmental/Wildlife	16	17.8	0	0.0	12	13.3	1	1.1	1	1.1	18	20.0	1	1.1
National Defense	21	23.9	0	0.0	12	13.6	3	3.4	4	4.5	25	28.4	0	0.0
Antitrust	18	58.1	0	0.0	1	3.2	0	0.0	0	0.0	5	16.1	0	0.0
Food & Drug	11	13.3	0	0.0	11	13.3	0	0.0	1	1.2	18	21.7	0	0.0
Other Miscellaneous Offenses	60	3.9	4	0.3	124	8.1	13	0.8	14	0.9	180	11.7	12	0.8

Of the 66,873 cases, 607 were excluded because information was missing from the submitted documents that prevented the comparison of the sentence and the guideline range. Descriptions of variables used in this table are provided in Appendix A.

 $<sup>^{2}\,</sup>$  See Tables 24-24B for a list of departure reasons comprising these categories.

 $<sup>^{3}\,</sup>$  See Tables 25-25B for a list of departure reasons comprising these categories.

Table 27A

## SENTENCES RELATIVE TO THE GUIDELINE RANGE BY EACH PRIMARY OFFENSE CATEGORY<sup>1</sup> Fiscal Year 2017

		WITHIN GUIDELII	NE	ABOVE GUIDELII	NE	GOVERNM SPONSOR	ED	NON-GOVERN SPONSOR	ED
	_	RANGE		RANGE		BELOW RA		BELOW RA	
PRIMARY OFFENSE	TOTAL	N	%	N	%	N	%	N	%
TOTAL	66,266	32,552	49.1	1,950	2.9	18,417	27.8	13,347	20.1
Murder	72	36	50.0	6	8.3	24	33.3	6	8.3
Manslaughter	62	21	33.9	25	40.3	7	11.3	9	14.5
Kidnapping/Hostage Taking	62	27	43.5	1	1.6	24	38.7	10	16.1
Sexual Abuse	649	285	43.9	37	5.7	187	28.8	140	21.6
Assault	763	392	51.4	70	9.2	160	21.0	141	18.5
Robbery	650	308	47.4	38	5.8	122	18.8	182	28.0
Arson	40	16	40.0	5	12.5	14	35.0	5	12.5
Drugs - Trafficking	19,022	6,649	35.0	282	1.5	7,667	40.3	4,424	23.3
<b>Drugs - Communication Facility</b>	262	124	47.3	5	1.9	66	25.2	67	25.6
Drugs - Simple Possession	1,198	1,062	88.6	111	9.3	10	0.8	15	1.3
Firearms	8,055	4,223	52.4	438	5.4	1,464	18.2	1,930	24.0
Burglary/B&E	33	14	42.4	2	6.1	9	27.3	8	24.2
Auto Theft	64	31	48.4	6	9.4	19	29.7	8	12.5
Larceny	768	461	60.0	10	1.3	118	15.4	179	23.3
Fraud	5,967	2,552	42.8	124	2.1	1,617	27.1	1,674	28.1
Embezzlement	390	218	55.9	3	0.8	49	12.6	120	30.8
Forgery/Counterfeiting	369	190	51.5	14	3.8	62	16.8	103	27.9
Bribery	155	36	23.2	1	0.6	58	37.4	60	38.7
Tax	430	107	24.9	7	1.6	106	24.7	210	48.8
Money Laundering	676	170	25.1	4	0.6	296	43.8	206	30.5
Racketeering/Extortion	939	346	36.8	38	4.0	291	31.0	264	28.1
Gambling/Lottery	47	16	34.0	0	0.0	19	40.4	12	25.5
Civil Rights	56	16	28.6	2	3.6	27	48.2	11	19.6
Immigration	20,334	12,630	62.1	577	2.8	4,981	24.5	2,146	10.6
Child Pornography	1,809	525	29.0	45	2.5	472	26.1	767	42.4
Prison Offenses	511	336	65.8	13	2.5	69	13.5	93	18.2
Administration of Justice Offenses	1,052	557	52.9	45	4.3	189	18.0	261	24.8
Environmental/Wildlife	90	41	45.6	0	0.0	28	31.1	21	23.3
National Defense	88	23	26.1	0	0.0	33	37.5	32	36.4
Antitrust	31	7	22.6	0	0.0	19	61.3	5	16.1
Food & Drug	83	40	48.2	2	2.4	22	26.5	19	22.9
Other Miscellaneous Offenses	1,539	1,093	71.0	39	2.5	188	12.2	219	14.2

Of the 66,873 cases, 607 were excluded because information was missing from the submitted documents that prevented the comparison of the sentence and the guideline range. Descriptions of variables used in this table are provided in Appendix A.

 $<sup>^{2}</sup>$  See Tables 24-24B for a list of departure reasons comprising these categories.

 $<sup>^{3}\,</sup>$  See Tables 25-25B for a list of departure reasons comprising these categories.

Table 28

SENTENCES RELATIVE TO THE GUIDELINE RANGE BY EACH PRIMARY SENTENCING GUIDELINE<sup>1</sup>
Fiscal Year 2017

				vard							ward		
		Within	Depa	rture <sup>4</sup>	Above	Range	Govern	ment Sp	onsored	Depa	rture <sup>5</sup>	Below	Range
		Guideline	Gdline		With	All			Other	Gdline	With	With	All
Guideline	Total	Range		Booker	Booker			§5K3.1	Gov't		Booker	Booker	
§2A1.1	245	119	0	0	0	0	58	0	41	3	1	21	2
§2A1.2	46	25	1	3	5	0	3	0	4	0	0	5	0
§2A1.3	30	10	7	1	6	0	1	1	3	0	0	1	0
§2A1.4	43	18	3	0	9	0	0	0	5	2	1	5	0
§2A1.5	49	10	0	0	0	0	4	0	24	0	1	8	2
§2A2.1 §2A2.2	130 383	56 162	0 17	3 7	1 22	0 2	21	0	19 80	1 9	2	26 68	1 2
§2A2.2 §2A2.3	383 105	162 73	4	1	5	0	0	1 0	80 8	3	6 0	10	1
§2A2.3 §2A2.4	164	87	3	3	2	1	4	3	32	4	1	24	0
\$2A2.4 \$2A3.1	133	52	0	1	3	0	3	0	46	0	2	25	1
§2A3.1 §2A3.2	28	17	0	0	2	0	0	0	4	0	0	5	0
§2A3.3	6	3	1	0	0	0	0	0	0	0	0	2	0
§2A3.4	38	17	1	0	3	0	0	0	7	0	0	10	0
§2A3.5	384	231	4	1	19	1	5	0	29	7	3	81	3
§2A4.1	111	44	0	0	1	0	30	0	14	3	1	18	0
§2A4.2	1	0	0	0	0	0	0	0	0	1	0	0	0
§2A5.1	0	0	0	0	0	0	0	0	0	0	0	0	0
§2A5.2	20	13	0	0	1	0	0	0	0	0	0	6	0
§2A5.3	0	0	0	0	0	0	0	0	0	0	0	0	0
§2A6.1	116	57	1	0	6	0	1	0	21	6	2	20	2
§2A6.2	43	23	2	0	2	0	1	0	8	1	0	6	0
§2B1.1	6,356	2,808	10	8	105	8	931	6	653	62	62	1,646	57
§2B1.2	0	0	0	0	0	0	0	0	0	0	0	0	0
§2B1.3	0	0	0	0	0	0	0	0	0	0	0	0	0
§2B1.4	11	0	0	0	0	0	3	0	2	1	0	5	0
§2B1.5	17	4	0	0	0	0	1	0	3	0	0	8	1
§2B1.6 <sup>2</sup>													
§2B2.1	60	31	0	0	2	1	6	0	4	1	0	15	0
§2B2.2	0 5	0	0	0	0	0	0	0	0	0	0	0	0
§2B2.3 §2B3.1	1,544	5 606	0 19	0	0 84	0 7	0 247	0	0 154	0 26	0 21	368	0
§2B3.1 §2B3.2	1,544 41	14	0	6 0	2	0	8	0	134	1	0	10	6 0
§2B3.2 §2B3.3	6	4	0	0	1	0	1	0	0	0	0	0	0
§2B4.1	107	26	0	0	2	1	25	0	20	2	0	30	1
§2B5.1	238	131	1	0	4	0	13	0	21	6	3	58	1
§2B5.2	0	0	0	0	0	0	0	0	0	0	0	0	0
§2B5.3	82	14	0	0	2	0	20	0	10	1	3	31	1
§2B5.4	0	0	0	0	0	0	0	0	0	0	0	0	0
§2B6.1	4	2	0	0	0	0	1	0	0	0	0	1	0
§2C1.1	204	45	0	1	0	0	60	0	34	4	2	58	0
§2C1.2	13	2	0	0	0	0	2	0	1	1	0	7	0
§2C1.3	3	3	0	0	0	0	0	0	0	0	0	0	0
§2C1.4	0	0	0	0	0	0	0	0	0	0	0	0	0
§2C1.5	0	0	0	0	0	0	0	0	0	0	0	0	0
§2C1.6	0	0	0	0	0	0	0	0	0	0	0	0	0
§2C1.7	0	0	0	0	0	0	0	0	0	0	0	0	0
§2C1.8	6	0	0	0	100	0	2	1.250	0	1 202	0	4 020	0
§2D1.1	19,220	6,737	65	20	199	23	4,201	1,359	2,061	292		4,039	68
§2D1.2	287	160	3	0	1	1	41	0	34	15		28	3
§2D1.3 §2D1.4	0	0 0	0	0	0	0	0	0	0	0		0 0	0
8411.4	0	U	I 0	U	I 0	U	1 0	U	U	1 0	U	1 0	U

Table 28 (cont.)

			Upv							Down			
		Within	Depa			Range	Govern	ment Sp	onsored	Depa		Below	Range
		Guideline	Gdline		With	All			Other	Gdline		With	All
Guideline	Total	Range	Only	Booker	Booker	Others	§5K1.1	§5K3.1	Gov't	Only	Booker	Booker	
§2D1.5	3	1	0	0	0	0	2	0	0	0	0	0	0
§2D1.6	0	0	0	0	0	0	0	0	0	0	0	0	0
§2D1.7	2	0	0	0	0	0	0	0	2	0	0	0	0
§2D1.8	24	6	0	0	0	0	7	0	3	1	1	6	0
§2D1.9	0	0	0	0	0	0	0	0	0	0	0	0	0
§2D1.10	5	0	0	0	0	0	0	0	2	0	0	3	0
§2D1.11	22	7	0	0	0	0	3	0	9	0	1	2	0
§2D1.12	5	5	0	0	0	0	0	0	0	0	0	0	0
§2D1.13	1	1	0	0	0	0	0	0	0	0	0	0	0
§2D1.14	0	0	0	0	0	0	0	0	0	0	0	0	0
§2D2.1	209	191	2	0	3	1	2	0	4	1	0	3	2
§2D2.2	56	45	0	0	3	0	2	0	1	0	0	3	2
§2D2.3	0	0	0	0	0	0	0	0	0	0	0	0	0
§2D3.1	2	2	0	0	0	0	0	0	0	0	0	0	0
§2D3.2	0	0	0	0	0	0	0	0	0	0	0	0	0
§2D3.3	0	0	0	0	0	0	0	0	0	0	0	0	0
§2D3.4	0	0	0	0	0	0	0	0	0	0	0	0	0
§2D3.5	0	0	0	0	0	0	0	0	0	0	0	0	0
§2E1.1	68	20	0	0	2	0	1	0	16	1	1	27	0
§2E1.2	1	1	0	0	0	0	0	0	0	0	0	0	0
§2E1.3	0	0	0	0	0	0	0	0	0	0	0	0	0
§2E1.4	11	7	0	0	0	0	3	0	1	0	0	0	0
§2E1.5	0	0	0	0	0	0	0	0	0	0	0	0	0
§2E2.1	14	2	0	0	1	0	1	0	3	0	1	6	0
§2E3.1	65	24	0	0	5	0	8	1	13	0	2	10	2
§2E3.2	0	0	0	0	0	0	0	0	0	0	0	0	0
§2E3.3	0	0	0	0	0	0	0	0	0	0	0	0	0
§2E4.1	29	8	0	0	0	0	7	0	3	2	1	8	0
§2E5.1	6	0	0	0	0	0	1	0	0	0	0	5	0
§2E5.2	0	0	0	0	0	0	0	0	0	0	0	0	0
§2E5.3	2	2	0	0	0	0	0	0	0	0	0	0	0
§2E5.4	0	0	0	0	0	0	0	0	0	0	0	0	0
§2E5.5	0	0	0	0	0	0	0	0	0	0	0	0	0
§2E5.6	0	0	0	0	0	0	0	0	0	0	0	0	0
§2F1.1 §2F1.2	6	2	0	0	2 0	0	1 0	0	0	0	0	1 0	0
§2F1.2 §2G1.1	72		0		-			0	4	0	0	14	
§2G1.1 §2G1.2	0	37 0	0	2 0	8	1 0	5 0	0	0	0	0	0	1 0
§2G1.2 §2G1.3	403	178	2	2	15	0	59	0	61	4	3	78	1
§2G1.3 §2G2.1	462	178	2 2	0	7	0	13	0	121	4		132	
§2G2.1 §2G2.2	1,403	376	5	1	29	0	22	0	332	23		596	6 5
§2G2.2 §2G2.3	1,403	0	0	0	0	0	0	0	0	0	0	0	
§2G2.3 §2G2.4	0	0	0	0	0	0	0	0	0	0	0	0	0
§2G2.4 §2G2.5	0	0	0	0	0	0	0	0	0	0	0	0	0
§2G2.5 §2G2.6	9	0	0	0	0	0	4	0	1	0	0	4	0
§2G2.0 §2G3.1	26	7	3	0	5	0	0	0	2	0	0	9	0
§2G3.1	0	0	0	0	0	0		0	0	0	0	0	0
§2G3.2 §2H1.1	54	12	1	0	0	0	13	0	15	0	0	12	1
§2H1.1 §2H1.2	0	0	0	0	0	0	0	0	0	0	0	0	
§2H1.2 §2H1.3	0	0	0	0	0	0	0	0	0	0	0	0	0
§2H1.3 §2H1.4	0	0	0	0	0	0	0	0	0	0	0	0	0
§2H1.4 §2H1.5	0	0	0	0	0	0	0	0	0	0	0	0	0
§2H1.5 §2H2.1	4	4	0	0	0	0	0	0	0	0	0	0	0
§2H2.1 §2H3.1	7	3	0	0	0	0	2	0	0	0	0	2	0
§2H3.1 §2H3.2	0	0	0	0	0	0	0	0	0	0	0	0	0
§2H3.2 §2H3.3	2	2	0	0	0	0	0	0	0	0	0	0	
54113.3	2	4	1	U	ı	U	1	U	U	1	U	1	U

Table 28 (cont.)

		Within	-	vard rture <sup>4</sup>	Above	Range All	Govern	ment Sp			rture <sup>5</sup>	Below	Range All
Guideline	Total	Guideline Range		With <i>Booker</i>	With Booker		§5K1.1	§5K3.1	Other Gov't		Booker	With Booker	
§2H4.1	11	3	1	0	0	0	0	0	3	0	0	4	0
§2H4.2	0	0	0	0	0	0	0	0	0	0	0	0	0
§2J1.1	0	0	0	0	0	0	0	0	0	0	0	0	0
§2J1.2	130	46	1	1	5	0	22	0	23	1	0	31 13	0
§2J1.3 §2J1.4	36 7	10 6	0	0 0	1 0	0	5 0	0	7 0	0	0	13	0
§2J1.5	1	1	0	0	0	0	0	0	0	0	0	0	0
§2J1.6	40	24	2	0	1	0	0	0	6	1	1	5	0
§2J1.7	0	0	0	0	0	0	0	0	0	0	0	0	0
§2J1.8	0	0	0	0	0	0	0	0	0	0	0	0	0
§2J1.9	0	0	0	0	0	0	0	0	0	0	0	0	0
§2K1.1 §2K1.2	1 0	1	0	0	0 0	0	0 0	0	0	0	0	0 0	$0 \\ 0$
§2K1.2 §2K1.3	30	13	1	0	1	0	2	0	3		0	9	0
§2K1.4	53	20	1	0	4	0	12	0	5	0	0	11	0
§2K1.5	1	1	0	0	0	0	0	0	0	0	0	0	0
§2K1.6	1	1	0	0	0	0	0	0	0	0	0	0	0
§2K1.7	0	0	0	0	0	0	0	0	0	0	0	0	0
§2K2.1	6,365	3,475	60	16	239	9	370	8	600	88	48	1,430	22
§2K2.2	0	0	0	0	0	0	0	0	0	0	0	0	0
§2K2.3 §2K2.4 <sup>3</sup>	0	0	0	0	0	0	0	0	0	0	0	0	0
§2K2.4 §2K2.5	12	 11	0	0	1	0	0	0	0	0	0	0	0
§2K2.6	3	2	0	0	0	0	1	0	0	0	0	0	0
§2K3.1	0	0	0	0	0	0	0	0	0	0	0	0	0
§2K3.2	0	0	0	0	0	0	0	0	0	0	0	0	0
§2L1.1	2,765	1,229	7	4	29	10	147	904	88	37	1	296	13
§2L1.2	15,895	10,336	110	17	373	10	31	3,189	211	450	38	1,064	66
§2L1.3 §2L2.1	0 153	0 77	0	0 0	0 2	0 1	0 27	0	0 13	0	0	32	0
§2L2.1 §2L2.2	691	514	2	3	13	0	2	42	13	20	2	70	10
§2L2.3	0	0	0	0	0	0	0	0	0	0	0	0	0
§2L2.4	0	0	0	0	0	0	0	0	0	0	0	0	0
§2L2.5	0	0	0	0	0	0	0	0	0	0	0	0	0
§2M1.1	0	0	0	0	0	0	0	0	0	0	0	0	0
§2M2.1	0	0	0	0	0 0	0	0	0	0	0	0	0	0
§2M2.2 §2M2.3	0	0	0	0 0	0	0	0 0	0	0	0	0	0	0
§2M2.4	0	0	0	0	0	0	0	0	0	0	0	0	0
§2M3.1	0	0	0	0	0	0	0	0	0	0	0	0	0
§2M3.2	0	0	0	0	0	0	0	0	0	0	0	0	0
§2M3.3	1	0	0	0	0	0	0	0	0	0	0	1	0
§2M3.4	0	0	0	0	0	0	0	0	0	0	0	0	0
§2M3.5 §2M3.6	0	0	0 0	0	0 0	0	0 0	0	0	0	0	0 0	$0 \\ 0$
§2M3.7	0	0	0		0	0	0	0	0	0	0	0	0
§2M3.8	0	0	0		0	0	0	0	0	0	0	0	0
§2M3.9	0	0	0		0	0	0	0	0	0	0	0	0
§2M4.1	0	0	0	0	0	0	0	0	0	0	0	0	0
§2M5.1	19	1	0	0	0	0	9	0	4	2	0	3	0
§2M5.2	108	33	0	0	0	0	22	1	12	3	3	33	1
§2M5.3	21	3	0		0	0	4	0	1	0	3	10	0
§2M6.1 §2M6.2	5 1	2 1	0	0	0 0	0	1 0	0	1 0	0	0	1 0	$0 \\ 0$
§2N10.2 §2N1.1	8	0	0	0	1	0	1	0	4	0	0	2	0
§2N1.2	0	0	0		0	0	0	0	0	0		0	0
			•		•		•			•		•	

Table 28 (cont.)

			Upv	vard						Dowr	ward		
		Within	Depa	rture <sup>4</sup>	Above	Range	Govern	ment Sp	onsored	Depa	rture <sup>5</sup>	Below	Range
		Guideline	Gdline		With	All			Other	Gdline		With	All
Guideline	Total	Range	Only	Booker	Booker	Others	§5K1.1	§5K3.1	Gov't	Only	Booker	Booker	Others
§2N1.3	0	0	0	0	0	0	0	0	0	0	0	0	0
§2N2.1	28	25	0	1	0	1	0	0	1	0	0	0	0
§2N3.1	0	0	0	0	0	0	0	0	0	0	0	0	0
§2P1.1	321	217	0	0	5	1	6	2	28	4	0	55	3
§2P1.2	133	85	0	0	6	0	2	0	26	0	0	13	1
§2P1.3	1	1	0	0	0	0	0	0	0	0	0	0	0
§2P1.4	0	0	0	0	0	0	0	0	0	0	0	0	0
§2Q1.1	0	0	0	0	0	0	0	0	0	0	0	0	0
§2Q1.2	22	6	0	0	0	0	4	0	4	1	0	6	1
§2Q1.3	33	13	0	0	0	0	5	0	5	1	2	7	0
§2Q1.4	0	0	0	0	0	0	0	0	0	0	0	0	0
§2Q1.5	0	0	0	0	0	0	0	0	0	0	0	0	0
§2Q1.6	0	0	0	0	0	0	0	0	0	0	0	0	0
§2Q2.1	63	24	0	0	0	0	12	0	12	1	0	13	1
§2Q2.2	0	0	0	0	0	0	0	0	0	0	0	0	0
§2R1.1	26	6	0	0	0	0	16	0	0	0	0	4	0
§2S1.1	1,086	271	1	0	5	0	351	4	164	15	12	254	9
§2S1.2	0	0	0	0	0	0	0	0	0	0	0	0	0
§2S1.3	174	65	1	0	1	0	29	2	27	3	0	45	1
§2S1.4	0	0	0	0	0	0	0	0	0	0	0	0	0
§2T1.1	436	121	0	0	6	2	52	1	52	8	6	181	7
§2T1.2	0	0	0	0	0	0	0	0	0	0	0	0	0
§2T1.3	0	0	0	0	0	0	0	0	0	0	0	0	0
§2T1.4	161	36	0	0	2	0	36	0	15	2	2	68	0
§2T1.5	0	0	0	0	0	0	0	0	0	0	0	0	0
§2T1.6	47	10	0	0	0	0	4	0	3	4	0	25	1
§2T1.7	0	0	0	0	0	0	0	0	0	0	0	0	0
§2T1.8	0	0	0	0	0	0	0	0	0	0	0	0	0
§2T1.9	3 2	2 0	0	0	0	0	$\begin{pmatrix} 1 \\ 0 \end{pmatrix}$	0	0	0	0	0 2	0
§2T2.1	0		0		0			0	0	0	0		0
§2T2.2 §2T3.1	6	0 2	0	0 1	0 0	0	1	0	1	0	0	0	0
§2T3.1 §2T3.2	0	0	0	0	0	0	0	0	0	0	0	0	0
§2T4.1	0	0	0	0	0	0	0	0	0	0	0	0	0
§2X1.1	15	5	1	0	0	0	2	0	3	0	0	4	0
§2X1.1	0	0	0	0	0	0	0	0	0	0	0	0	0
§2X3.1	99	38	1	0	1	0	19	0	14	0	0	26	0
§2X4.1	306	159	0	0	5	0	28	0	33	1	1	74	5
§2X5.1	0	0	0	0	0	0	0	0	0	0	0	0	0
§2X5.2	168	157	0	0	5	0	0	0	2	0	1	3	0
§2X6.1	0	0	0	0	0	0	0	0	0	0	0	0	0
§2X7.1	1	0	0	0	0	0	0	0	1	0	0	0	0
§2X7.2	0	0	0	0	0	0	0	0	0	0		0	0
TOTAL	62,741	29,775	346		1,275	81	7,080	5,524	5,326	1,133	419	11,366	313
	V-1,1 11	_>,	2.0	100	_,	0.	.,000	-, T	-,5=0	_,	11/	,000	210

<sup>1</sup> Of the 66,873 cases, 4,132 were excluded due to one or both of the following reasons: information was missing from the submitted documents that prevented the comparison of the sentence and the guideline range (607) or missing guideline applied (4,116). Descriptions of variables used in this table are provided in Appendix A.

<sup>&</sup>lt;sup>2</sup> In 1,069 cases, the defendant was convicted of one or more counts of violating 18 U.S.C. § 1028A. By statute, the punishment for this crime must be served consecutively to any other punishment; therefore, in these 1,069 cases the conviction for this crime did not affect the guideline calculation for the underlying offense.

<sup>&</sup>lt;sup>3</sup> In 2,108 cases, the defendant was convicted of one or more counts of violating 18 U.S.C. § 924(c). By statute, the punishment for this crime must be served consecutively to any other punishment; therefore, in these 2,108 cases the conviction for this crime did not affect the guideline calculation for the underlying offense.

<sup>&</sup>lt;sup>4</sup> See Tables 24-24B for a list of departure reasons comprising these categories.

<sup>&</sup>lt;sup>5</sup> See Tables 25-25B for a list of departure reasons comprising these categories.

Table 28A

ATTRIBUTION CATEGORY FOR CASES OUTSIDE OF THE GUIDELINE RANGE<sup>1</sup> Fiscal Year 2017

							Pursu	Pursuant to a Plea Agreement	a Agreeı	nent	
		§5K1.1	1	\$5K3.1	1:			Plea w/ Departure	arture	Plea Agreement	nent
		Substantial	tial	Early	<b>A</b>	Binding Plea	Plea	Court		States Gov't	v't
	TOTAL	Assistance <sup>2</sup>	ce <sup>2</sup>	Disposition <sup>2</sup>	ion <sup>2</sup>	Accepted by Court	y Court	Finds Reasonable	onable	Will Not Oppose	bose
	CASES	Z	%	Z	%	Z	%	Z	%	Z	%
TOTAL	33,714	7,149	21.2	5,971	17.7	5,226	15.5	6,917	20.5	732	2.2
Above Range	1,950	21	1.1	14	0.7	295	15.1	159	8.2	9	0.3
Upward Departure From Guideline Range	352	0	0.0	0	0.0	105	29.8	51	14.5	3	6.0
Upward Departure With Booker/18 U.S.C. § 3553	104	0	0.0	0	0.0	6	8.7	12	11.5	0	0.0
Above Guideline Range With Booker/18 U.S.C. § 3553	1,411	0	0.0	0	0.0	175	12.4	84	0.9		0.1
All Remaining Cases Above Guideline Range	83	21	25.3	14	16.9	9	7.2	12	14.5	2	2.4
Government Sponsored Below Range	18,417	7,128	38.7	5,957	32.3	4,931	26.8	6,758	36.7	726	3.9
§5K1.1 Substantial Assistance Departure	7,128	7,128	100.0	129	1.8	301	4.2	2,172	30.5	27	0.4
§5K3.1 Early Disposition Program Departure	5,828	0	0.0	5,828	100.0	2,625	45.0	3,179	54.5	394	8.9
Other Government Sponsored Below Range	5,461	0	0.0	0	0.0	2,005	36.7	1,407	25.8	305	5.6
Non-Government Sponsored Below Range	13,347	0	0.0	0	0.0	0	0.0	0	0.0	0	0.0
Downward Departure From Guideline Range	1,142	0	0.0	0	0.0	0	0.0	0	0.0	0	0.0
Downward Departure With Booker/18 U.S.C. § 3553	421	0	0.0	0	0.0	0	0.0	0	0.0	0	0.0
Below Guideline Range With Booker/18 U.S.C. § 3553	11,457	0	0.0	0	0.0	0	0.0	0	0.0	0	0.0
All Remaining Cases Below Guideline Range	327	0	0.0	0	0.0	0	0.0	0	0.0	0	0.0

Table 28A (cont.)

		Pursi	Pursuant to a Motion Not in a Plea Agreement	Iotion No	t in a Plea	Agreeme	ınt					
	Other		Defense	je Se	Defense	je je			Other than	han	No	
	Government	nent	Motion/Gov't	jov't	Motion/Gov'1	,0v't	Joint		a Plea/Motion	otion	Information	tion
	Motion	u	Did Not Object	bject	Did Object	ject	Motion	n	by Parties	ties	Available	ole
	Z	%	Z	%	Z	%	Z	%	Z	%	N	%
TOTAL	5,323	15.8	5,153	15.3	2,856	17.4	1,213	3.6	4,955	14.7	2,605	7.7
Above Range	364	18.7	9	0.3	6	0.5	18	6.0	794	40.7	392	20.1
Upward Departure From Guideline Range	83	23.6	1	0.3	-	0.3	4	1.1	114	32.4	27	7.7
Upward Departure With Booker/18 U.S.C. § 3553	47	45.2	1	1.0	П	1.0	_	1.0	39	37.5	10	9.6
Above Guideline Range With Booker/18 U.S.C. § 3553	221	15.7	4	0.3	9	0.4	12	6.0	624	44.2	312	22.1
All Remaining Cases Above Guideline Range	13	15.7	0	0.0		1.2	1	1.2	17	20.5	43	51.8
S-{												
Government Sponsored Below Range	4,959	26.9	1,380	7.5	1,168	6.3	1,195	6.5	1,029	9.9	180	1.0
§5K1.1 Substantial Assistance Departure	3,953	55.5	682	9.6	495	6.9	247	3.5	593	8.3	0	0.0
§5K3.1 Early Disposition Program Departure	190	3.3	333	5.7	442	7.6	109	1.9	175	3.0	0	0.0
Other Government Sponsored Below Range	816	14.9	365	6.7	231	4.2	839	15.4	261	4.8	180	3.3
Non-Government Sponsored Below Range	0	0.0	3,767	28.2	4,679	35.1	0	0.0	3,132	23.5	2,033	15.2
Downward Departure From Guideline Range	0	0.0	556	48.7	196	17.2	0	0.0	277	24.3	122	10.7
Downward Departure With Booker/18 U.S.C. § 3553	0	0.0	124	29.5	160	38.0	0	0.0	141	33.5	09	14.3
Below Guideline Range With Booker/18 U.S.C. § 3553	0	0.0	3,087	26.9	4,323	37.7	0	0.0	2,699	23.6	1,539	13.4
All Remaining Cases Below Guideline Range	0	0.0	0	0.0	0	0.0	0	0.0	15	4.6	312	95.4

<sup>1</sup> Multiple attributions may be made on the SOR. Therefore, the numbers reported in this table may exceed the number of total cases. For example, among SORs with an attribution, 14,004 cases indicated more than <sup>2</sup> For cases in which the court submitted a Statement of Reasons (SOR) form with a revision date of 11/15 or later, information for these categories was taken from Part V.C. of the SOR. For cases in which the court one attribution. Note that only outside of the range cases are included in this table. Descriptions of variables used in this table are provided in Appendix A.

SOURCE: U.S. Sentencing Commission, 2017 Datafile, USSCFY17.

submitted a prior version of the SOR form, the information was taken from Part V.B. of the SOR form.

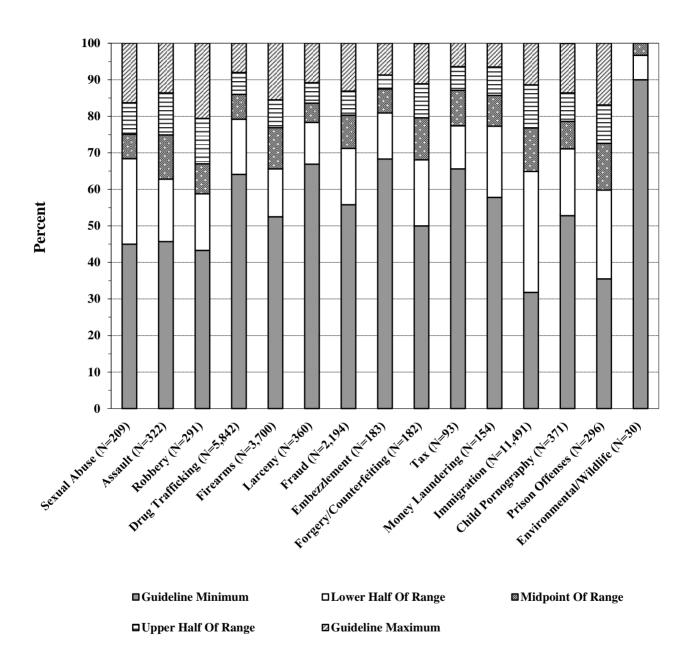
Table 29
WITHIN RANGE CASES: POSITION OF SENTENCE FOR OFFENDERS
IN EACH PRIMARY OFFENSE CATEGORY<sup>1</sup>
Fiscal Year 2017

		Guidel Minim		Lower lof Ran		Midpo of Rai		Upper l		Guidel Maxim	
PRIMARY OFFENSE	TOTAL	N	%	N	%	N	%	N	%	N	%
TOTAL	27,419	12,866	46.9	6,194	22.6	2,739	10.0	2,440	8.9	3,180	11.6
Murder	20	4	20.0	5	25.0	1	5.0	5	25.0	5	25.0
Manslaughter	21	7	33.3	2	9.5	4	19.0	2	9.5	6	28.6
Kidnapping/Hostage Taking	18	9	50.0	4	22.2	1	5.6	2	11.1	2	11.1
Sexual Abuse	209	94	45.0	49	23.4	14	6.7	18	8.6	34	16.3
Assault	322	147	45.7	55	17.1	39	12.1	37	11.5	44	13.7
Robbery	291	126	43.3	45	15.5	24	8.2	36	12.4	60	20.6
Arson	8	7	87.5	1	12.5	0	0.0	0	0.0	0	0.0
Drugs - Trafficking	5,842	3,746	64.1	881	15.1	399	6.8	348	6.0	468	8.0
<b>Drugs - Communication Facility</b>	61	30	49.2	9	14.8	7	11.5	2	3.3	13	21.3
<b>Drugs - Simple Possession</b>	164	114	69.5	35	21.3	9	5.5	3	1.8	3	1.8
Firearms	3,700	1,943	52.5	483	13.1	417	11.3	280	7.6	577	15.6
Burglary/B&E	14	5	35.7	2	14.3	4	28.6	2	14.3	1	7.1
Auto Theft	25	8	32.0	4	16.0	4	16.0	4	16.0	5	20.0
Larceny	360	241	66.9	41	11.4	19	5.3	20	5.6	39	10.8
Fraud	2,194	1,224	55.8	338	15.4	200	9.1	144	6.6	288	13.1
Embezzlement	183	125	68.3	23	12.6	12	6.6	7	3.8	16	8.7
Forgery/Counterfeiting	182	91	50.0	33	18.1	21	11.5	17	9.3	20	11.0
Bribery	30	14	46.7	7	23.3	1	3.3	0	0.0	8	26.7
Tax	93	61	65.6	11	11.8	9	9.7	6	6.5	6	6.5
Money Laundering	154	89	57.8	30	19.5	13	8.4	12	7.8	10	6.5
Racketeering/Extortion	244	120	49.2	47	19.3	24	9.8	23	9.4	30	12.3
Gambling/Lottery	16	9	56.3	3	18.8	1	6.3	1	6.3	2	12.5
Civil Rights	14	10	71.4	2	14.3	1	7.1	0	0.0	1	7.1
Immigration	11,491	3,649	31.8	3,804	33.1	1,371	11.9	1,353	11.8	1,314	11.4
Child Pornography	371	196	52.8	68	18.3	28	7.5	29	7.8	50	13.5
Prison Offenses	296	105	35.5	72	24.3	38	12.8	31	10.5	50	16.9
Administration of Justice Offenses	500	289	57.8	51	10.2	47	9.4	31	6.2	82	16.4
Environmental/Wildlife	30	27	90.0	2	6.7	1	3.3	0	0.0	0	0.0
National Defense	20	11	55.0	3	15.0	4	20.0	1	5.0	1	5.0
Antitrust	7	6	85.7	1	14.3	0	0.0	0	0.0	0	0.0
Food & Drug	29	24	82.8	2	6.9	2	6.9	0	0.0	1	3.4
Other Miscellaneous Offenses	510	335	65.7	81	15.9	24	4.7	26	5.1	44	8.6

Of the 66,873 cases, 32,552 were sentenced within the applicable guideline range. Of these, 29,449 cases had complete guideline application information. An additional 2,030 cases were excluded due to several logical criteria. Descriptions of variables used in this table are provided in Appendix A.

Figure H

## WITHIN RANGE CASES: POSITION OF SENTENCE FOR OFFENDERS IN SELECTED PRIMARY OFFENSE CATEGORIES<sup>1</sup> Fiscal Year 2017



<sup>&</sup>lt;sup>1</sup> Only selected offense types were included in this figure. This figure includes only within range cases with complete guideline application information. Additionally, cases were excluded due to several logical criteria or missing point in range information. See Table 29 for all offenses. Descriptions of variables used in this figure are provided in Appendix A.

§5K1.1 SUBSTANTIAL ASSISTANCE DEPARTURE CASES: DEGREE OF DECREASE FOR OFFENDERS IN EACH PRIMARY OFFENSE CATEGORY<sup>1</sup> Fiscal Year 2017

Table 30

PRIMARY OFFENSE	N	Median Sentence in Months	Median Decrease in Months From Guideline Minimum	Median Percent Decrease From Guideline Minimum
TOTAL	6,867	36	33	49.2
Murder	6	120	86	45.4
Manslaughter	0			
Kidnapping/Hostage Taking	12	120	109	46.1
Sexual Abuse	63	63	60	44.8
Assault	6	16	19	47.1
Robbery	56	48	28	34.7
Arson	10	34	26	44.2
Drugs - Trafficking	4,151	50	41	45.0
Drugs - Communication Facility	33	0	24	99.9
<b>Drugs - Simple Possession</b>	1			
Firearms	620	50	33	41.7
Burglary/B&E	2			
Auto Theft	14	35	32	45.1
Larceny	44	6	18	72.1
Fraud	966	6	21	77.1
Embezzlement	20	0	12	100.0
Forgery/Counterfeiting	34	0	16	100.0
Bribery	34	6	26	87.9
Tax	48	0	18	100.0
Money Laundering	180	18	28	63.1
Racketeering/Extortion	132	40	45	48.9
Gambling/Lottery	7	0	6	100.0
Civil Rights	13	24	30	54.0
Immigration	181	12	10	49.9
Child Pornography	32	120	64	38.5
Prison Offenses	8	7	5	40.0
<b>Administration of Justice Offenses</b>	72	0	12	100.0
Environmental/Wildlife	16	0	17	100.0
National Defense	20	19	32	67.4
Antitrust	17	0	12	100.0
Food & Drug	11	0	10	100.0
Other Miscellaneous Offenses	58	0	18	100.0

Of the 66,873 cases, 7,128 received a §5K1.1 substantial assistance departure. Of these, 6,942 cases had complete guideline application information. Due to an inability to calculate the extent of departure for cases with a guideline minimum of life, an additional 73 cases were also excluded from this table. Of the remaining 6,869 cases, two were excluded due to missing sentence information. Note that the information presented in this table does include sentences of probation, but does not include any time of alternative confinement as described in USSG §5C1.1. Descriptions of variables used in this table are provided in Appendix A.

§5K3.1 EARLY DISPOSITION PROGRAM DEPARTURE CASES: DEGREE OF DECREASE FOR OFFENDERS IN EACH PRIMARY OFFENSE CATEGORY<sup>1</sup> Fiscal Year 2017

Table 30A

PRIMARY OFFENSE	N	Median Sentence in Months	Median Decrease in Months From Guideline Minimum	Median Percent Decrease From Guideline Minimum
TOTAL	5,442	11	6	42.9
Murder	0			
Manslaughter	1			
Kidnapping/Hostage Taking	0			
Sexual Abuse	0			
Assault	4	21	11	34.2
Robbery	0			
Arson	0			
Drugs - Trafficking	1,316	24	28	52.9
Drugs - Communication Facility	0			
<b>Drugs - Simple Possession</b>	0			
Firearms	7	30	12	34.8
Burglary/B&E	0			
Auto Theft	2			
Larceny	1			
Fraud	3	6	12	66.4
Embezzlement	0			
Forgery/Counterfeiting	0			
Bribery	0			
Tax	3	36	33	48.6
Money Laundering	2			
Racketeering/Extortion	0			
Gambling/Lottery	0			
Civil Rights	0			
Immigration	4,097	8	6	40.0
Child Pornography	0			
Prison Offenses	1			
<b>Administration of Justice Offenses</b>	1			
Environmental/Wildlife	0			
National Defense	0			
Antitrust	0			
Food & Drug	0			
Other Miscellaneous Offenses	4	1	21	96.2

Of the 66,873 cases, 5,828 received a §5K3.1 early disposition program departure. Of these, 5,444 cases had complete guideline application information. Of these cases, two were excluded due to missing sentence information. Note that the information presented in this table does include sentences of probation, but does not include any time of alternative confinement as described in USSG §5C1.1. Descriptions of variables used in this table are provided in Appendix A.

OTHER GOVERNMENT SPONSORED BELOW RANGE CASES: DEGREE OF DECREASE FOR OFFENDERS IN EACH PRIMARY OFFENSE CATEGORY<sup>1</sup>
Fiscal Year 2017

Table 31

PRIMARY OFFENSE	N	Median Sentence in Months	Median Decrease in Months From Guideline Minimum	Median Percent Decrease From Guideline Minimum
TOTAL	5,202	34	21	43.3
Murder	9	90	33	27.5
Manslaughter	6	41	15	17.1
Kidnapping/Hostage Taking	6	105	52	26.0
Sexual Abuse	111	120	48	33.3
Assault	130	17	12	49.3
Robbery	62	48	29	32.8
Arson	4	48	14	25.6
Drugs - Trafficking	1,990	55	32	41.2
Drugs - Communication Facility	30	2	20	95.4
<b>Drugs - Simple Possession</b>	6	0	6	95.9
Firearms	764	46	18	29.4
Burglary/B&E	5	6	12	66.7
Auto Theft	3	18	15	28.6
Larceny	68	0	10	100.0
Fraud	583	9	15	66.7
Embezzlement	26	0	10	100.0
Forgery/Counterfeiting	28	8	12	59.7
Bribery	24	3	19	86.9
Tax	52	0	12	100.0
Money Laundering	104	7	18	75.5
Racketeering/Extortion	127	60	27	42.7
Gambling/Lottery	12	0	6	100.0
Civil Rights	13	0	12	100.0
Immigration	321	12	6	38.6
Child Pornography	426	70	55	44.4
Prison Offenses	53	12	6	33.3
<b>Administration of Justice Offenses</b>	105	0	12	100.0
Environmental/Wildlife	12	0	12	100.0
<b>National Defense</b>	10	19	30	60.8
Antitrust	1			
Food & Drug	9	0	12	100.0
Other Miscellaneous Offenses	102	0	10	100.0

Of the 66,873 cases, 5,461 received an other government sponsored downward departure. Of these, 5,259 cases had complete guideline application information. Due to an inability to calculate the extent of departure for cases with a guideline minimum of life, an additional 57 cases were also excluded from this table. Note that the information presented in this table does include sentences of probation, but does not include any time of alternative confinement as described in USSG §5C1.1. Descriptions of variables used in this table are provided in Appendix A.

DOWNWARD DEPARTURES FROM GUIDELINE RANGE: DEGREE OF DECREASE FOR OFFENDERS IN EACH PRIMARY OFFENSE CATEGORY<sup>1</sup> Fiscal Year 2017

Table 31A

PRIMARY OFFENSE	N	Median Sentence in Months	Median Decrease in Months From Guideline Minimum	Median Percent Decrease From Guideline Minimum
TOTAL	1,108	18	10	33.2
Murder	0			
Manslaughter	2			
Kidnapping/Hostage Taking	3	290	70	19.4
Sexual Abuse	4	83	26	21.5
Assault	17	6	8	43.1
Robbery	9	57	16	18.6
Arson	0			
Drugs - Trafficking	283	36	12	28.5
<b>Drugs - Communication Facility</b>	2			
<b>Drugs - Simple Possession</b>	1			
Firearms	107	30	10	21.7
Burglary/B&E	1			
Auto Theft	3	48	3	16.7
Larceny	12	0	8	100.0
Fraud	48	15	10	50.0
Embezzlement	5	0	12	100.0
Forgery/Counterfeiting	8	13	5	34.1
Bribery	3	18	4	16.7
Tax	10	0	12	100.0
Money Laundering	14	7	20	73.2
Racketeering/Extortion	15	46	18	21.7
Gambling/Lottery	0			
Civil Rights	0			
Immigration	503	15	6	33.3
Child Pornography	26	63	34	35.1
Prison Offenses	5	6	3	25.0
<b>Administration of Justice Offenses</b>	11	18	6	25.0
Environmental/Wildlife	1			
National Defense	3	36	24	42.9
Antitrust	0			
Food & Drug	0			
Other Miscellaneous Offenses	12	0	10	100.0

Of the 66,873 cases, 1,142 received a downward departure from the guideline range. Of these, 1,111 cases had complete guideline application information. Due to an inability to calculate the extent of departure for cases with a guideline minimum of life, an additional three cases were also excluded from this table. Note that the information presented in this table does include sentences of probation, but does not include any time of alternative confinement as described in USSG §5C1.1. Descriptions of variables used in this table are provided in Appendix A.

DOWNWARD DEPARTURES WITH BOOKER/18 U.S.C. § 3553: DEGREE OF DECREASE FOR OFFENDERS IN EACH PRIMARY OFFENSE CATEGORY<sup>1</sup> Fiscal Year 2017

Table 31B

PRIMARY OFFENSE	N	Median Sentence in Months	Median Decrease in Months From Guideline Minimum	Median Percent Decrease From Guideline Minimum
TOTAL	403	27	21	42.9
Murder	0			
Manslaughter	1			
Kidnapping/Hostage Taking	0			
Sexual Abuse	3	108	15	11.1
Assault	8	19	10	31.7
Robbery	9	42	29	38.1
Arson	0			
Drugs - Trafficking	152	48	29	42.6
<b>Drugs - Communication Facility</b>	1			
<b>Drugs - Simple Possession</b>	0			
Firearms	62	34	22	38.4
Burglary/B&E	0			
Auto Theft	0			
Larceny	4	0	11	100.0
Fraud	51	21	15	42.7
Embezzlement	5	0	12	100.0
Forgery/Counterfeiting	3	24	9	20.0
Bribery	2			
Tax	4	1	11	93.4
Money Laundering	9	15	15	59.5
Racketeering/Extortion	9	24	24	52.6
Gambling/Lottery	1			
Civil Rights	0			
Immigration	40	12	7	38.8
Child Pornography	15	60	51	42.9
Prison Offenses	0			
Administration of Justice Offenses	5	11	12	48.1
Environmental/Wildlife	1			
National Defense	4	110	610	71.9
Antitrust	0			
Food & Drug	1			
Other Miscellaneous Offenses	13	0	18	94.5

Of the 66,873 cases, 421 received a downward departure from the guideline range with *Booker*/18 U.S.C. § 3553. Of these, 407 cases had complete guideline application information. Due to an inability to calculate the extent of departure for cases with a guideline minimum of life, an additional four cases were also excluded from this table. Note that the information presented in this table does include sentences of probation, but does not include any time of alternative confinement as described in USSG §5C1.1. Descriptions of variables used in this table are provided in Appendix A.

BELOW GUIDELINE RANGE WITH *BOOKER*/18 U.S.C. § 3553: DEGREE OF DECREASE FOR OFFENDERS IN EACH PRIMARY OFFENSE CATEGORY<sup>1</sup> Fiscal Year 2017

Table 31C

PRIMARY OFFENSE	N	Median Sentence in Months	Median Decrease in Months From Guideline Minimum	Median Percent Decrease From Guideline Minimum
TOTAL	11,157	24	14	34.9
Murder	5	132	19	12.6
Manslaughter	6	12	12	44.4
Kidnapping/Hostage Taking	5	156	34	17.0
Sexual Abuse	112	96	30	33.3
Assault	107	12	10	44.4
Robbery	156	46	16	23.7
Arson	5	16	21	56.7
Drugs - Trafficking	3,822	48	21	31.3
<b>Drugs - Communication Facility</b>	60	13	15	61.2
Drugs - Simple Possession	8	0	6	100.0
Firearms	1,699	36	12	26.8
Burglary/B&E	7	21	12	49.4
Auto Theft	5	12	18	84.6
Larceny	154	2	6	81.8
Fraud	1,482	16	12	47.8
Embezzlement	104	1	9	87.1
Forgery/Counterfeiting	89	7	11	50.0
Bribery	54	15	15	53.9
Tax	185	1	12	91.7
Money Laundering	173	12	15	49.9
Racketeering/Extortion	227	36	19	35.7
Gambling/Lottery	9	0	10	100.0
Civil Rights	10	3	18	92.4
Immigration	1,439	12	6	33.2
Child Pornography	701	72	51	38.4
Prison Offenses	70	8	6	46.6
Administration of Justice Offenses	229	10	10	52.0
Environmental/Wildlife	18	0	12	100.0
National Defense	25	34	37	57.5
Antitrust	5	14	10	43.2
Food & Drug	18	4	12	95.0
Other Miscellaneous Offenses	168	0	10	99.8

Of the 66,873 cases, 11,457 were sentenced below the guideline range with *Booker/*18 U.S.C. § 3553. Of these, 11,226 cases had complete guideline application information. Due to an inability to calculate the extent of departure for cases with a guideline minimum of life, an additional 65 cases were also excluded from this table. Of the remaining 11,161 cases, four were excluded due to missing sentence information. Note that the information presented in this table does include sentences of probation, but does not include any time of alternative confinement as described in USSG §5C1.1. Descriptions of variables used in this table are provided in Appendix A.

ALL REMAINING BELOW GUIDELINE RANGE CASES: DEGREE OF DECREASE FOR OFFENDERS IN EACH PRIMARY OFFENSE CATEGORY<sup>1</sup> Fiscal Year 2017

Table 31D

PRIMARY OFFENSE	N	Median Sentence in Months	Median Decrease in Months From Guideline Minimum	Median Percent Decrease From Guideline Minimum
TOTAL		6	6	
	298		0	51.1
Murder	0			
Manslaughter	0			
Kidnapping/Hostage Taking	0		<del></del>	
Sexual Abuse	2			
Assault	4	19	12	33.9
Robbery	3	45	12	20.5
Arson	0			
Drugs - Trafficking	61	39	13	34.3
<b>Drugs - Communication Facility</b>	2			
Drugs - Simple Possession	2			
Firearms	30	40	12	21.1
Burglary/B&E	0			
Auto Theft	0			
Larceny	4	0	6	100.0
Fraud	47	6	6	73.0
Embezzlement	5	0	6	100.0
Forgery/Counterfeiting	2			
Bribery	0			
Tax	7	0	12	100.0
Money Laundering	6	6	7	80.0
Racketeering/Extortion	1			
Gambling/Lottery	2			
Civil Rights	0			
Immigration	82	0	4	100.0
Child Pornography	11	180	60	26.9
Prison Offenses	4	2	6	75.0
Administration of Justice Offenses	11	0	8	100.0
Environmental/Wildlife	1			
National Defense	0			
Antitrust	0			
Food & Drug	0			
Other Miscellaneous Offenses	11	0	6	100.0

Of the 66,873 cases, 327 were otherwise sentenced below the guideline range. Of these, 302 cases had complete guideline application information. Due to an inability to calculate the extent of departure for cases with a guideline minimum of life, an additional four cases were also excluded from this table. Note that the information presented in this table does include sentences of probation, but does not include any time of alternative confinement as described in USSG §5C1.1. Descriptions of variables used in this table are provided in Appendix A.

UPWARD DEPARTURES FROM GUIDELINE RANGE: DEGREE OF INCREASE FOR OFFENDERS IN EACH PRIMARY OFFENSE CATEGORY<sup>1</sup> Fiscal Year 2017

Table 32

		Median Sentence	Median Increase in Months From	Median Percent Increase From
PRIMARY OFFENSE	N	in Months	Guideline Maximum	Guideline Maximum
TOTAL	343	48	12	42.9
Murder	2			
Manslaughter	9	120	39	56.5
Kidnapping/Hostage Taking	0			
Sexual Abuse	5	100	54	50.0
Assault	23	57	11	43.9
Robbery	4	106	18	19.3
Arson	1			
Drugs - Trafficking	64	67	17	36.7
<b>Drugs - Communication Facility</b>	1			
Drugs - Simple Possession	2			
Firearms	70	78	16	32.9
Burglary/B&E	0			
Auto Theft	1			
Larceny	1			
Fraud	12	52	10	29.6
Embezzlement	1			
Forgery/Counterfeiting	1			
Bribery	0			
Tax	0			
Money Laundering	0			
Racketeering/Extortion	6	144	35	24.3
Gambling/Lottery	0			
Civil Rights	2			
Immigration	118	21	7	50.0
Child Pornography	7	240	30	19.0
Prison Offenses	0			
Administration of Justice Offenses	7	48	18	62.2
Environmental/Wildlife	0			
National Defense	0			
Antitrust	0			
Food & Drug	0	<del></del>	<del></del>	
Other Miscellaneous Offenses	6	60	36	154.0

Of the 66,873 cases, 352 received an upward departure from the guideline range. Of these, 343 cases had complete guideline application information. Note that the information presented in this table does not include any time of alternative confinement as described in USSG §5C1.1. Descriptions of variables used in this table are provided in Appendix A.

UPWARD DEPARTURES WITH BOOKER/18 U.S.C. § 3553: DEGREE OF INCREASE FOR OFFENDERS IN EACH PRIMARY OFFENSE CATEGORY<sup>1</sup> Fiscal Year 2017

Table 32A

PRIMARY OFFENSE	N	Median Sentence in Months	Median Increase in Months From Guideline Maximum	Median Percent Increase From Guideline Maximum
TOTAL	98	60	16	47.8
Murder	2			
Manslaughter	1			
Kidnapping/Hostage Taking	0			
Sexual Abuse	3	180	10	14.1
Assault	13	90	33	50.0
Robbery	2			
Arson	0			
Drugs - Trafficking	19	60	14	35.1
<b>Drugs - Communication Facility</b>	0			
Drugs - Simple Possession	0			
Firearms	18	86	20	27.0
Burglary/B&E	0			
Auto Theft	0			
Larceny	0			
Fraud	7	36	7	15.6
Embezzlement	0			
Forgery/Counterfeiting	1			
Bribery	0			
Tax	1			
Money Laundering	0			
Racketeering/Extortion	2			
Gambling/Lottery	0			
Civil Rights	0			
Immigration	24	30	12	73.2
Child Pornography	1			
Prison Offenses	0			
Administration of Justice Offenses	2			
Environmental/Wildlife	0			
National Defense	0			
Antitrust	0			
Food & Drug	0			
Other Miscellaneous Offenses	2			

Of the 66,873 cases, 104 received an upward departure from the guideline range with *Booker*/18 U.S.C. § 3553. Of these, 98 cases had complete guideline application information. Note that the information presented in this table does not include any time of alternative confinement as described in USSG §5C1.1. Descriptions of variables used in this table are provided in Appendix A.

ABOVE GUIDELINE RANGE WITH *BOOKER* /18 U.S.C. § 3553: DEGREE OF INCREASE FOR OFFENDERS IN EACH PRIMARY OFFENSE CATEGORY<sup>1</sup> Fiscal Year 2017

Table 32B

PRIMARY OFFENSE	N	Median Sentence in Months	Median Increase in Months From Guideline Maximum	Median Percent Increase From Guideline Maximum
TOTAL	1,240	48	13	42.9
Murder	2			
Manslaughter	15	72	26	47.1
Kidnapping/Hostage Taking	1			
Sexual Abuse	27	96	39	46.8
Assault	29	55	9	29.7
Robbery	31	125	24	30.2
Arson	4	81	27	41.9
Drugs - Trafficking	169	72	18	36.4
Drugs - Communication Facility	3	48	18	66.7
Drugs - Simple Possession	1			
Firearms	295	84	20	30.4
Burglary/B&E	1			
Auto Theft	5	70	13	29.6
Larceny	6	35	17	104.9
Fraud	92	60	15	42.0
Embezzlement	2			
Forgery/Counterfeiting	10	48	13	44.6
Bribery	0			
Tax	6	47	8	18.8
Money Laundering	3	20	4	25.0
Racketeering/Extortion	26	129	23	22.5
Gambling/Lottery	0			
Civil Rights	0			
Immigration	403	24	7	50.0
Child Pornography	37	180	33	24.4
Prison Offenses	12	36	18	70.0
<b>Administration of Justice Offenses</b>	32	48	14	48.2
Environmental/Wildlife	0			
National Defense	0			
Antitrust	0			
Food & Drug	1			
Other Miscellaneous Offenses	27	36	18	83.3

Of the 66,873 cases, 1,411 were sentenced above the guideline range with *Booker*/18 U.S.C. § 3553. Of these, 1,259 cases had complete guideline application information. Due to an inability to calculate the extent of departure for cases with a sentence of life, one additional case was also excluded from this table. Furthermore, 18 cases were excluded due to several logical criteria. Note that the information presented in this table does not include any time of alternative confinement as described in USSG §5C1.1. Descriptions of variables used in this table are provided in Appendix A.

ALL REMAINING ABOVE GUIDELINE RANGE CASES: DEGREE OF INCREASE FOR OFFENDERS IN EACH PRIMARY OFFENSE CATEGORY<sup>1</sup> Fiscal Year 2017

Table 32C

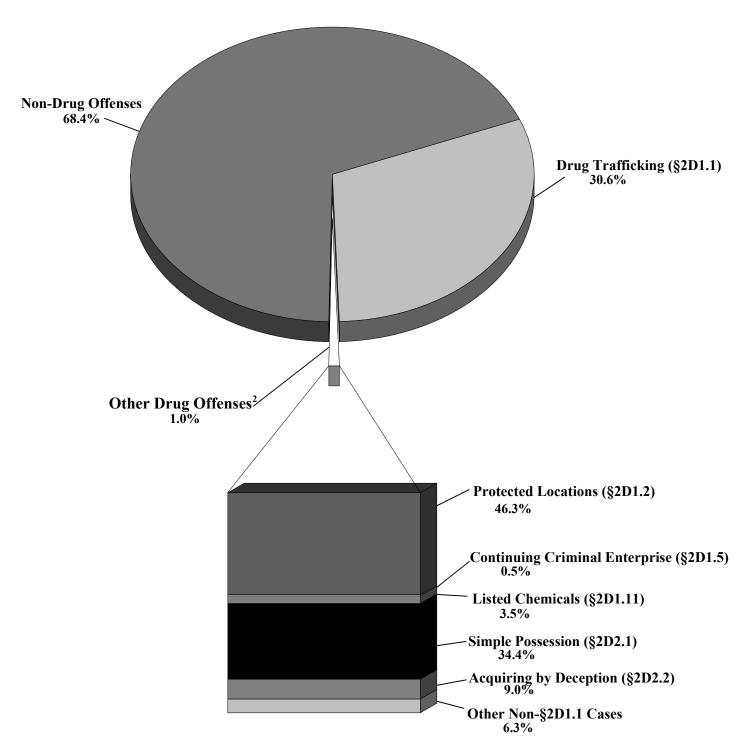
PRIMARY OFFENSE	N	Median Sentence in Months	Median Increase in Months From Guideline Maximum	Median Percent Increase From Guideline Maximum
TOTAL	50	48	9	32.9
Murder	0			
Manslaughter	0			
Kidnapping/Hostage Taking	0			
Sexual Abuse	1			
Assault	2			
Robbery	1			
Arson	0			
Drugs - Trafficking	13	60	15	32.5
<b>Drugs - Communication Facility</b>	1			
Drugs - Simple Possession	1			
Firearms	8	131	9	14.6
Burglary/B&E	0			
Auto Theft	0			
Larceny	0			
Fraud	4	42	6	31.9
Embezzlement	0			
Forgery/Counterfeiting	0			
Bribery	0			
Tax	0			
Money Laundering	0			
Racketeering/Extortion	4	140	15	21.2
Gambling/Lottery	0			
Civil Rights	0			
Immigration	14	24	4	45.5
Child Pornography	0			
Prison Offenses	0			
Administration of Justice Offenses	0			
Environmental/Wildlife	0			
National Defense	0			
Antitrust	0			
Food & Drug	1			
Other Miscellaneous Offenses	0			

Of the 66,873 cases, 83 were otherwise sentenced above the guideline range. Of these, 77 cases had complete guideline application information. Furthermore, 27 cases were excluded due to several logical criteria. Note that the information presented in this table does not include any time of alternative confinement as described in USSG §5C1.1. Descriptions of variables used in this table are provided in Appendix A.

**Drug Cases** 

Figure I

DISTRIBUTION OF GUIDELINE DRUG OFFENSES¹
Fiscal Year 2017



<sup>&</sup>lt;sup>1</sup> Of the 66,873 cases, 4,116 had missing guideline information. Of the remaining 62,757 cases, 19,843 were sentenced under USSG Chapter Two, Part D (Drugs). Descriptions of the variables used in this figure are provided in Appendix A.

<sup>&</sup>lt;sup>2</sup> Of the 19,843 cases sentenced under USSG Chapter Two, Part D (Drugs), 620 were sentenced for drug offenses other than Drug Trafficking (§2D1.1).

Table 33

PRIMARY DRUG TYPE OF OFFENDERS SENTENCED UNDER DRUG GUIDELINES<sup>1</sup> Fiscal Year 2017

		82D1 1	<del>-</del>	8211.2	_	\$2D1.5	9	82D16		\$2D1.8 Rent/Manage	8	82D2 1	
		Drug Trafficking	ing	Protected Locations	, p	Criminal Enterprise	s re	Communication Facility	ation y	Drug Establishment	ment	Simple Possession	, , q
DRUG TYPE	TOTAL	Z	%	Z	%	Z	%	Z	%	Z	%	Z	%
TOTAL	19,750	19,223	97.3	287	1.5	e	0.0	•	0.0	<b>7</b> 7	0.1	213	1.1
Powder Cocaine	3,990	3,796	95.1	178	4.5	2	0.1	0	0.0	7	0.1	12	0.3
Crack Cocaine	1,613	1,543	95.7	51	3.2	0	0.0	0	0.0	7	0.4	12	0.7
Heroin	2,709	2,661	98.2	26	1.0	0	0.0	0	0.0	9	0.2	16	9.0
Marijuana	2,834	2,730	96.3	10	0.4	-	0.0	0	0.0	П	0.0	92	3.2
Methamphetamine	7,256	7,198	99.2	10	0.1	0	0.0	0	0.0	9	0.1	42	9.0
Other	1,348	1,295	96.1	12	6.0	0	0.0	0	0.0	2	0.1	39	2.9

Of the 66,873 cases, 19,843 were sentenced under USSG Chapter Two, Part D (Drugs). Of these, 19,750 cases were sentenced under §\$2D1.1 (Drug Trafficking), 2D1.2 (Protected Locations), 2D1.5 (Continuing Criminal Enterprise), 2D1.6 (Use of a Communication Facility), 2D1.8 (Rent/Manage Drug Establishment), or 2D2.1 (Simple Possession). Descriptions of variables used in this table are provided in Appendix A.

SOURCE: U.S. Sentencing Commission, 2017 Datafile, USSCFY17.

Table 34

RACE OF DRUG OFFENDERS IN EACH DRUG TYPE<sup>1</sup> Fiscal Year 2017

		WHITE		BLACK		HISPANIC	7)	OTHER	
DRUG TYPE	TOTAL	Z	%	Z	%	Z	%	Z	%
TOTAL	19,712	4,419	22.4	4,858	24.6	608'6	49.8	626	3.2
Powder Cocaine	3,985	249	6.2	1,117	28.0	2,591 65.0	65.0	28	0.7
Crack Cocaine	1,610	78	4.8	1,283	7.67	238 14.8	14.8	11	0.7
Heroin	2,708	425	15.7	1,154	42.6	1,088	40.2	41	1.5
Marijuana	2,819	309	11.0	295	10.5	2,096	74.4	119	4.2
Methamphetamine	7,247	2,705	37.3	583	8.0	3,621	50.0	338	4.7
Other	1,343	653	48.6	426	31.7	175	13.0	68	9.9

1 Of the 66,873 cases, 19,843 were sentenced under USSG Chapter Two, Part D (Drugs). Of these, 19,750 cases were sentenced under §\$2D1.1 (Drug Trafficking), 2D1.2 (Protected Locations), 2D1.5 (Continuing Criminal Enterprise), 2D1.6 (Use of a Communication Facility), 2D1.8 (Rent/Manage Drug Establishment), or 2D2.1 (Simple Possession). Of these 19,750 cases, 38 were excluded due to missing information on offender's race. Descriptions of variables used in this table are provided in Appendix A.

SOURCE: U.S. Sentencing Commission, 2017 Datafile, USSCFY17.

Table 35

GENDER OF DRUG OFFENDERS IN EACH DRUG TYPE<sup>1</sup> Fiscal Year 2017

		MALE		FEMALE	
DRUG TYPE	TOTAL	N	%	N	%
TOTAL	19,749	16,540	83.8	3,209	16.2
Powder Cocaine	3,989	3,589	0.06	400	10.0
Crack Cocaine	1,613	1,466	6.09	147	9.1
Heroin	2,709	2,321	85.7	388	14.3
Marijuana	2,834	2,416	85.3	418	14.7
Methamphetamine	7,256	5,680	78.3	1,576	21.7
Other	1,348	1,068	79.2	280	20.8

1 Of the 66,873 cases, 19,843 were sentenced under USSG Chapter Two, Part D (Drugs). Of these, 19,750 cases were sentenced under §\$2D1.1 (Drug Trafficking), 2D1.2 (Protected Locations), 2D1.5 (Continuing Criminal Enterprise), 2D1.6 (Use of a Communication Facility), 2D1.8 (Rent/Manage Drug Establishment), or 2D2.1 (Simple Possession). Of these 19,750 cases, one was excluded due to missing information on offender's gender. Descriptions of variables used in this table are provided in Appendix A.

SOURCE: U.S. Sentencing Commission, 2017 Datafile, USSCFY17.

Table 36

CITIZENSHIP OF DRUG OFFENDERS IN EACH DRUG TYPE<sup>1</sup> Fiscal Year 2017

		U.S. CITIZEN		NON-U.S. CITIZEN	ZEN
DRUG TYPE	TOTAL	N	%	N	%
TOTAL	19,696	14,597	74.1	5,099	25.9
Powder Cocaine	3,970	2,431	61.2	1,539	38.8
Crack Cocaine	1,613	1,578	8.76	35	2.2
Heroin	2,706	2,239	82.7	467	17.3
Marijuana	2,823	1,449	51.3	1,374	48.7
Methamphetamine	7,241	5,651	78.0	1,590	22.0
Other	1,343	1,249	93.0	94	7.0

SOURCE: U.S. Sentencing Commission, 2017 Datafile, USSCFY17.

<sup>1</sup> Of the 66,873 cases, 19,843 were sentenced under USSG Chapter Two, Part D (Drugs). Of these, 19,750 cases were sentenced under §\$2D1.1 (Drug Trafficking), 2D1.2 (Protected Locations), 2D1.5 (Continuing Criminal Enterprise), 2D1.6 (Use of a Communication Facility), 2D1.8 (Rent/Manage Drug Establishment), or 2D2.1 (Simple Possession). Of these 19,750 cases, 54 were excluded due to missing information on offender's citizenship status. Descriptions of variables used in this table are provided in Appendix A.

Table 37

## CRIMINAL HISTORY CATEGORY OF DRUG OFFENDERS IN EACH DRUG TYPE<sup>1</sup> Fiscal Year 2017

CRIMINAL HISTORY CATEGORY

		Ι		Π		Ш		N		>		VI	
DRUG TYPE	TOTAL	Z	%	Z	%	Z	%	Z	%	Z	%	Z	%
TOTAL	19,423	9,336	48.1	2,311	11.9	2,855	14.7	2,311 11.9 2,855 14.7 1,581 8.1 919 4.7 2,421 12.5	8.1	919	4.7	2,421	12.5
Powder Cocaine	3,919	2,502	63.8	407	10.4	478	12.2	187	4.8	86	2.5	247	6.3
Crack Cocaine	1,591	282	17.7	181	11.4	312	19.6	236	14.8	145	9.1	435	27.3
Heroin	2,673	1,049	39.2	318	11.9	467	17.5	238	8.9	141	5.3	460	17.2
Marijuana	2,782	1,760	63.3	389	14.0	335	12.0	127	4.6	89	2.4	103	3.7
Methamphetamine	7,134	3,038	42.6	861	12.1	1,082 15.2	15.2	9.6 989	9.6	424	424 5.9	1,043	14.6
Other	1,324	705	53.2	155	11.7	181	13.7	107	8.1	43	3.2	133	

SOURCE: U.S. Sentencing Commission, 2017 Datafile, USSCFY17.

Of the 66,873 cases, 19,843 were sentenced under USSG Chapter Two, Part D (Drugs). Of these, 19,750 cases were sentenced under §\$2D1.1 (Drug Trafficking), 2D1.2 (Protected Locations), 2D1.5 (Continuing Criminal Enterprise), 2D1.6 (Use of a Communication Facility), 2D1.8 (Rent/Manage Drug Establishment), or 2D2.1 (Simple Possession). Of these, 19,423 contained complete guideline application information. Descriptions of variables used in this table are provided in Appendix A.

Table 38

PLEA AND TRIAL RATES OF DRUG OFFENDERS IN EACH DRUG TYPE<sup>1</sup> Fiscal Year 2017

		PLEA		TRIAL	
DRUG TYPE	TOTAL	Z	%	Z	%
TOTAL	19,750	19,257	97.5	493	2.5
Powder Cocaine	3,990	3,865	6:96	125	3.1
Crack Cocaine	1,613	1,554	96.3	59	3.7
Heroin	2,709	2,649	97.8	09	2.2
Marijuana	2,834	2,789	98.4	45	1.6
Methamphetamine	7,256	7,100	97.9	156	2.1
Other	1,348	1,300	96.4	48	3.6

SOURCE: U.S. Sentencing Commission, 2017 Datafile, USSCFY17.

Locations), 2D1.5 (Continuing Criminal Enterprise), 2D1.6 (Use of a Communication Facility), 2D1.8 (Rent/Manage Drug Establishment), or 2D2.1 (Simple Possession). Descriptions 1 Of the 66,873 cases, 19,843 were sentenced under USSG Chapter Two, Part D (Drugs). Of these, 19,750 cases were sentenced under §\$2D1.1 (Drug Trafficking), 2D1.2 (Protected of variables used in this table are provided in Appendix A.

Table 39

WEAPON INVOLVEMENT OF DRUG OFFENDERS IN EACH DRUG TYPE<sup>1</sup> Fiscal Year 2017

		NO WEAPON INVOLVED	Z o	WEAPON INVOLVED	
DRUG TYPE	TOTAL	Z	%	Z	%
TOTAL	19,423	15,648	80.6	3,775	19.4
Powder Cocaine	3,919	3,333	85.0	586	15.0
Crack Cocaine	1,591	1,050	0.99	541	34.0
Heroin	2,673	2,114	79.1	559	20.9
Marijuana	2,782	2,527	8.06	255	9.2
Methamphetamine	7,134	5,491	77.0	1,643	23.0
Other	1,324	1,133	85.6	191	14.4

1 Of the 66,873 cases, 19,843 were sentenced under USSG Chapter Two, Part D (Drugs). Of these, 19,750 cases were sentenced under §\$2D1.1 (Drug Trafficking), 2D1.2 (Protected Locations), 2D1.5 (Continuing Criminal Enterprise), 2D1.6 (Use of a Communication Facility), 2D1.8 (Rent/Manage Drug Establishment), or 2D2.1 (Simple Possession). Of these, 19,423 cases contained complete guideline application information. Descriptions of variables used in this table are provided in Appendix A.

SOURCE: U.S. Sentencing Commission, 2017 Datafile, USSCFY17.

Table 40

ROLE ADJUSTMENT OF DRUG OFFENDERS IN EACH DRUG TYPE<sup>1</sup> Fiscal Year 2017

		No Role		Mitigating Role		Aggravating Role	e
		Adjustment		Adjustment		Adjustment	
DRUG TYPE	TOTAL	Z	%	Z	%	N	%
TOTAL	19,423	13,955	71.8	4,070	21.0	1,398	7.2
Powder Cocaine	3,919	2,833	72.3	742	18.9	344	8.8
Crack Cocaine	1,591	1,409	88.6	72	4.5	110	6.9
Heroin	2,673	2,034	76.1	392	14.7	247	9.2
Marijuana	2,782	1,544	55.5	1,111	39.9	127	4.6
Methamphetamine	7,134	5,096	71.4	1,623	22.8	415	5.8
Other	1,324	1,039	78.5	130	8.6	155	11.7

1 Of the 66,873 cases, 19,843 were sentenced under USSG Chapter Two, Part D (Drugs). Of these, 19,750 cases were sentenced under §§2D1.1 (Drug Trafficking), 2D1.2 (Protected Locations), 2D1.5 (Continuing Criminal Enterprise), 2D1.6 (Use of a Communication Facility), 2D1.8 (Rent/Manage Drug Establishment), or 2D2.1 (Simple Possession). Of these, 19,423 contained complete guideline application information. Descriptions of variables used in this table are provided in Appendix A.

SOURCE: U.S. Sentencing Commission, 2017 Datafile, USSCFY17.

Table 41

ACCEPTANCE OF RESPONSIBILITY OF DRUG OFFENDERS IN EACH DRUG TYPE<sup>1</sup> Fiscal Year 2017

						No Acceptance	ıce
		3-Level Adjustment	ment	2-Level Adjustment	hment	Adjustment	t
DRUG TYPE T	TOTAL	Z	%	Z	%	N	%
TOTAL	19,423	16,781	86.4	1,883	7.6	759	3.9
Powder Cocaine	3,919	3,501	89.3	242	6.2	176	4.5
Crack Cocaine	1,591	1,366	85.9	147	9.2	78	4.9
Heroin	2,673	2,286	85.5	282	10.5	105	3.9
Marijuana	2,782	1,898	68.2	800	28.8	84	3.0
Methamphetamine	7,134	969'9	93.9	188	2.6	250	3.5
Other	1,324	1,034	78.1	224	16.9	99	5.0

1 Of the 66,873 cases, 19,843 were sentenced under USSG Chapter Two, Part D (Drugs). Of these, 19,750 cases were sentenced under §§2D1.1 (Drug Trafficking), 2D1.2 (Protected Locations), 2D1.5 (Continuing Criminal Enterprise), 2D1.6 (Use of a Communication Facility), 2D1.8 (Rent/Manage Drug Establishment), or 2D2.1 (Simple Possession). Of these, 19,423 contained complete guideline application information. Descriptions of variables used in this table are provided in Appendix A.

SOURCE: U.S. Sentencing Commission, 2017 Datafile, USSCFY17.

Table 42A

# BASE OFFENSE LEVELS FOR DRUG TRAFFICKING OFFENDERS IN EACH DRUG TYPE<sup>1</sup> Fiscal Year 2017

	!								BA	SE O	FEENS	BASE OFFENSE LEVELS $^{2,3}$	$^{\prime}$ ELS <sup>2</sup> ,								
DRUG TYPE TOTAL 6 8	TOTAL	9	8	10	12	14	16	18	20	22	24	26	28	30	31	32	33	34	36	38	43
TOTAL	18,935 115	115	27	57	57 550 401	401	945	601	574	525	525 3,233 1,255		945 3,287	1,287	307 1	1,979	289 1,790	,790	813 1	1,223	19
Powder Cocaine	3,736	$\omega$	$\vdash$	$\omega$	120	09	101	87	89	80	587	265	224	846	26	368	17	270	143	467	0
Crack Cocaine	1,526	0	4	S	82	55	78	47	58	63	501	142	9/	249	0	83	4	43	21	15	0
Heroin	2,626	0	$\vdash$	-	201	84	122	96	98	06	549	247	152	572	29	223	4	96	17	43	13
Marijuana	2,696	74	14		26 45 129	129	531	275	239	200	805	109	28	105	$\kappa$	44	0	26	6	4	0
Methamphetamine 7,077	e 7,077	0	0	0	42	41	48	53	58	54	570	361	340 1	1,324	243 1,141	,141	256 1,304	,304	009	642	0
Other	1,274	38	7	22	09	32	65	43	65	38	221	131	95	191	9	120	∞	51	23	52	9

Of the 66,873 cases, 19,223 were sentenced under §2D1.1 (Drug Trafficking). Of these, 18,935 cases had complete guideline application information. Descriptions of variables used in this table are provided in Appendix A.

<sup>&</sup>lt;sup>2</sup> Base Offense Level is that applied at time of sentencing and reflects application of the mitigating role cap on Base Offense Level as described in §2D1.1(a)(5).

<sup>&</sup>lt;sup>3</sup> The quantity of drugs determining the Base Offense Level applied is described in the Drug Quantity Table at §2D1.1(c) and varies by drug type and the year of the Guidelines Manual applied at the time of sentencing.

Table 43

DRUG OFFENDERS RECEIVING MANDATORY MINIMUMS IN EACH DRUG TYPE<sup>1</sup> Fiscal Year 2017

		No Drug		Five-Year Drug	rug	Ten-Year Drug	rug
		Mandatory Minimum <sup>2</sup>	imum <sup>2</sup>	Mandatory Minimum	nimum	Mandatory Minimum <sup>3</sup>	imum <sup>3</sup>
DRUG TYPE T	TOTAL	N	%	N	%	Z	%
TOTAL	19,745	11,010	55.8	3,881	19.7	4,854	24.6
Powder Cocaine	3,990	1,679	42.1	832	20.9	1,479	37.1
Crack Cocaine	1,613	910	56.4	448	27.8	255	15.8
Heroin	2,709	1,554	57.4	612	22.6	543	20.0
Marijuana	2,834	2,134	75.3	559	19.7	141	5.0
Methamphetamine	7,251	3,487	48.1	1,385	19.1	2,379	32.8
Other	1,348	1,246	92.4	45	3.3	57	4.2

2D1.5 (Continuing Criminal Enterprise), 2D1.6 (Use of a Communication Facility), 2D1.8 (Rent/Manage Drug Establishment), or 2D2.1 (Simple Possession). Of the remaining, five were excluded 1 Of the 66,873 cases, 19,843 were sentenced under USSG Chapter Two, Part D (Drugs). Of these, 19,750 cases were sentenced under §§2D1.1 (Drug Trafficking), 2D1.2 (Protected Locations), because the cases involved a mandatory minimum from one of the following statutes: 21 U.S.C. § 860(a) or 21 U.S.C. § 865. Descriptions of variables used in this table are provided in Appendix A.

SOURCE: U.S. Sentencing Commission, 2017 Datafile, USSCFY17.

<sup>&</sup>lt;sup>2</sup> Includes 119 cases that had a drug mandatory minimum of 12 months or less.

<sup>&</sup>lt;sup>3</sup> Includes 296 cases that had a drug mandatory minimum greater than ten years.

Table 44

DRUG OFFENDERS RECEIVING SAFETY VALVE AND MANDATORY MINIMUMS IN EACH DRUG TYPE<sup>1,4</sup> Fiscal Year 2017

		No Drug Mandatory Minimum/No Safety Valve	latory No ve	No Drug Mandatory Minimum/Received Safety Valve <sup>2</sup>	datory ceived ve²	Drug Mandatory Minimum/No Safety Valve	atory No Ive	Drug Mandatory Minimum/Received Safety Valve <sup>3</sup>	atory ceived ve³
DRUG TYPE	TOTAL	N	%	Z	%	Z	%	Z	%
TOTAL	19,233	6,917	36.0	3,704	19.3	6,118	31.8	2,494	13.0
Powder Cocaine	3,910	1,028	26.3	613	15.7	1,210	30.9	1,059	27.1
Crack Cocaine	1,580	828	52.4	62	3.9	652	41.3	38	2.4
Heroin	2,658	1,149	43.2	366	13.8	877	33.0	266	10.0
Marijuana	2,704	1,011	37.4	1,004	37.1	324	12.0	365	13.5
Methamphetamine	7,093	2,069	29.2	1,303	18.4	2,969	41.9	752	10.6
Other	1,288	832	64.6	356	27.6	98	6.7	14	1.1

Of the 66,873 cases, 19,843 were sentenced under USSG Chapter Two, Part D (Drugs), regardless of eligibility for the Safety Valve (\$5C1.2). Of these, 19,750 cases were sentenced under USSG Chapter Two, Part D (Drugs), regardless of eligibility for the Safety Valve (\$5C1.2). Of these, 19,750 cases were sentenced under \$\$2D1.1 (Drugs) Trafficking), 2D1.2 (Protected Locations), 2D1.5 (Continuing Criminal Enterprise), 2D1.6 (Use of a Communication Facility), 2D1.8 (Rent/Manage Drug Establishment), or 2D2.1 (Simple Possession). Of these, 19,423 cases contained complete guideline application information. Of these 19,423 cases, 190 were excluded due to missing safety valve or mandatory minimum information. Descriptions of variables used in this table are provided in Appendix A.

<sup>&</sup>lt;sup>2</sup> For cases where no mandatory minimum applied, use of the term "safety valve" on this table means that the court indicated that the provisions of \$5C1.2 applied.

<sup>3</sup> For cases where a mandatory minimum penalty applied, use of the term "safety valve" on this table means that the court sentenced the offender without regard to any applicable mandatory minimum penalty (in accordance with the "safety valve" provision of 18 U.S.C. § 3553(f), incorporated into the guidelines at §5C1.2).

<sup>&</sup>lt;sup>4</sup> Effective November 1, 2012, the safety valve reduction was added to \$2D1.11 (Unlawfully Distributing a Listed Chemical). There were 22 cases sentenced under \$2D1.11 as the primary sentencing guideline in which the 2012 or later Guidelines Manual was applied with complete guideline application information. Of these cases, the new safety valve reduction was applied in four cases.

Table 45

SENTENCES RELATIVE TO THE GUIDELINE RANGE FOR DRUG OFFENDERS IN EACH DRUG TYPE<sup>1</sup> Fiscal Year 2017

		WITHI	Z			UPWARD	3D				
		GUIDELINE RANGE	INE E	UPWARD DEPARTURE <sup>2</sup>	UD JRE <sup>2</sup>	DEPARTURE W/ BOOKER <sup>2</sup>	URE ER <sup>2</sup>	ABOVE RANGE W/ BOOKER <sup>2</sup>	ANGE ZER <sup>2</sup>	REMAINING ABOVE RANGE	NG NGE
DRUG TYPE	TOTAL	Z	%	Z	%	Z	%	Z	%	Z	%
TOTAL	19,743	7,095	35.9	70	6.4	20	0.1	203	1.0	25	0.1
Powder Cocaine	3,988	1,625	40.7	9	0.2	1	0.0	45	1.1	3	0.1
Crack Cocaine	1,613	999	41.2	10	9.0	0	0.0	33	2.0	4	0.2
Heroin	2,707	929	34.3	17	9.0	13	0.5	50	1.8	7	0.3
Marijuana	2,833	1,333	47.1	16	9.0	2	0.1	29	1.0	7	0.2
Methamphetamine	7,255	2,199	30.3	13	0.2	0	0.0	27	0.4	3	0.0
Other	1,347	344	25.5	∞	9.0	4	0.3	19	1.4		0.1

Table 45 (cont.)

	\$5K1.1 SUBSTANTIAL ASSISTANCE	.1 VTIAL INCE	\$5K3.1 EARLY DISPOSITIO	I Y TION	OTHER GOV'T SPONSORED	JR T RED	DOWNWARD DEPARTURE <sup>3</sup>	ARD JRE <sup>3</sup>	DOWNWARD DEPARTURE W/BOOKER <sup>3</sup>	WARD RTURE OKER <sup>3</sup>	BELOW RANGE W/ BOOKER <sup>3</sup>	W E ŒR <sup>3</sup>	REMAINING BELOW RANGE	NG V E
DRUG TYPE	Z	%	Z	%	Z	%	Z	%	Z	%	Z	%	Z	%
TOTAL	4,253	21.5	1,359	6.9	2,102	10.6	309	1.6	158	8.0	4,076	20.6	73	0.4
Powder Cocaine	698	21.8	169	4.2	298	7.5	89	1.7	35	6.0	852	21.4	17	0.4
Crack Cocaine	272	16.9	0	0.0	180	11.2	32	2.0	21	1.3	389	24.1	7	0.4
Heroin	535	19.8	83	3.1	358	13.2	34	1.3	26	1.0	920	24.0	v	0.2
Marijuana	313	11.0	398	14.0	258	9.1	57	2.0	6	0.3	392	13.8	19	0.7
Methamphetamine	1,830	25.2	669	9.6	849	11.7	86	1.4	28	0.8	1,458	20.1	21	0.3
Other	434	32.2	10	0.7	159	11.8	20	1.5	6	0.7	335	24.9	4	0.3

(Continuing Criminal Enterprise), 2D1.6 (Use of a Communication Facility), 2D1.8 (Rent/Manage Drug Establishment), or 2D2.1 (Simple Possession). Of these 19,750 cases, seven were excluded due to Of the 66,873 cases, 19,843 were sentenced under USSG Chapter Two, Part D (Drugs). Of these, 19,750 cases were sentenced under §§2D1.1 (Drug Trafficking), 2D1.2 (Protected Locations), 2D1.5 missing information from the submitted documents that prevented the comparison of the sentence and the guideline range. Descriptions of variables used in this table are provided in Appendix A.

SOURCE: U.S. Sentencing Commission, 2017 Datafile, USSCFY17.

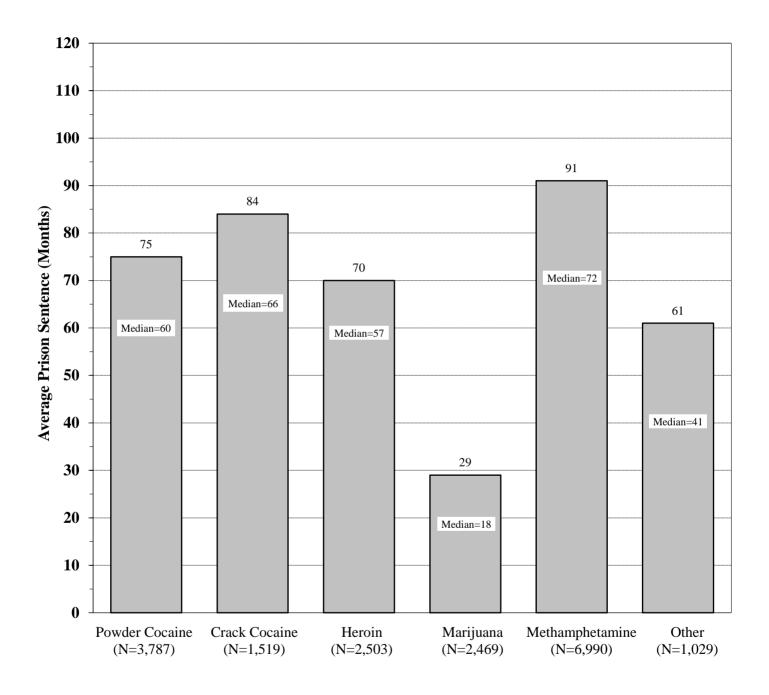
 $<sup>^{2}\,</sup>$  See Tables 24-24B for a list of departure reasons comprising these categories.

 $<sup>^{\</sup>rm 3}$  See Tables 25-25B for a list of departure reasons comprising these categories.

Figure J

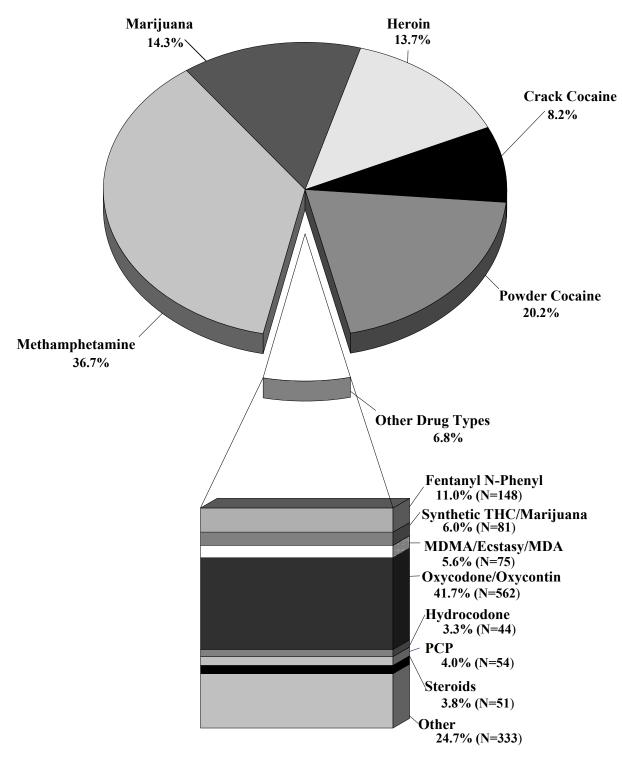
LENGTH OF IMPRISONMENT IN EACH DRUG TYPE<sup>1</sup>

Fiscal Year 2017



<sup>&</sup>lt;sup>1</sup> Of the 66,873 cases, 4,116 had missing guideline application information. Of the remaining 62,757 cases, 19,843 were sentenced under USSG Chapter Two, Part D (Drugs). Of these, 19,750 were sentenced under §§2D1.1, 2D1.2, 2D1.5, 2D1.6, 2D1.8, or 2D2.1. Additionally, 1,450 with zero months prison ordered were excluded. Of the remaining 18,300 cases, three were excluded due to missing sentence information.

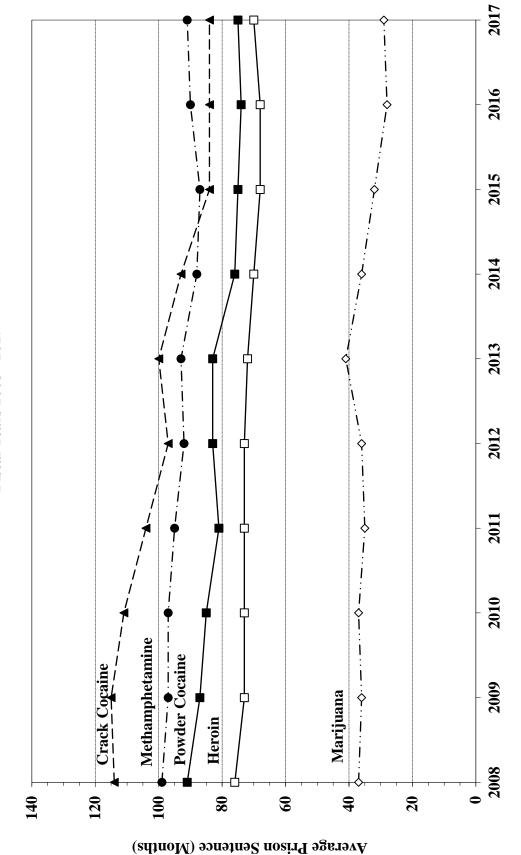
Figure K
DISTRIBUTION OF DRUG TYPE<sup>1</sup>
Fiscal Year 2017



Of the 66,873 cases, 19,843 were sentenced under USSG Chapter Two, Part D (Drugs). Of these, 19,750 cases were sentenced under §\$2D1.1 (Drug Trafficking), 2D1.2 (Protected Locations), 2D1.5 (Continuing Criminal Enterprise), 2D1.6 (Use of a Communication Facility), 2D1.8 (Rent/Manage Drug Establishment), or 2D2.1 (Simple Possession). Descriptions of variables used in this figure are provided in Appendix A.

LENGTH OF IMPRISONMENT IN EACH DRUG TYPE<sup>1</sup> Fiscal Years 2008 - 2017

Figure L



(Rent/Manage Drug Establishment), or 2D2.1 (Simple Possession) are depicted in this figure. Cases with zero months prison were excluded. Cases missing drug type or sentencing information were also excluded. Data in this figure represent information from the Commission's ongoing data files; therefore, data points may vary from prior Sourcebooks. Descriptions of variables used in this 1 Only cases sentenced under USSG §§2D1.1 (Drug Trafficking), 2D1.2 (Protected Locations), 2D1.5 (Continuing Criminal Enterprise), 2D1.6 (Use of a Communication Facility), 2D1.8 figure are provided in Appendix A.

SOURCE: U.S. Sentencing Commission, 2008 - 2017 Datafiles, USSCFY08 - USSCFY17.

Imm	iora	ation	Cases
TTTTT			Cascs

Table 46

DEMOGRAPHIC AND OFFENSE INFORMATION FOR IMMIGRATION OFFENSES<sup>1</sup>
Fiscal Year 2017

	TOTA	L	Immigra Guideli		Non-Immig Guideli	
	N	%	N	%	N	%
TOTAL (primary guideline specified)	62,757	100.0	19,504	31.1	43,253	68.9
GENDER						
Male	54,468	86.8	18,182	93.3	36,286	83.9
Female	8,266	13.2	1,313	6.7	6,953	16.1
Missing	23	_	_	_	_	
RACE						
White	13,558	21.7	346	1.8	13,212	30.7
Black	13,296	21.3	285	1.5	13,011	30.2
Hispanic	33,014	52.8	18,592	96.0	14,422	33.5
Other	2,607	4.2	150	0.8	2,457	5.7
Missing	282			_		
EDUCATION						
Less than High School	28,126	46.3	14,130	79.7	13,996	32.5
High School	18,589	30.6	2,535	14.3	16,054	37.3
Some College	10,308	17.0	827	4.7	9,481	22.0
College Graduate	3,727	6.1	226	1.3	3,501	8.1
Missing	2,007	_	_	_	_	_
MODE OF CONVICTION						
Plea	60,882	97.0	19,396	99.4	41,486	95.9
Trial	1,875	3.0	108	0.6	1,767	4.1
Missing	0	_			_	

<sup>&</sup>lt;sup>1</sup> Of the 66,873 cases, 4,116 were excluded due to missing guideline applied. Immigration guideline cases included in this table are all cases sentenced under the Immigration/Naturalization guidelines found in USSG Chapter Two, Part L. Descriptions of variables used in this table are provided in Appendix A.

Table 47

AGE OF OFFENDERS SENTENCED UNDER IMMIGRATION GUIDELINES<sup>1</sup> Fiscal Year 2017

					SEN	SENTENCING GUIDELINE	UIDELINE			
•	$TOTAL^2$	$\mathbb{L}^2$	§2L1.1	1	\$2L1.2	2	\$2L2.1	1	\$2L2.2	3
AGE	Z	%	Z	%	N	%	N	%	N	%
TOTAL	982,999	100.0	2,765	100.0	15,895 100.0	100.0	153	100.0	691	100.0
Less Than 21 Years	2,078	3.1	268	7.6	296 1.9	1.9	0	0.0	21	3.0
21 - 25	8,923	13.4	614	22.2	1,601	10.1	7	4.6	101	14.6
26 - 30	11,915	17.8	542	19.6	2,713	17.1	23	15.0	103	14.9
31 - 35	12,047	18.0	401	14.5	3,426	21.6	33	21.6	100	14.5
36 - 40	10,621	15.9	326	11.8	3,059	19.2	23	15.0	110	15.9
41 - 50	13,120	19.6	398	14.4	3,578	22.5	44	28.8	160	23.2
Greater Than 50 Years	8,084	12.1	216	7.8	1,222	7.7	23	15.0	96	13.9

2L2.1 (Trafficking in Immigration Documents, or Making False or Fraudulent Immigration Statements), or 2L2.2 (Acquiring Fraudulent Immigration Documents). Descriptions of variables used in this table are 1 This table only includes USSG Chapter Two, Part L (Immigration) cases sentenced under the following guidelines: §§2L1.1 (Alien Smuggling), 2L1.2 (Unlawful Entering or Remaining in the United States), provided in Appendix A.

SOURCE: U.S. Sentencing Commission, 2017 Datafile, USSCFY17.

 $<sup>^2\,</sup>$  Of the 66,873 cases, 85 were excluded due to missing information on offender's age.

Table 48

# CITIZENSHIP OF OFFENDERS SENTENCED UNDER IMMIGRATION GUIDELINES<sup>1</sup> Fiscal Year 2017

			C	CITIZENSHIP STATUS	TUS	
	TOTAL		U.S. Citizen		Non-U.S. Citizen	ı
GUIDELINE	Z	%	N	%	N	%
$TOTAL^2$	96,365	100.0	39,376	59.3	26,989	40.7
TOTAL (IMMIGRATION CASES)	19,503	100.0	1,872	9.6	17,631	90.4
§2L1.1	2,764	100.0	1,751	63.4	1,013	36.6
§2L1.2	15,895	100.0	0	0.0	15,895	100.0
§2L2.1	153	100.0	57	37.3	96	62.7
§2L2.2	691	100.0	64	9.3	627	200.7

SOURCE: U.S. Sentencing Commission, 2017 Datafile, USSCFY17.

<sup>1</sup> This table only includes USSG Chapter Two, Part L (Immigration) cases sentenced under the following guidelines: \$\$2L1.1 (Alien Smuggling), 2L1.2 (Unlawful Entering or Remaining in the United States), 2L2.1 (Trafficking in Immigration Documents, or Making False or Fraudulent Immigration Statements), or 2L2.2 (Acquiring Fraudulent Immigration Documents). Descriptions of variables used in this table are provided in Appendix A.

<sup>&</sup>lt;sup>2</sup> Of the 66,873 cases, 508 were excluded due to missing information on the offender's citizenship status. Of these 508 cases, one was sentenced under one of the four immigration guidelines listed in this table.

CRIMINAL HISTORY CATEGORY AND CITIZENSHIP OF OFFENDERS SENTENCED UNDER IMMIGRATION GUIDELINES<sup>1</sup>
Fiscal Year 2017

Table 49

	(ALL C	ASES) <sup>2</sup>	(§2L C	ASES)	§2L	1.1	<b>§2</b> L:	1.2	§2L	2.1	§2L	2.2
	N	%	N	%	N	%	N	%	N	%	N	%
TOTAL	65,759	100.0	19,503	100.0	2,764	14.2	15,895	81.5	153	0.8	691	3.5
U.S. CITIZEN Criminal History	Category											
Total	38,960	100.0	1,872	100.0	1,751	100.0	0		57	100.0	64	100.0
Category I	16,818	43.2	939	50.2	855	48.8	0		40	70.2	44	68.8
Category II	4,333	11.1	270	14.4	254	14.5	0		6	10.5	10	15.6
Category III	6,059	15.6	333	17.8	321	18.3	0		8	14.0	4	6.3
Category IV	4,000	10.3	157	8.4	155	8.9	0		1	1.8	1	1.6
Category V	2,603	6.7	99	5.3	94	5.4	0		1	1.8	4	6.3
Category VI	5,147	13.2	74	4.0	72	4.1	0		1	1.8	1	1.6

NON-U.S. CITIZEN Criminal History Category

Total	26,799	100.0	17,631	100.0	1,013	100.0	15,895	100.0	96	100.0	627	100.0
Category I	12,520	46.7	5,399	30.6	760	75.0	4,079	25.7	80	83.3	480	76.6
Category II	4,873	18.2	3,984	22.6	125	12.3	3,785	23.8	9	9.4	65	10.4
Category III	5,031	18.8	4,338	24.6	77	7.6	4,206	26.5	6	6.3	49	7.8
Category IV	2,471	9.2	2,235	12.7	30	3.0	2,189	13.8	1	1.0	15	2.4
Category V	1,147	4.3	1,042	5.9	15	1.5	1,019	6.4	0	0.0	8	1.3
Category VI	757	2.8	633	3.6	6	0.6	617	3.9	0	0.0	10	1.6

<sup>&</sup>lt;sup>1</sup> This table only includes USSG Chapter Two, Part L (Immigration) cases sentenced under the following guidelines: §§2L1.1 (Alien Smuggling), 2L1.2 (Unlawful Entering or Remaining in the United States), 2L2.1 (Trafficking in Immigration Documents, or Making False or Fraudulent Immigration Statements), or 2L2.2 (Acquiring Fraudulent Immigration Documents). Descriptions of variables used in this table are provided in Appendix A.

SOURCE: U.S. Sentencing Commission, 2017 Datafile, USSCFY17.

TOTAL

TOTAL

<sup>&</sup>lt;sup>2</sup> Of the 66,873 cases, 1,114 were excluded due to one or both of the following reasons: missing information on the offender's citizenship status (508) or missing criminal history category (742). Of these 1,114 cases, one was sentenced under one of the four immigration guidelines listed in this table.

Table 50

SENTENCE LENGTH OF OFFENDERS SENTENCED UNDER IMMIGRATION GUIDELINES BY SENTENCE RELATIVE TO THE GUIDELINE RANGE<sup>1</sup> Fiscal Year 2017

DEMAINING	W	dian N Mean Median	48 83 69 34		24 21 24 21	40 10 26 23	21 10 22 21		0
A BOVE DANCE	W/ BOOKER <sup>2</sup>	N Mean Median	71		25	41	24	ŀ	17
VEAV	W/B	N	1,411		417	29	373	7	7
<u>[-</u>	3 6	edian	09		30	91	28	1	7.7
UPWARD	W/ BOOKER <sup>2</sup>	N Mean Median	92		54	126	30	1	00
UP	W/B	Z	104		<b>7</b> 7	4	17	0	'n
	£2	edian	48		21	36	21	ŀ	
TDWADD	DEPARTURE <sup>2</sup>	N Mean Median	72		23	40	23	l	
1	DEP/	N	352		119	7	110	0	C
r <del>-</del>	· ·	ledian	18		<b>∞</b>	15	∞	12	"
WITHIN	RANGE	N Mean Median	4		12	18	11	16	V
M	R	Z	21 32,215		12,151	1,226	10,335	77	513
		<b>1</b> edian	21		6	12	œ	9	_
	TOTAL	N Mean Median	45		12	15	12	11	9
	T	Z	65,917 45		19,498	2,761	15,894	153	009
	SENTENCING	GUIDELINE	$\mathbf{TOTAL}^4$	TOTAL	IMMIGRATION 19,498	\$2L1.1	\$2L1.2	\$2L2.1	60103

Table 50 (cont.)

SENTENCING GUIDELINE TOTAL <sup>4</sup>	\$5 SUBST ASSIS N M 7,126	\$5K1.1 SUBSTANTIAL ASSISTANCE  N Mean Median 7,126 52 36	AL CE 1edian 36	\$5K3.]  EARLY  DISPOSIT  Itian N Mean  36 5,826 15	\$5K3.1 EARLY DISPOSITION N Mean Median S,826 15 10	$\frac{N}{\text{edian}} = \frac{S}{10 - 5.4}$	OT GC SPON N M 5,457	OTHER GOV'T SPONSORED  N Mean Median 457 56 33	lian 33	DOW!  DEPA  N M  1,142	DOWNWARD DEPARTURE <sup>3</sup> N Mean Median ,142 35 18	$\begin{array}{c} \mathbf{D} \\ \mathbf{E}^3 \\ \text{edian} \\ 18 \end{array}$	DOWN DEPA W/ BO N M	DOWNWARD DEPARTURE W/BOOKER³  N Mean Median 421 49 27	E K K K K K K K K K K K K K K K K K K K	BE RA W/BC N M M M M M M M M M M M M M M M M M M	BELOW RANGE W/BOOKER³  N Mean Median 453 50 24	3	REML BE RA N M	REMAINING BELOW RANGE N Mean Median 327 43 6	sdian 6
TOTAL IMMIGRATION	207	12	10	4,134	11	∞	325	13	12	808	17	15	41	15	12	1,462	14	12	86	9	•
\$2L1.1	147	13	12	903	11	10	88	10	9	37	11	9	П	1	1	296	13	12	13	6	0
\$2L1.2	31	15	15	15 3,189	11	∞	211	15	12	450	18	15	38	15	12	1,064	14	12	99	9	-
\$2L2.1	27		0	0	1	ı	13	5	0	1	1	1	0	1	1	32	∞	5	0	1	1
\$2L2.2	2	1	1	42	∞	7	13	S	_	20	9	4	2	1	1	70	9	4	10	$\alpha$	0

<sup>1</sup> This table only includes USSG Chapter Two, Part L (Immigration) cases sentenced under the following guidelines: §§2L1.1 (Alien Smuggling), 2L1.2 (Unlawful Entering or Remaining in the United States), 2L2.1 (Trafficking in Immigration Documents, or Making False or Fraudulent Immigration Statements), or 2L2.2 (Acquiring Fraudulent Immigration Documents). Descriptions of variables used in this table are provided in Appendix A.

SOURCE: U.S. Sentencing Commission, 2017 Datafile, USSCFY17.

 $<sup>^{2}\,</sup>$  See Tables 24-24B for a list of departure reasons comprising these categories.

 $<sup>^{\</sup>rm 3}$  See Tables 25-25B for a list of departure reasons comprising these categories.

<sup>&</sup>lt;sup>4</sup> Of the 66,873 cases, 956 were excluded due to one or both of the following reasons: missing information from the submitted documents that prevented the comparison of the sentence and the guideline range (607), or missing sentencing information (437). Of these 956 cases, six were sentenced under one of the four immigration guidelines listed in this table.



Table 51

ORGANIZATIONS RECEIVING FINES OR RESTITUTION BY PRIMARY OFFENSE CATEGORY<sup>1</sup>

Fiscal Year 2017

			NO FINE OR	OR	RESTITUTION	LON	FINE		BOTH FINE &	NE &
	$TOT_{\ell}$	4L	RESTITU	LION	ONE	2	ONLY		RESTITU	TION
PRIMARY OFFENSE	Z	%	Z	%	Z	%	Z	%	Z	%
TOTAL	131	100.0	17	13.0	16	12.2	92	58.0	22	16.8
Administration of Justice Offenses	9	4.6	0	0.0	0	0.0	5	3.8	1	0.8
Antitrust	7	5.3	0	0.0	0	0.0	7	5.3	0	0.0
Archeological Damage	0	0.0	0	0.0	0	0.0	0	0.0	0	0.0
Public Corruption: Bribery/Gratuity/Extortion	S	3.8	8	2.3	0	0.0	2	1.5	0	0.0
Civil Rights	0	0.0	0	0.0	0	0.0	0	0.0	0	0.0
Contraband	0	0.0	0	0.0	0	0.0	0	0.0	0	0.0
Copyright/Trademark	2	1.5	0	0.0	0	0.0	_	8.0	1	0.8
Drugs	9	4.6	æ	2.3	0	0.0	33	2.3	0	0.0
Environmental - Water	22	16.8	0	0.0	0	0.0	18	13.7	4	3.1
Environmental - Air	∞	6.1	0	0.0	0	0.0	9	4.6	2	1.5
Environmental - Hazardous/Toxic Pollutants	æ	2.3	2	1.5	0	0.0	_	8.0	0	0.0
Environmental - Wildlife	4	3.1	0	0.0	0	0.0	4	3.1	0	0.0
Import and Export	∞	6.1	2	1.5	П	8.0	3	2.3	2	1.5
Firearms	2	1.5	0	0.0	0	0.0	2	1.5	0	0.0
Food, Drugs, Agricultural & Consumer Products	∞	6.1	2	1.5	1	8.0	33	2.3	2	1.5
Food Stamps	0	0.0	0	0.0	0	0.0	0	0.0	0	0.0
Forgery	0	0.0	0	0.0	0	0.0	0	0.0	0	0.0
Fraud	38	29.0	3	2.3	13	6.6	15	11.5	7	5.3
Gambling	1	0.8	0	0.0	0	0.0	-	8.0	0	0.0
Immigration	4	3.1	1	8.0	0	0.0	7	1.5	1	8.0
Larceny/Theft/Embezzlement	1	0.8	0	0.0	0	0.0	0	0.0	-1	0.8
Motor Vehicles	0	0.0	0	0.0	0	0.0	0	0.0	0	0.0
Money Laundering	æ	2.3	1	8.0	0	0.0	2	1.5	0	0.0
Obscenity	0	0.0	0	0.0	0	0.0	0	0.0	0	0.0
Racketeering/Extortion	1	0.8	0	0.0	1	8.0	0	0.0	0	0.0
Tax	1	0.8	0	0.0	0	0.0	0	0.0	-1	0.8
Other		0.8	0	0.0	0	0.0	П	0.8	0	0.0

<sup>&</sup>lt;sup>1</sup> Descriptions of variables used in this table are provided in Appendix A.

SOURCE: U.S. Sentencing Commission, 2017 Organizational Datafile, CORPFY17.

Table 52

FINE OR RESTITUTION IMPOSED ON SENTENCED ORGANIZATIONS BY PRIMARY OFFENSE CATEGORY $^{
m 1}$ Fiscal Year 2017

				CASES WITH	,	S	CASES WITH	_ `	I	TOTAL FINE OR	OR
	TOTAL		REST	RESTITUTION IMPOSED <sup>2</sup>	OSED <sup>2</sup>	FIL	FINE IMPOSED $^{2}$	$\mathbf{D}^{2}$	REST	RESTITUTION IMPOSED	POSED
PRIMARY OFFENSE	Z	%	Z	Mean	Median	N	Mean	Median	N	Mean	Median
TOTAL	131	100.0	38	\$27,233,269	\$277,000	\$ 86	\$67,180,825	\$662,500	114	\$66,829,694	\$1,000,000
Administration of Justice Offenses	9	4.6	1	;	ŀ	9	\$2,195,000	\$1,500,000	9	\$2,236,667	\$1,500,000
Antitrust	7	5.3	0	1	1	2 \$	\$18,119,863	\$12,000,000	7	\$18,119,863	\$12,000,000
Archeological Damage	0	0.0	0	;	1	0	1	1	0	;	1
Public Corruption: Bribery/Gratuity/Extortion	5	3.8	0	1	1	2	I	1	2	1	1
Civil	0	0.0	0	1	1	0	1	1	0	1	ł
Contraband	0	0.0	0	;	1	0	1	1	0	1	1
Copyright/Trademark	2	1.5	1	;	ŀ	2	1	1	2	1	ŀ
Drugs	9	4.6	0	1	ł	3	\$70,053,333	\$2,060,000	3	\$70,053,333	\$2,060,000
Environmental - Water	22	16.8	4	\$692,500	\$262,500	22	\$2,980,545	\$662,500	22	\$3,106,455	\$775,000
Environmental - Air	8	6.1	2	1	1	8 \$3	\$352,243,750	\$3,300,000	∞	\$352,368,750	\$3,300,000
Environmental - Hazardous/Toxic Pollutants	3	2.3	0	1	1	1	1	1	1	1	1
Environmental - Wildlife	4	3.1	0	1	1	4	\$205,825	\$135,000	4	\$205,825	\$135,000
Import and Export	∞	6.1	33	\$811,667	\$135,000	5	\$57,663,506	\$250,000	9	\$48,458,755	\$505,000
Firearms	2	1.5	0	1	ł	2	1	ŀ	2	1	ł
Food, Drugs, Agricultural & Consumer Products	8	6.1	33	\$91,871	\$38,922	5	\$3,452,735	\$500,000	9	\$2,923,215	\$375,308
Food Stamps	0	0.0	0	;	ŀ	0	1	1	0	1	ŀ
Forgery	0	0.0	0	1	1	0	1	1	0	1	1
Fraud	38	29.0	20	\$51,385,998	\$1,222,824	22 \$1	\$129,278,075	\$1,000,000	35	\$110,623,932	\$1,700,000
Gambling	1	8.0	0	;	ŀ	_	1	1	_	1	ŀ
Immigration	4	3.1	1	1	ŀ	3	\$32,333	\$35,000	3	\$33,111	\$35,000
Larceny/Theft/Embezzlement	1	8.0	-	;	1	1	1	1	-	1	1
Motor Vehicles	0	0.0	0	1	1	0	I	1	0	1	1
Money Laundering	3	2.3	0	1	1	2	1	1	2	1	ł
Obscenity	0	0.0	0	1	I	0	1	!	0	1	ŀ
Racketeering/Extortion	1	8.0	1	1	I	0	1	!	1	1	ŀ
Tax	1	8.0	1	1	I	-	1	1	1	1	l
Other	1	0.8	0	1	1	1	1	1	-	1	I

<sup>&</sup>lt;sup>1</sup> Mean and median dollar values include only cases with reported non-zero fine or restitution amounts. Note that the total column includes cases with no fine or restitution. Descriptions of variables used in this table are provided in Appendix A.

SOURCE: U.S. Sentencing Commission, 2017 Organizational Datafile, CORPFY17.

<sup>&</sup>lt;sup>2</sup> In cases of joint and several fines or restitution orders, the full amount of each fine or restitution order is attributed to each offender, which may result in overstating of fines or restitution.

Table 53  ${\it CHAPTER EIGHT ORGANIZATIONAL SENTENCING COMPONENTS}^1 \\ {\it Fiscal Year 2017}$ 

SENTENCING COMPONENTS	TOT	TAL
Disposition	N	%
Guilty Plea	120	91.6
Nolo Contendere	0	0.0
Bench Trial	0	0.0
Trial By Jury	11	8.4
TOTAL	131	100.0
Probation <sup>2</sup>		
Probation Ordered	82	62.6
Probation Not Ordered	49	37.4
TOTAL	131	100.0
Court Ordered Compliance/Ethics		
Program Ordered	29	22.1
No Program Ordered	102	77.9
TOTAL	131	100.0
Inability to Pay		
Fine Reduced - Organization Unable to Pay <sup>3</sup>	38	29.0
Organization Able to Pay	93	71.0
TOTAL	131	100.0

SOURCE: U.S. Sentencing Commission, 2017 Organizational Datafile, CORPFY17.

The total for each component may add up to less than the total number of organizational offenders due to missing information for that variable. Descriptions of variables used in this table are provided in Appendix A.

<sup>&</sup>lt;sup>2</sup> The "Probation Ordered" category consists of cases in which at least one month of probation was ordered. The "Probation Not Ordered" category consists of cases in which less than one month of probation was ordered, or no probation was ordered.

<sup>&</sup>lt;sup>3</sup> Organizations in this category were unable to pay either a portion of the fine or the entire fine.

ORGANIZATIONS SENTENCED UNDER CHAPTER EIGHT: CULPABILITY FACTORS<sup>1</sup>
Fiscal Year 2017

Table 54

Involvement in or Tolerance of Criminal Activity by Authority - §8C2.5(b)	N	%
Involvement/tolerance in an organization/unit of 5,000+ employees	4	8.3
Involvement/tolerance in an organization/unit of 1,000+ employees	2	4.2
Involvement/tolerance in an organization/unit of 200+ employees	2	4.2
Involvement/tolerance in an organization/unit of 50+ employees	6	12.5
Involvement/tolerance in an organization/unit of ten or more employees	15	31.3
No Involvement/tolerance OR fewer than ten employees	19	39.6
TOTAL	48	100.0
Prior History - §8C2.5(c)	N	%
One similar criminal/two similar administrative violations within ten years	0	0.0
One similar criminal/two similar administrative violations within five years	0	0.0
Organization had no prior record	48	100.0
TOTAL	48	100.0
Violation of an Order - §8C2.5(d)	N	%
Organization violated a judicial order or condition of probation for similar conduct	0	0.0
Organization violated condition of probation	0	0.0
Organization did not violate an order or probation	48	100.0
TOTAL	48	100.0
Obstruction of Justice - §8C2.5(e)	N	%
Organization obstructed justice	7	14.6
Organization did not obstruct justice	41	85.4
TOTAL	48	100.0
Effective Compliance and Ethics Program - §8C2.5(f)	N	%
Organization did have an effective compliance program	0	0.0
Organization had no compliance program	48	100.0
TOTAL	48	100.0
Self-Reporting, Cooperation, and Acceptance of Responsibility - §8C2.5(g)	N	%
Reported offense to governmental authorities	0	0.0
Cooperated with investigation	31	64.6
Accepted responsibility	9	18.8
Organization did not self-report, cooperate, or accept responsibility	8	16.7
TOTAL	48	100.0

Of the 131 cases sentenced pursuant to Chapter Eight, the fine guideline was applied in 48 cases. In the remaining 83 cases, the fine guideline was not applied or data on the application of the fine guideline was missing. The total for each factor may add up to less than the total number of cases in which the fine guideline was applied due to missing information for that specific variable. A description of Chapter Eight culpability factors can be found in USSG §8C2.5. Descriptions of variables used in this table are provided in Appendix A.

SOURCE: U.S. Sentencing Commission, 2017 Organizational Datafile, CORPFY17.

**Sentencing Appeals** 

Table 55

TYPES OF APPEAL IN EACH CIRCUIT AND DISTRICT<sup>1</sup>
Fiscal Year 2017

					Sentence	and				
CIRCUIT	Tota	l	Sentence	Only	Convicti	ion	Conviction	Only	Anders B	Brief
District	N	%	N	%	N	%	N	%	N	%
TOTAL	7,808	100.0	4,006	51.3	901	11.5	1,441	18.5	1,460	18.7
D.C. CIRCUIT	40	0.5	14	35.0	8	20.0	18	45.0	0	0.0
District of Columbia	40	0.5	14	35.0	8	20.0	18	45.0	0	0.0
FIRST CIRCUIT	386	4.9	226	58.5	58	15.0	67	17.4	35	9.1
Maine	45	0.6	29	64.4	5	11.1	10	22.2	1	2.2
Massachusetts	97	1.2	37	38.1	26	26.8	27	27.8	7	7.2
New Hampshire	17	0.2	10	58.8	1	5.9	3	17.6	3	17.6
Puerto Rico	215	2.8	142	66.0	24	11.2	25	11.6	24	11.2
Rhode Island	12	0.2	8	66.7	2	16.7	2	16.7	0	0.0
SECOND CIRCUIT	469	6.0	221	47.1	72	15.4	112	23.9	64	13.6
Connecticut	45	0.6	26	57.8	9	20.0	3	6.7	7	15.6
New York										
Eastern	120	1.5	55	45.8	19	15.8	35	29.2	11	9.2
Northern	64	0.8	32	50.0	12	18.8	9	14.1	11	17.2
Southern	174	2.2	74	42.5	20	11.5	52	29.9	28	16.1
Western	54	0.7	26	48.1	12	22.2	9	16.7	7	13.0
Vermont	12	0.2	8	66.7	0	0.0	4	33.3	0	0.0
THIRD CIRCUIT	264	3.4	122	46.2	37	14.0	85	32.2	20	7.6
Delaware	5	0.1	1	20.0	0	0.0	4	80.0	0	0.0
New Jersey	67	0.9	28	41.8	12	17.9	22	32.8	5	7.5
Pennsylvania										
Eastern	77	1.0	38	49.4	14	18.2	23	29.9	2	2.6
Middle	58	0.7	34	58.6	4	6.9	10	17.2	10	17.2
Western	38	0.5	17	44.7	4	10.5	15	39.5	2	5.3
Virgin Islands	19	0.2	4	21.1	3	15.8	11	57.9	1	5.3
FOURTH CIRCUIT	911	11.7	492	54.0	96	10.5	144	15.8	179	19.6
Maryland	123	1.6	56	45.5	20	16.3	29	23.6	18	14.6
North Carolina										
Eastern	197	2.5	143	72.6	19	9.6	10	5.1	25	12.7
Middle	114	1.5	61	53.5	8	7.0	7	6.1	38	33.3
Western	129	1.7	62	48.1	12	9.3	21	16.3	34	26.4
South Carolina	96	1.2	53	55.2	7	7.3	7	7.3	29	30.2
Virginia										
Eastern	138	1.8	63	45.7	20	14.5	44	31.9	11	8.0
Western	43	0.6	26	60.5	3	7.0	8	18.6	6	14.0
West Virginia										
Northern	48	0.6	16	33.3	3	6.3	15	31.3	14	29.2
Southern	23	0.3	12	52.2	4	17.4	3	13.0	4	17.4

Table 55 (cont.)

# Sentence and

CIRCUIT	Total		Sentence	Only	Convict	ion	Conviction	Only	Anders F	Brief
District	N	%	N	%	N	%	N	%	N	%
FIFTH CIRCUIT	1,999	25.6	934	46.7	98	4.9	188	9.4	779	39.0
Louisiana										
Eastern	43	0.6	20	46.5	11	25.6	9	20.9	3	7.0
Middle	17	0.2	7	41.2	2	11.8	7	41.2	1	5.9
Western	54	0.7	36	66.7	5	9.3	7	13.0	6	11.1
Mississippi										
Northern	14	0.2	12	85.7	1	7.1	1	7.1	0	0.0
Southern	24	0.3	18	75.0	1	4.2	4	16.7	1	4.2
Texas										
Eastern	85	1.1	27	31.8	8	9.4	15	17.6 67	35	41.2
Northern	472	6.0	261	55.3	17	3.6	30	6.4	164	34.7
Southern	849	10.9	329	38.8	36	4.2	79	9.3	405	47.7
Western	441	5.6	224	50.8	17	3.9	36	8.2	164	37.2
SIXTH CIRCUIT	701	9.0	401	57.2	99	14.1	130	18.5	71	10.1
Kentucky										
Eastern	108	1.4	59	54.6	16	14.8	22	20.4	11	10.2
Western	17	0.2	9	52.9	1	5.9	4	23.5	3	17.6
Michigan										
Eastern	98	1.3	47	48.0	18	18.4	29	29.6	4	4.1
Western	100	1.3	59	59.0	12	12.0	11	11.0	18	18.0
Ohio										
Northern	124	1.6	79	63.7	20	16.1	15	12.1	10	8.1
Southern	54	0.7	30	55.6	8	14.8	11	20.4	5	9.3
Tennessee					_					
Eastern	87	1.1	56	64.4	7	8.0	12	13.8	12	13.8
Middle	34	0.4	19	55.9	7	20.6	7	20.6	1	2.9
Western	79	1.0	43	54.4	10	12.7	19	24.1	7	8.9
SEVENTH CIRCUIT	317	4.1	137	43.2	55	17.4	88	27.8	37	11.7
Illinois	25	0.4	1.4	40.0	0	22.0	1.1	21.4	2	
Central	35	0.4	14	40.0	8	22.9	11	31.4	2	5.7
Northern	125	1.6	54	43.2	22	17.6	36	28.8	13	10.4
Southern	40	0.5	14	35.0	7	17.5	10	25.0	9	22.5
Indiana	26	0.3	12	<b>5</b> 0.0	2	11.5	7	26.0	2	11.5
Northern	26		13	50.0	3 7	11.5	7	26.9	3	11.5
Southern	32	0.4	14	43.8	/	21.9	9	28.1	2	6.3
Wisconsin Eastern	27	0.3	1.4	£1.0	2	7.4	0	22.2	2	7.4
Western	27 32	0.3	14 14	51.9 43.8	2 6	7.4 18.8	9 6	33.3 18.8	6	7.4 18.8
Western	32	0.4	14	43.6	0	10.0	U	10.0	Ü	10.0
EIGHTH CIRCUIT	604	7.7	316	52.3	54	8.9	123	20.4	111	18.4
Arkansas										
Eastern	26	0.3	15	57.7	2	7.7	4	15.4	5	19.2
Western	26	0.3	8	30.8	4	15.4	2	7.7	12	46.2
Iowa										
Northern	82	1.1	56	68.3	7	8.5	9	11.0	10	12.2
Southern	73	0.9	33	45.2	1	1.4	22	30.1	17	23.3
Minnesota	102	1.3	54	52.9	19	18.6	19	18.6	10	9.8
Missouri										
Eastern	51	0.7	33	64.7	2	3.9	9	17.6	7	13.7
Western	138	1.8	70	50.7	11	8.0	23	16.7	34	24.6
Nebraska	38	0.5	15	39.5	2	5.3	16	42.1	5	13.2
North Dakota	26	0.3	11	42.3	1	3.8	11	42.3	3	11.5
South Dakota	42	0.5	21	50.0	5	11.9	8	19.0	8	19.0

Table 55 (cont.)

Sentence and

CIDCIUE	700 . 4 . 1		G	0.1	Sentence		<b>G</b>	0.1	A . 1 T	
CIRCUIT	Total		Sentence		Convict		Conviction		Anders B	
District	N	%	N	%	N	%	N	%	N	%
NINTH CIRCUIT	957	12.3	528	55.2	162	16.9	216	22.6	51	5.3
Alaska	15	0.2	9	60.0	0	0.0	6	40.0	0	0.0
Arizona	163	2.1	76	46.6	24	14.7	39	23.9	24	14.7
California										
Central	159	2.0	68	42.8	49	30.8	36	22.6	6	3.8
Eastern	50	0.6	21	42.0	13	26.0	13	26.0	3	6.0
Northern	49	0.6	20	40.8	7	14.3	22	44.9	0	0.0
Southern	212	2.7	161	75.9	23	10.8	24	11.3	4	1.9
Guam	2	0.0	1	50.0	0	0.0	1	50.0	0	0.0
Hawaii	25	0.3	17	68.0	2	8.0	5	20.0	1	4.0
Idaho	22	0.3	8	36.4	8	36.4	4	18.2	2	9.1
Montana	78	1.0	41	52.6	8	10.3	22	28.2	7	9.0
Nevada	64	0.8	39	60.9	13	20.3	10	15.6	2	3.1
Northern Mariana Islands	4	0.1	1	25.0	2	50.0	1	25.0	0	0.0
Oregon	26	0.3	19	73.1	0	0.0	6	23.1	1	3.8
Washington										
Eastern	37	0.5	22	59.5	5	13.5	10	27.0	0	0.0
Western	51	0.7	25	49.0	8	15.7	17	33.3	1	2.0
TENTH CIRCUIT	252	3.2	143	56.7	31	12.3	62	24.6	16	6.3
Colorado	53	0.7	34	64.2	6	11.3	13	24.5	0	0.0
Kansas	61	0.8	32	52.5	14	23.0	14	23.0	1	1.6
New Mexico	41	0.5	21	51.2	3	7.3	10	24.4	7	17.1
Oklahoma										
Eastern	16	0.2	5	31.3	2	12.5	4	25.0	5	31.3
Northern	19	0.2	10	52.6	3	15.8	6	31.6	0	0.0
Western	34	0.4	24	70.6	1	2.9	7	20.6	2	5.9
Utah	17	0.2	10	58.8	2	11.8	4	23.5	1	5.9
Wyoming	11	0.1	7	63.6	0	0.0	4	36.4	0	0.0
ELEVENTH CIRCUIT	908	11.6	472	52.0	131	14.4	208	22.9	97	10.7
Alabama										
Middle	24	0.3	12	50.0	4	16.7	6	25.0	2	8.3
Northern	29	0.4	10	34.5	3	10.3	13	44.8	3	10.3
Southern	36	0.5	15	41.7	2	5.6	13	36.1	6	16.7
Florida										
Middle	252	3.2	132	52.4	38	15.1	35	13.9	47	18.7
Northern	77	1.0	34	44.2	9	11.7	23	29.9	11	14.3
Southern	334	4.3	188	56.3	53	15.9	82	24.6	11	3.3
Georgia							~-			
Middle	33	0.4	14	42.4	8	24.2	5	15.2	6	18.2
Northern	86	1.1	53	61.6	9	10.5	22	25.6	2	2.3
Southern	37	0.5	14	37.8	5	13.5	9	24.3	9	24.3
2000000	3,	3.3	1.	27.0	5	10.0	,	21.3		23

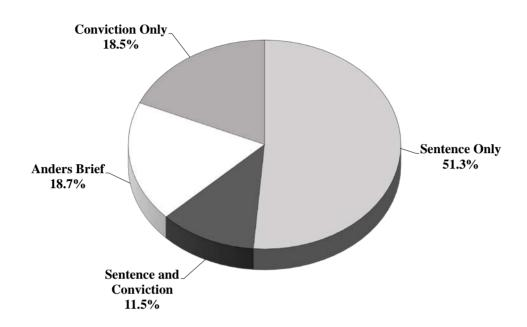
<sup>1</sup> Of the 7,868 appeals cases, 60 were excluded because the type of appeal was "unknown." Descriptions of variables used in this table are provided in Appendix A.

SOURCE: U.S. Sentencing Commission, 2017 Appeals Datafile, APPFY17.

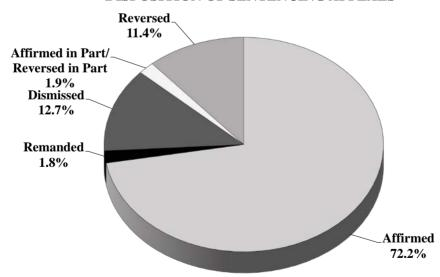
Figure M

# TYPE AND DISPOSITION OF APPEALS CASES Fiscal Year 2017

### **TYPE OF APPEAL**



## DISPOSITION OF SENTENCING APPEALS<sup>1,2</sup>



SOURCE: U.S. Sentencing Commission, 2017 Appeals Datafile, APPFY17.

 $<sup>^1\,</sup>$  Of the 92 cases affirmed in part and reversed in part, 87 (94.6%) were remanded to the district court.

 $<sup>^{2}</sup>$  Of the 559 cases reversed, 559 (100.0%) were remanded to the district court.

Table 56

DISPOSITION OF DEFENDANT ORIGINAL SENTENCING APPEALS
IN EACH CIRCUIT AND DISTRICT<sup>1</sup>
Fiscal Year 2017

CIRCUIT		Affirmed		Reversed			Affirmed a	and Rev	ersed	Dismissed		Remanded	
District	Total	N	%	N	$R^2$	%	N	$R^2$	%	N	%	N	%
TOTAL	3,419	2,410	70.5	394	329	11.5	81	76	2.4	466	13.6	68	2.0
D.C. CIRCUIT	16	8	50.0	7	7	43.8	1	1	6.3	0	0.0	0	0.0
District of Columbia	16	8	50.0	7	7	43.8	1	1	6.3	0	0.0	0	0.0
FIRST CIRCUIT	198	162	81.8	14	14	7.1	4	4	2.0	12	6.1	6	3.0
Maine	31	28	90.3	1	1	3.2	1	1	3.2	0	0.0	1	3.2
Massachusetts	55	45	81.8	6	6	10.9	2	2	3.6	1	1.8	1	1.8
New Hampshire	10	10	100.0	0	0	0.0	0	0	0.0	0	0.0	0	0.0
Puerto Rico	96	76	79.2	6	6	6.3	1	1	1.0	10	10.4	3	3.1
Rhode Island	6	3	50.0	1	1	16.7	0	0	0.0	1	16.7	1	16.7
SECOND CIRCUIT	197	118	59.9	19	19	9.6	12	12	6.1	36	18.3	12	6.1
Connecticut	25	22	88.0	1	1	4.0	0	0	0.0	2	8.0	0	0.0
New York													
Eastern	48	21	43.8	7	7	14.6	6	6	12.5	10	20.8	4	8.3
Northern	33	20	60.6	5	5	15.2	4	4	12.1	1	3.0	3	9.1
Southern	67	41	61.2	6	6	9.0	2	2	3.0	13	19.4	5	7.5
Western	21	11	52.4	0	0	0.0	0	0	0.0	10	47.6	0	0.0
Vermont	3	3	100.0	0	0	0.0	0	0	0.0	0	0.0	0	0.0
THIRD CIRCUIT	113	68	60.2	15	15	13.3	3	3	2.7	20	17.7	7	6.2
Delaware	1	1	100.0	0	0	0.0	0	0	0.0	0	0.0	0	0.0
New Jersey	32	19	59.4	5	5	15.6	2	2	6.3	6	18.8	0	0.0
Pennsylvania													
Eastern	41	21	51.2	6	6	14.6	0	0	0.0	7	17.1	7	17.1
Middle	23	19	82.6	0	0	0.0	0	0	0.0	4	17.4	0	0.0
Western	11	5	45.5	3	3	27.3	1	1	9.1	2	18.2	0	0.0
Virgin Islands	5	3	60.0	1	1	20.0	0	0	0.0	1	20.0	0	0.0
FOURTH CIRCUIT	364	227	62.4	21	21	5.8	5	5	1.4	104	28.6	7	1.9
Maryland	53	39	73.6	2	2	3.8	1	1	1.9	11	20.8	0	0.0
North Carolina													
Eastern	109	58	53.2	9	9	8.3	2	2	1.8	37	33.9	3	2.8
Middle	43	33	76.7	5	5	11.6	1	1	2.3	3	7.0	1	2.3
Western	51	28	54.9	2	2	3.9	0	0	0.0	21	41.2	0	0.0
South Carolina	32	20	62.5	0	0	0.0	0	0	0.0	10	31.3	2	6.3
Virginia													
Eastern	43	24	55.8	3	3	7.0	1	1	2.3	14	32.6	1	2.3
Western	15	10	66.7	0	0	0.0	0	0	0.0	5	33.3	0	0.0
West Virginia	-	-		-	-		-	-		-		-	
Northern	13	12	92.3	0	0	0.0	0	0	0.0	1	7.7	0	0.0
Southern	5	3	60.0	0	0	0.0	0	0	0.0	2	40.0	0	0.0
	•	9		•	~	٥.٠	•	•		-		~	0.0

Table 56 (cont.)

CIRCUIT		Affirmed		Reversed			Affirmed a	and Rev	ersed	Dismissed		Remanded	
District	Total	N	%	N	$R^2$	%	N	$R^2$	%	N	%	N	%
FIFTH CIRCUIT	738	587	79.5	65	65	8.8	14	11	1.9	59	8.0	13	1.8
Louisiana													
Eastern	14	9	64.3	2	2	14.3	2	1	14.3	1	7.1	0	0.0
Middle	7	5	71.4	1	1	14.3	0	0	0.0	0	0.0	1	14.3
Western	33	32	97.0	0	0	0.0	0	0	0.0	1	3.0	0	0.0
Mississippi													
Northern	6	6	100.0	0	0	0.0	0	0	0.0	0	0.0	0	0.0
Southern	7	2	28.6	0	0	0.0	0	0	0.0	5	71.4	0	0.0
Texas													
Eastern	19	13	68.4	3	3	15.8	0	0	0.0	3	15.8	0	0.0
Northern	214	181	84.6	11	11	5.1	2	2	0.9	19	8.9	1	0.5
Southern	303	239	78.9	36	36	11.9	7	5	2.3	12	4.0	9	3.0
Western	135	100	74.1	12	12	8.9	3	3	2.2	18	13.3	2	1.5
SIXTH CIRCUIT	339	242	71.4	43	43	12.7	2	2	0.6	47	13.9	5	1.5
Kentucky													
Eastern	51	44	86.3	0	0	0.0	0	0	0.0	7	13.7	0	0.0
Western	6	6	100.0	0	0	0.0	0	0	0.0	0	0.0	0	0.0
Michigan													
Eastern	43	28	65.1	8	8	18.6	0	0	0.0	6	14.0	1	2.3
Western	38	33	86.8	3	3	7.9	0	0	0.0	2	5.3	0	0.0
Ohio													
Northern	76	52	68.4	12	12	15.8	2	2	2.6	8	10.5	2	2.6
Southern	29	18	62.1	5	5	17.2	0	0	0.0	5	17.2	1	3.4
Tennessee													
Eastern	48	32	66.7	6	6	12.5	0	0	0.0	9	18.8	1	2.1
Middle	14	12	85.7	1	1	7.1	0	0	0.0	1	7.1	0	0.0
Western	34	17	50.0	8	8	23.5	0	0	0.0	9	26.5	0	0.0
SEVENTH CIRCUIT	145	102	70.3	19	19	13.1	8	8	5.5	7	4.8	9	6.2
Illinois													
Central	15	14	93.3	1	1	6.7	0	0	0.0	0	0.0	0	0.0
Northern	62	44	71.0	8	8	12.9	6	6	9.7	2	3.2	2	3.2
Southern	17	15	88.2	0	0	0.0	0	0	0.0	2	11.8	0	0.0
Indiana													
Northern	12	5	41.7	2	2	16.7	0	0	0.0	0	0.0	5	41.7
Southern	15	7	46.7	4	4	26.7	1	1	6.7	3	20.0	0	0.0
Wisconsin													
Eastern	9	6	66.7	2	2	22.2	1	1	11.1	0	0.0	0	0.0
Western	15	11	73.3	2	2	13.3	0	0	0.0	0	0.0	2	13.3
EIGHTH CIRCUIT	258	180	69.8	32	32	12.4	3	1	1.2	37	14.3	6	2.3
Arkansas													
Eastern	13	8	61.5	1	1	7.7	0	0	0.0	3	23.1	1	7.7
Western	11	8	72.7	2	2	18.2	0	0	0.0	0	0.0	1	9.1
Iowa													
Northern	34	29	85.3	4	4	11.8	0	0	0.0	1	2.9	0	0.0
Southern	22	19	86.4	2	2	9.1	0	0	0.0	1	4.5	0	0.0
Minnesota	60	40	66.7	10	10	16.7	2	0	3.3	7	11.7	1	1.7
Missouri													
Eastern	30	23	76.7	4	4	13.3	1	1	3.3	0	0.0	2	6.7
Western	54	33	61.1	5	5	9.3	0	0	0.0	15	27.8	1	1.9
Nebraska	9	8	88.9	0	0	0.0	0	0	0.0	1	11.1	0	0.0
North Dakota	5	2	40.0	3	3	60.0	0	0	0.0	0	0.0	0	0.0
South Dakota	20	10	50.0	1	1	5.0	0	0	0.0	9	45.0	0	0.0

Table 56 (cont.)

CIRCUIT		Affirmed		Reversed			Affirmed a	and Rev	ersed	Dismissed		Remanded	
District	Total	N	%	N	$R^2$	%	N	$R^2$	%	N	%	N	%
NINTH CIRCUIT	505	307	60.8	105	105	20.8	18	18	3.6	73	14.5	2	0.4
Alaska	8	5	62.5	0	0	0.0	1	1	12.5	2	25.0	0	0.0
Arizona	72	45	62.5	7	7	9.7	2	2	2.8	18	25.0	0	0.0
California													
Central	94	59	62.8	17	17	18.1	5	5	5.3	12	12.8	1	1.1
Eastern	24	14	58.3	6	6	25.0	2	2	8.3	2	8.3	0	0.0
Northern	22	12	54.5	4	4	18.2	2	2	9.1	4	18.2	0	0.0
Southern	154	84	54.5	56	56	36.4	2	2	1.3	11	7.1	1	0.6
Guam	1	0	0.0	1	1	100.0	0	0	0.0	0	0.0	0	0.0
Hawaii	12	8	66.7	1	1	8.3	0	0	0.0	3	25.0	0	0.0
Idaho	12	8	66.7	2	2	16.7	1	1	8.3	1	8.3	0	0.0
Montana	23	16	69.6	3	3	13.0	0	0	0.0	4	17.4	0	0.0
Nevada	37	23	62.2	5	5	13.5	3	3	8.1	6	16.2	0	0.0
Northern Mariana Islands	3	2	66.7	1	1	33.3	0	0	0.0	0	0.0	0	0.0
Oregon	6	3	50.0	1	1	16.7	0	0	0.0	2	33.3	0	0.0
Washington													
Eastern	12	8	66.7	0	0	0.0	0	0	0.0	4	33.3	0	0.0
Western	25	20	80.0	1	1	4.0	0	0	0.0	4	16.0	0	0.0
TENTH CIRCUIT	97	55	56.7	18	18	18.6	2	2	2.1	21	21.6	1	1.0
Colorado	29	17	58.6	4	4	13.8	0	0	0.0	8	27.6	0	0.0
Kansas	22	11	50.0	9	9	40.9	1	1	4.5	0	0.0	1	4.5
New Mexico	15	9	60.0	1	1	6.7	1	1	6.7	4	26.7	0	0.0
Oklahoma													
Eastern	4	2	50.0	1	1	25.0	0	0	0.0	1	25.0	0	0.0
Northern	5	3	60.0	0	0	0.0	0	0	0.0	2	40.0	0	0.0
Western	9	5	55.6	1	1	11.1	0	0	0.0	3	33.3	0	0.0
Utah	7	3	42.9	1	1	14.3	0	0	0.0	3	42.9	0	0.0
Wyoming	6	5	83.3	1	1	16.7	0	0	0.0	0	0.0	0	0.0
, ,													
ELEVENTH CIRCUIT	449	354	78.8	36	36	8.0	9	9	2.0	50	11.1	0	0.0
Alabama													
Middle	11	9	81.8	1	1	9.1	0	0	0.0	1	9.1	0	0.0
Northern	10	6	60.0	1	1	10.0	0	0	0.0	3	30.0	0	0.0
Southern	7	4	57.1	0	0	0.0	0	0	0.0	3	42.9	0	0.0
Florida													
Middle	127	89	70.1	19	19	15.0	1	1	0.8	18	14.2	0	0.0
Northern	32	29	90.6	2	2	6.3	1	1	3.1	0	0.0	0	0.0
Southern	184	157	85.3	6	6	3.3	5	5	2.7	16	8.7	0	0.0
Georgia													
Middle	17	10	58.8	3	3	17.6	0	0	0.0	4	23.5	0	0.0
Northern	48	40	83.3	4	4	8.3	0	0	0.0	4	8.3	0	0.0
Southern	13	10	76.9	0	0	0.0	2	2	15.4	1	7.7	0	0.0
Southern	10	10	, 0.7	U	J	0.0	_	_	13.7		,.,	U	0.0

Of the 7,868 appeals cases, 2,961 were excluded due to one of the following reasons: type of appeal was "conviction only" (1,441), "Anders Brief" (1,460), or "unknown" (60). Of the 4,907 remaining cases, 1,488 were excluded due to one or more of the following reasons: the appeal was by the government only (17), the appeal was of an issue related to a post sentencing matter (1,047), and/or the appeal was of a sentence imposed upon the revocation of probation or supervised release (433). Descriptions of variables used in this table are provided in Appendix A.

SOURCE: U.S. Sentencing Commission, 2017 Appeals Datafile, APPFY17.

 $<sup>^{2}</sup>$  "Remanded" includes cases that were remanded for sentencing purposes.

District   Total   N	CIRCUIT		Affirmed		Reversed			Affirmed a	and Re	versed	Dismissed		Remanded	
DCALL	District	Total	N	%	N	$R^2$	%	N	$R^2$	%	N	%	N	%
District of Columbia   0		21		19.0			61.9					0.0		
FIRST CIRCUTT  0 0 0.0 0 0 0 0 0 0 0 0 0 0 0 0 0 0 0	D.C. CIRCUIT	0	0	0.0	0	0	0.0	0	0	0.0	0	0.0	0	0.0
Maine         0 <td>District of Columbia</td> <td>0</td> <td>0</td> <td>0.0</td> <td>0</td> <td>0</td> <td>0.0</td> <td>0</td> <td>0</td> <td>0.0</td> <td>0</td> <td>0.0</td> <td>0</td> <td>0.0</td>	District of Columbia	0	0	0.0	0	0	0.0	0	0	0.0	0	0.0	0	0.0
Massachusetts         0         0         0.0         0         0.0         0.0         0         0.0         0         0.0         0         0.0         0         0.0         0         0.0         0         0.0         0         0.0         0         0.0         0         0.0         0         0.0         0         0.0         0         0.0         0         0.0         0         0.0         0         0.0         0 <th< td=""><td>FIRST CIRCUIT</td><td>0</td><td>0</td><td>0.0</td><td>0</td><td>0</td><td>0.0</td><td>0</td><td>0</td><td>0.0</td><td>0</td><td>0.0</td><td>0</td><td>0.0</td></th<>	FIRST CIRCUIT	0	0	0.0	0	0	0.0	0	0	0.0	0	0.0	0	0.0
New Hampshire	Maine	0	0	0.0	0	0	0.0	0	0	0.0	0	0.0	0	
Puerto Rico   0		0	0	0.0	0	0		0	0	0.0	0	0.0	0	
Rhode Island   0	New Hampshire	0	0	0.0	0	0		0	0	0.0	0		0	
SECOND CIRCUIT   2	Puerto Rico	0	0	0.0	0	0	0.0	0	0	0.0	0	0.0	0	0.0
Connecticut	Rhode Island	0	0	0.0	0	0	0.0	0	0	0.0	0	0.0	0	0.0
New York	SECOND CIRCUIT	2	0	0.0	0		0.0			50.0	0	0.0		
Eastern         1         0         0.0         0         0.0         1         1 100.0         0         0.0         0         0.0         0         0.0         0         0.0         0         0.0         0         0.0         0         0.0         0         0.0         0         0.0         0         0.0         0	Connecticut	0	0	0.0	0	0	0.0	0	0	0.0	0	0.0	0	0.0
Northern         0         0         0.0         0         0.0         0         0.0         0         0.0         0         0.0         0         0.0         0         0.0         0         0.0         0         0.0         0         0.0         0         0.0         0         0.0         <	New York													
Southern   1														
Western Vermont         0         0         0.0         0         0.0         0         0.0         0         0.0         0         0.0         0         0.0         0         0.0         0         0.0         0 <t< td=""><td>Northern</td><td>0</td><td>0</td><td>0.0</td><td>0</td><td>0</td><td>0.0</td><td>0</td><td></td><td>0.0</td><td>0</td><td>0.0</td><td>0</td><td>0.0</td></t<>	Northern	0	0	0.0	0	0	0.0	0		0.0	0	0.0	0	0.0
Vermont	Southern	1	0	0.0	0	0	0.0	0	0	0.0	0	0.0	1	
THIRD CIRCUIT  0 0 0.0 0 0 0.0 0.0 0 0.0 0 0.0 0 0.0 0 0.0 0 0.0 0 0.0 0 0.0 0 0.0 0 0.0 0 0.0 0.0 0 0.0 0 0.0 0 0.0 0 0.0 0 0.0 0 0.0 0 0.0 0 0.0 0 0.0 0 0.0 0.0 0 0.0 0 0.0 0 0.0 0 0.0 0 0.0 0 0.0 0 0.0 0 0.0 0 0.0 0 0.0 0.0 0 0.0 0 0.0 0 0.0 0 0.0 0 0.0 0 0.0 0 0.0 0 0.0 0 0.0 0 0.0 0.0 0 0.0 0 0.0 0 0.0 0 0.0 0 0.0 0 0.0 0 0.0 0 0.0 0 0.0 0 0.0 0.0 0 0.0 0 0.0 0 0.0 0 0.0 0 0.0 0 0.0 0 0.0 0 0.0 0 0.0 0 0.0 0.0 0 0.0 0 0.0 0 0.0 0 0.0 0 0.0 0 0.0 0 0.0 0 0.0 0 0.0 0 0.0 0.0 0 0.0 0 0.0 0 0.0 0 0.0 0 0.0 0 0.0 0 0.0 0 0.0 0 0.0 0 0.0 0.0 0 0.0 0 0.0 0 0.0 0 0.0 0 0.0 0 0.0 0 0.0 0 0.0 0 0.0 0 0.0 0.0 0 0.0 0 0.0 0 0.0 0 0.0 0 0.0 0 0.0 0 0.0 0 0.0 0 0.0 0 0.0 0.0 0 0.0 0 0.0 0 0.0 0 0.0 0 0.0 0 0.0 0 0.0 0 0.0 0 0.0 0 0.0 0.0 0 0.0 0 0.0 0 0.0 0 0.0 0 0.0 0 0.0 0 0.0 0 0.0 0 0.0 0 0.0 0.0 0 0.0 0 0.0 0 0.0 0 0.0 0 0.0 0 0.0 0 0.0 0 0.0 0 0.0 0 0.0 0.0 0 0.0 0 0.0 0 0.0 0 0.0 0 0.0 0 0.0 0 0.0 0 0.0 0 0.0 0 0.0 0.0 0 0.0 0 0.0 0 0.0 0 0.0 0 0.0 0 0.0 0 0.0 0 0.0 0 0.0 0 0.0 0.0 0 0.0 0 0.0 0 0.0 0 0.0 0 0.0 0 0.0 0 0.0 0 0.0 0 0.0 0 0.0 0.0 0 0.0 0 0.0 0 0.0 0 0.0 0 0.0 0 0.0 0 0.0 0 0.0 0 0.0 0 0.0 0.0 0 0.0	Western	0	0	0.0	0	0	0.0	0	0	0.0	0	0.0	0	
Delaware   0	Vermont	0	0	0.0	0	0	0.0	0	0	0.0	0	0.0	0	0.0
New Jersey   0	THIRD CIRCUIT	0	0	0.0	0	0	0.0	0	0	0.0	0	0.0	0	
Pennsylvania   Eastern   0	Delaware	0	0	0.0	0	0	0.0	0	0	0.0	0	0.0	0	
Eastern         0         0         0.0         0	New Jersey	0	0	0.0	0	0	0.0	0	0	0.0	0	0.0	0	0.0
Middle         0         0         0.0         0	Pennsylvania													
Western         0         0         0.0         0	Eastern	0	0	0.0	0	0	0.0	0	0	0.0	0	0.0		
FOURTH CIRCUIT         0	Middle	0	0	0.0	0	0		0	0	0.0	0	0.0	0	
FOURTH CIRCUIT         0         0         0.0         0         0.0         0         0.0         0         0.0         0         0.0         0         0.0         0         0.0         0         0.0         0         0.0         0         0.0         0         0.0         0         0.0         0         0.0         0	Western	0	0	0.0	0	0	0.0	0	0	0.0	0	0.0	0	
Maryland         0         0         0.0         0         0.0	Virgin Islands	0	0	0.0	0	0	0.0	0	0	0.0	0	0.0	0	0.0
North Carolina         Eastern         0         0         0.0         0	FOURTH CIRCUIT	0	0	0.0	0	0	0.0	0	0	0.0	0	0.0	0	
Eastern         0         0         0.0         0         0         0.0         0	Maryland	0	0	0.0	0	0	0.0	0	0	0.0	0	0.0	0	0.0
Middle         0         0         0.0         0         0.0         0         0.0         0         0.0         0         0.0         0         0.0         0         0.0         0         0.0         0         0.0         0         0.0         0         0         0.0         0	North Carolina													
Western         0         0         0.0         0         0.0         0         0.0         0         0.0         0         0.0         0         0.0         0         0.0         0         0.0         0         0.0         0         0.0         0         0         0.0         0	Eastern	0	0	0.0	0	0	0.0	0	0	0.0	0	0.0	0	
South Carolina         0         0         0.0         0         0.0         0         0.0         0         0.0         0         0.0         0         0.0         0         0.0         0         0.0         0         0.0         0         0.0         0         0         0.0         0	Middle	0	0	0.0	0	0	0.0	0	0	0.0	0	0.0	0	0.0
Virginia         Eastern         0         0         0.0         0         0.0         0         0.0         0         0.0         0         0.0         0         0         0.0         0 </td <td>Western</td> <td>0</td> <td>0</td> <td>0.0</td> <td>0</td> <td>0</td> <td>0.0</td> <td>0</td> <td>0</td> <td>0.0</td> <td>0</td> <td>0.0</td> <td>0</td> <td>0.0</td>	Western	0	0	0.0	0	0	0.0	0	0	0.0	0	0.0	0	0.0
Eastern         0         0         0.0         0         0.0         0         0.0         0         0.0         0         0.0         0	South Carolina	0	0	0.0	0	0	0.0	0	0	0.0	0	0.0	0	0.0
Eastern         0         0         0.0         0         0.0         0         0.0         0         0.0         0         0.0         0	Virginia													
West Virginia           Northern         0         0         0.0         0         0         0.0         0         0.0         0         0         0.0         0         0         0.0         0         0         0.0         0	Eastern	0	0	0.0	0	0	0.0	0	0	0.0	0	0.0	0	0.0
Northern <b>0</b> 0 0.0 0 0.0 0 0.0 0 0.0 0 0.0 0 0.0	Western	0	0	0.0	0	0	0.0	0	0	0.0	0	0.0	0	0.0
Northern <b>0</b> 0 0.0 0 0.0 0 0.0 0 0.0 0 0.0 0 0.0	West Virginia													
Southern <b>0</b> 0 0.0 0 0.0 0 0.0 0 0.0 0 0.0 0 0.0		0	0	0.0	0	0	0.0	0	0	0.0	0	0.0	0	0.0
	Southern	0	0	0.0	0	0	0.0	0	0	0.0	0	0.0	0	0.0

Table 56A (cont.)

CIRCUIT		Affirm	ed	Rev	Reversed			Affirmed and Reversed			sed	Remanded	
District	Total	N	%	N	$R^2$	%	N	$R^2$	%	N	%	N	%
FIFTH CIRCUIT	3	0	0.0	2	2	0.0	1	1	0.0	0	0.0	0	0.0
Louisiana													
Eastern	0	0	0.0	0	0	0.0	0	0	0.0	0	0.0	0	0.0
Middle	1	0	0.0	1	1	100.0	0	0	0.0	0	0.0	0	0.0
Western	0	0	0.0	0	0	0.0	0	0	0.0	0	0.0	0	0.0
Mississippi													
Northern	0	0	0.0	0	0	0.0	0	0	0.0	0	0.0	0	0.0
Southern	0	0	0.0	0	0	0.0	0	0	0.0	0	0.0	0	0.0
Texas													
Eastern	0	0	0.0	0	0	0.0	0	0	0.0	0	0.0	0	0.0
Northern	0	0	0.0	0	0	0.0	0	0	0.0	0	0.0	0	0.0
Southern	2	0	0.0	1	1	50.0	1	1	50.0	0	0.0	0	0.0
Western	0	0	0.0	0	0	0.0	0	0	0.0	0	0.0	0	0.0
SIXTH CIRCUIT	3	0	0.0	3	3	100.0	0	0	0.0	0	0.0	0	0.0
Kentucky													
Eastern	0	0	0.0	0	0	0.0	0	0	0.0	0	0.0	0	0.0
Western	0	0	0.0	0	0	0.0	0	0	0.0	0	0.0	0	0.0
Michigan													
Eastern	0	0	0.0	0	0	0.0	0	0	0.0	0	0.0	0	0.0
Western	0	0	0.0	0	0	0.0	0	0	0.0	0	0.0	0	0.0
Ohio													
Northern	3	0	0.0	3	3	100.0	0	0	0.0	0	0.0	0	0.0
Southern	0	0	0.0	0	0	0.0	0	0	0.0	0	0.0	0	0.0
Tennessee													
Eastern	0	0	0.0	0	0	0.0	0	0	0.0	0	0.0	0	0.0
Middle	0	0	0.0	0	0	0.0	0	0	0.0	0	0.0	0	0.0
Western	0	0	0.0	0	0	0.0	0	0	0.0	0	0.0	0	0.0
SEVENTH CIRCUIT	0	0	0.0	0	0	0.0	0	0	0.0	0	0.0	0	0.0
Illinois													
Central	0	0	0.0	0	0	0.0	0	0	0.0	0	0.0	0	0.0
Northern	0	0	0.0	0	0	0.0	0	0	0.0	0	0.0	0	0.0
Southern	0	0	0.0	0	0	0.0	0	0	0.0	0	0.0	0	0.0
Indiana													
Northern	0	0	0.0	0	0	0.0	0	0	0.0	0	0.0	0	0.0
Southern	0	0	0.0	0	0	0.0	0	0	0.0	0	0.0	0	0.0
Wisconsin													
Eastern	0	0	0.0	0	0	0.0	0	0	0.0	0	0.0	0	0.0
Western	0	0	0.0	0	0	0.0	0	0	0.0	0	0.0	0	0.0
EIGHTH CIRCUIT	1	0	0.0	1	1	100.0	0	0	0.0	0	0.0	0	0.0
Arkansas													
Eastern	0	0	0.0	0	0	0.0	0	0	0.0	0	0.0	0	0.0
Western	0	0	0.0	0	0	0.0	0	0	0.0	0	0.0	0	0.0
Iowa	Ū		0.0	Ü	Ü	0.0	Ŭ	Ü	0.0	· ·	0.0	v	0.0
Northern	0	0	0.0	0	0	0.0	0	0	0.0	0	0.0	0	0.0
Southern	0	0	0.0	0	0	0.0	0	0	0.0	0	0.0	0	0.0
Minnesota	0	0	0.0	0	0	0.0	0	0	0.0	0	0.0	0	0.0
Missouri	v	U	0.0	U	U	0.0	U	U	0.0	U	0.0	U	0.0
Eastern	0	0	0.0	0	0	0.0	0	0	0.0	0	0.0	0	0.0
Western	1	0	0.0	1	1	100.0	0	0	0.0	0	0.0	0	0.0
Nebraska	0	0	0.0	0	0	0.0	0	0	0.0	0	0.0	0	0.0
North Dakota	0	0	0.0	0	0	0.0	0	0	0.0	0	0.0	0	0.0
South Dakota	0	0	0.0	0	0	0.0	0	0	0.0	0	0.0	0	0.0
SOULII DAKOLA	U	U	0.0	U	U	0.0	U	U	0.0	U	0.0	U	0.0

Table 56A (cont.)

CIRCUIT	_	Affiri	Affirmed		versed		Affirmed a	nd Rev	ersed	Dismiss	sed	Remanded	
District	Total	N	%	N	$R^2$	%	N	$R^2$	%	N	%	N	%
NINTH CIRCUIT	1	0	0.0	1	1	100.0	0	0	0.0	0	0.0	0	0.0
Alaska	0	0	0.0	0	0	0.0	0	0	0.0	0	0.0	0	0.0
Arizona	0	0	0.0	0	0	0.0	0	0	0.0	0	0.0	0	0.0
California													
Central	0	0	0.0	0	0	0.0	0	0	0.0	0	0.0	0	0.0
Eastern	0	0	0.0	0	0	0.0	0	0	0.0	0	0.0	0	0.0
Northern	0	0	0.0	0	0	0.0	0	0	0.0	0	0.0	0	0.0
Southern	0	0	0.0	0	0	0.0	0	0	0.0	0	0.0	0	0.0
Guam	0	0	0.0	0	0	0.0	0	0	0.0	0	0.0	0	0.0
Hawaii	0	0	0.0	0	0	0.0	0	0	0.0	0	0.0	0	0.0
Idaho	0	0	0.0	0	0	0.0	0	0	0.0	0	0.0	0	0.0
Montana	1	0	0.0	1	1	100.0	0	0	0.0	0	0.0	0	0.0
Nevada	0	0	0.0	0	0	0.0	0	0	0.0	0	0.0	0	0.0
Northern Mariana Islands	0	0	0.0	0	0	0.0	0	0	0.0	0	0.0	0	0.0
Oregon	0	0	0.0	0	0	0.0	0	0	0.0	0	0.0	0	0.0
Washington													
Eastern	0	0	0.0	0	0	0.0	0	0	0.0	0	0.0	0	0.0
Western	0	0	0.0	0	0	0.0	0	0	0.0	0	0.0	0	0.0
TENTH CIRCUIT	2	2	100.0	0	0	0.0	0	0	0.0	0	0.0	0	0.0
Colorado	0	0	0.0	0	0	0.0	0	0	0.0	0	0.0	0	0.0
Kansas	1	1	100.0	0	0	0.0	0	0	0.0	0	0.0	0	0.0
New Mexico	1	1	100.0	0	0	0.0	0	0	0.0	0	0.0	0	0.0
Oklahoma													
Eastern	0	0	0.0	0	0	0.0	0	0	0.0	0	0.0	0	0.0
Northern	0	0	0.0	0	0	0.0	0	0	0.0	0	0.0	0	0.0
Western	0	0	0.0	0	0	0.0	0	0	0.0	0	0.0	0	0.0
Utah	0	0	0.0	0	0	0.0	0	0	0.0	0	0.0	0	0.0
Wyoming	0	0	0.0	0	0	0.0	0	0	0.0	0	0.0	0	0.0
ELEVENTH CIRCUIT	9	2	22.2	6	6	66.7	1	1	11.1	0	0.0	0	0.0
Alabama													
Middle	0	0	0.0	0	0	0.0	0	0	0.0	0	0.0	0	0.0
Northern	0	0	0.0	0	0	0.0	0	0	0.0	0	0.0	0	0.0
Southern	0	0	0.0	0	0	0.0	0	0	0.0	0	0.0	0	0.0
Florida													
Middle	0	0	0.0	0	0	0.0	0	0	0.0	0	0.0	0	0.0
Northern	2	0	0.0	2	2	100.0	0	0	0.0	0	0.0	0	0.0
Southern	3	1	33.3	2	2	66.7	0	0	0.0	0	0.0	0	0.0
Georgia													
Middle	0	0	0.0	0	0	0.0	0	0	0.0	0	0.0	0	0.0
Northern	2	1	50.0	1	1	50.0	0	0	0.0	0	0.0	0	0.0
Southern	2	0	0.0	1	1	50.0	1	1	50.0	0	0.0	0	0.0

Of the 7,868 appeals cases, 2,961 were excluded due to one of the following reasons: type of appeal was "conviction only" (1,441), "Anders Brief" (1,460), or "unknown" (60). Of the 4,907 remaining cases, 4,886 were excluded due to one or more of the following reasons: the appeal was by the defendant only (4,877), the appeal was of an issue related to a post sentencing matter (1,047), and/or the appeal was of a sentence imposed upon the revocation of probation or supervised release (433). Descriptions of variables used in this table are provided in Appendix A.

 $<sup>^{2}</sup>$  "Remanded" includes cases that were remanded for sentencing purposes.

Table 57

GUIDELINE FORMING THE BASIS FOR REVERSAL OR REMAND IN

DEFENDANT APPEALS OF THE ORIGINAL SENTENCE<sup>1</sup>

Fiscal Year 2017

GUIDELINE	N	%
NUMBER OF DEFENDANT APPEALS	535	
3B1.2 (Mitigating Role)	48	9.0
5E1.1 (Restitution)	45	8.4
4B1.4 (Armed Career Criminal)	38	7.1
5D1.3 (Conditions of Supervised Release)	35	6.5
2L1.2 (Unlawfully Entering or Remaining in the United States)	25	4.7
2D1.1 (Drug Trafficking)	18	3.4
2B1.1 (Larceny, Embezzlement, and Theft)	17	3.2
2K2.1 (Firearms)	16	3.0
4B1.2 (Definitions for Career Offender)	16	3.0
1B1.3 (Relevant Conduct)	10	1.9
3C1.1 (Obstruction of Justice)	10	1.9
5D1.2 (Terms of Supervised Release)	10	1.9
4B1.1 (Career Offender)	9	1.7
6A1.3 (Resolution of Disputed Factors)	7	1.3
2K2.4 (Use of Firearms/Armor-Piercing Ammunition in Relation to Certain Crimes)	6	1.1
5E1.4 (Forfeiture)	6	1.1
3B1.1 (Aggravating Role)	5	0.9
1B1.11 (Use of Guidelines Manual in Effect at Sentencing)	4	0.7
2G2.2 (Trafficking Material Involving Sexual Exploitation of Minors)	4	0.7
3B1.3 (Abuse of Position of Trust or Use of Special Skill)	4	0.7
4A1.2 (Definitions and Instructions of Criminal History)	4	0.7
5E1.2 (Fines for Individual Defendants)	4	0.7
5G1.2 (Sentencing on Multiple Counts of Conviction)	4	0.7
2B3.1 (Robbery)	3	0.6
2T1.1 (Tax Evasion)	3	0.6
3E1.1 (Acceptance of Responsibility)	3	0.6
5K1.1 (Substantial Assistance to Authorities)	3	0.6
Reasonableness Issues	395	73.8
Constitutional Issues	7	1.3
Other Guidelines	29	5.4
Other Non-guideline Issues	185	34.6

Based on 3,419 appeals by defendants of the original sentence. Of these 3,419 cases, 2,885 were excluded because the lower court sentence was affirmed by the circuit court. Often more than one issue was appealed; consequently, the number of guidelines or other issues listed is more than the number of cases appealed by the defendant and the percent column ("%") does not add to 100%. If more than one issue involving a guideline was appealed in the same appeal that guideline was counted only once. The "Other Guidelines" category includes all guideline issues appealed less than three times.

#### Table 58

## GUIDELINE FORMING THE BASIS FOR REVERSAL OR REMAND IN GOVERNMENT APPEALS OF THE ORIGINAL SENTENCE<sup>1</sup> Fiscal Year 2017

GUIDELINE	N	%
NUMBER OF GOVERNMENT APPEALS	16	
4B1.4 (Armed Career Criminal)	6	37.5
5E1.1 (Restitution)	3	18.8
2B1.1 (Larceny, Embezzlement, and Theft)	2	12.5
5E1.4 (Forfeiture)	2	12.5
2K2.4 (Use of Firearms/Armor-Piercing Ammunition in Relation to Certain Crimes)	1	6.3
2L1.2 (Unlawfully Entering or Remaining in the United States)	1	6.3
5G1.1 (Sentencing on a Single Count of Conviction)	1	6.3
5G1.3 (Imposition of Sentence on Defendant Subject to Undischarged Term of Imprisonment)	1	6.3
Reasonableness Issues	16	100.0
Other Non-guideline Issues	1	6.3

<sup>&</sup>lt;sup>1</sup> Based on 21 appeals by the government of the original sentence. Of these 21, five were excluded because the lower court sentence was affirmed by the circuit court. Often more than one issue was appealed; consequently, the number of guidelines or other issues listed is more than the number of cases appealed by the government and the percent column ("%") does not add to 100%. If more than one issue involving a guideline was appealed in the same appeal that guideline was counted only once.

Table 59

## REASONABLENESS ISSUES APPEALED IN CASES WHERE THE ORIGINAL SENTENCE WAS REVERSED OR REMANDED<sup>1</sup> Fiscal Year 2017

ISSUE	N	%
REASONABLENESS ISSUES	359	100.0
Procedural: Court improperly calculated guidelines range	324	90.3
Procedural: Court failed to address or improperly considered 3553(a) factors	11	3.1
Procedural: Court did not adequately explain the chosen sentence	9	2.5
Substantive: Unreasonable weighing decision	7	1.9
Procedural: Court selected a sentence based on clearly erroneous facts	6	1.7
Procedural: Court did not treat the guideline as advisory	1	0.3
General reasonableness challenge	1	0.3

Based on 4,907 appeals where the sentence imposed was at least one of the reasons for appeal. Of these 4,907 appeals, 3,427 were appeals of the original sentence. Of these 3,427 appeals of the original sentence, 570 were reversed or remanded. Often more than one reasonableness issue was appealed; consequently, the number of issues may be more than the number of sentencing appeals that were reversed or remanded.

Table 60

#### OFFENSE AND OFFENDER CHARACTERISTICS IN ORIGINAL SENTENCE APPEALS CASES Fiscal Year 2017

OFFENSE AND DEFENDANT	APPELLATE COU	JRT CASES <sup>1</sup>	DISTRICT COURT CASES <sup>2</sup>			
CHARACTERISTICS	N	%	N	%		
Race of Defendant						
White	891	26.3	14,203	21.5		
Black	1,174	34.7	13,932	21.1		
Hispanic	1,199	35.4	35,198	53.2		
Other	121	3.6	2,783	4.2		
TOTAL	3,385	100.0	66,116	100.0		
Gender of Defendant						
Male	3,140	92.6	57,838	86.6		
Female	252	7.4	8,916	13.4		
TOTAL	3,392	100.0	66,754	100.0		
<b>Education of Defendant</b>						
Less than High School	1,241	36.9	28,321	46.2		
High School Graduate	1,182	35.1	18,802	30.7		
Some College	651	19.3	10,407	17.0		
College Graduate	291	8.6	3,745	6.1		
TOTAL	3,365	100.0	61,275	100.0		
Citizenship of Defendant						
U.S. Citizen	2,512	74.1	39,376	59.3		
Non-U.S. Citizen	878	25.9	26,989	40.7		
TOTAL	3,390	100.0	66,365	100.0		
Criminal History Category						
Category I	1,132	33.4	29,631	44.8		
Category II	322	9.5	9,235	14.0		
Category III	490	14.5	11,117	16.8		
Category IV	433	12.8	6,482	9.8		
Category V	299	8.8	3,757	5.7		
Category VI	709	20.9	5,909	8.9		
TOTAL	3,385	100.0	66,131	100.0		
Mandatory Minimum						
No Mandatory Minimum	2,093	61.7	53,069	79.4		
Gun Mandatory Minimum	332	9.8	1,564	2.3		
Drug Mandatory Minimum	567	16.7	8,688	13.0		
Gun and Drug Mandatory Minimum	65	1.9	544	0.8		
Other Mandatory Minimum	335	9.9	3,008	4.5		
TOTAL	3,392	100.0	66,873	100.0		

Based on 4,907 appeals cases where the sentence imposed was at least one of the reasons for appeal. Of these 4,907 cases, 3,427 were appeals of the original sentence. These cases were merged with the U.S. Sentencing Commission's Monitoring Datafiles from 1989-2017 (MONFY89, MONFY90, USSCFY91-USSCFY17). Of the 3,427 cases, 35 could not be matched with its original case.

<sup>&</sup>lt;sup>2</sup> All guideline cases sentenced in fiscal year 2017. Totals may vary slightly due to the different numbers of missing cases by specific variables. Descriptions of variables used in this table are provided in Appendix A.

SENTENCE LENGTH FOR DEFENDANTS IN ORIGINAL SENTENCE
APPEALS CASES IN EACH PRIMARY OFFENSE CATEGORY
Fiscal Year 2017

Table 61

APPELLATE COURT CASES<sup>1</sup> DISTRICT COURT CASES<sup>2</sup> Mean Median Mean Median PRIMARY OFFENSE Mths Mths Ν % Mths N % Mths TOTAL 3,390 100.0 45 21 131 96 66,871 100.0 425 180 Murder 12 0.4 362 0.1 224 72. 3 Manslaughter 0.1 286 360 62 0.1 68 56 Kidnapping/Hostage Taking 11 0.3 291 262 62 0.1 230 210 **Sexual Abuse** 72 2.1 242 226 649 137 120 1.0 Assault 43 1.3 72 60 788 1.2 29 18 74 Robbery 62 1.8 192 151 650 1.0 60 Arson 10 0.3 134 41 40 0.1 63 60 70 1,010 29.8 28.5 **Drugs - Trafficking** 164 144 19,043 55 **Drugs - Communication Facility** 4 0.1 47 48 263 0.4 28 24 **Drugs - Simple Possession** 1,301 0 0.0 1.9 4 6 20.9 71 **Firearms** 707 147 8,064 12.1 48 120 Burglary/B&E 0.0 19 1 33 0.0 15 **Auto Theft** 2 0.1 64 0.1 72 44 1.2 Larceny 17 0.5 31 27 808 10 1 Fraud 434 12.8 79 63 6,029 9.0 26 15 **Embezzlement** 13 42. 7 0.4 42. 396 0.6 3 Forgery/Counterfeiting 9 0.3 41 46 371 0.6 18 13 **Bribery** 9 0.3 43 30 155 0.2 20 15 Tax 22 0.6 53 48 433 13 10 0.6 **Money Laundering** 22 0.6 95 68 679 1.0 33 18 Racketeering/Extortion 74 2.2 170 140 940 1.4 99 60 Gambling/Lottery 0 0.0 47 0.1 4 0 **Civil Rights** 0 0.0 0.1 10 56 36 **Immigration** 539 15.9 42 40 20,420 30.5 12 8 Child Pornography 185 5.5 243 228 1,810 2.7 147 97 Prison Offenses 12 11 0.338 21 522 0.8 10 **Administration of Justice Offenses** 53 1.6 54 36 1.064 1.6 19 12 Environmental/Wildlife 0 0.0 109 0.2 3 0 **National Defense** 4 0.1 86 105 89 0.1 56 27 Antitrust 0.0 0 31 0.0 13 8 Food & Drug 3 35 0.1 12 86 0.1 6 0 Other Miscellaneous Offenses 58 0 1.7 135 60 1,735 2.6 16

Based on 4,907 appeals cases where the sentence imposed was at least one of the reasons for appeal. Of these 4,907 cases, 3,427 were appeals of the original sentence. These cases were merged with the U.S. Sentencing Commission's Monitoring Datafiles from 1989-2017 (MONFY89, MONFY90, USSCFY91 - USSCFY17). Of the 3,427 cases, 35 could not be matched with its original case. Of the 3,427 matched cases, two were excluded due to missing information on the sentence imposed. Descriptions of variables used in this table are provided in Appendix A.

<sup>&</sup>lt;sup>2</sup> All guideline cases sentenced in fiscal year 2017. Of the 66,873 cases, two were excluded due to missing or indeterminable sentencing information.

# Resentencings and Other Modifications of Sentence

Table 62

TYPE OF RESENTENCING OR OTHER MODIFICATION OF SENTENCE IN EACH CIRCUIT AND DISTRICT<sup>1</sup>
Fiscal Year 2017

CIRCUIT		Substa Assist Fede R.Cri 35(	ance eral m.P.	Restitu Ord Modifi 18 U.S 366	ler cation .C. §	Remar Circuit 18 U.S 3742(f)	Court .C. §	District Moti 18 U.S. 3559(d	ion .C. §	Dist Cou Mot 28 U.S 225	art ion S.C. §	Compo Reas Modifie 18 U.S 3582(	ons cation .C. §	Retroa Amend Modific 18 U.S. 3582(c	ment cation .C. §	Unkn Type Resent	Of
District	Total	N	%	N	%	N	%	N	%	N	%	N	%	N	%	N	%
TOTAL	5,243	1,375	26.2	571	10.9	609	11.6	10	0.2	1,122	21.4	32	0.6	1,442	27.5	82	1.6
D.C. CIRCUIT	29	7	24.1	0	0.0	11	37.9	0	0.0	7	24.1	0	0.0	4	13.8	0	0.0
District of Columbia	29	7	24.1	0	0.0	11	37.9	0	0.0	7	24.1	0	0.0	4	13.8	0	0.0
FIRST CIRCUIT	202	14	6.9	17	8.4	24	11.9	0	0.0	77	38.1	0	0.0	68	33.7	2	1.0
Maine	15	3	20.0	0	0.0	5	33.3	0	0.0	6	40.0	0	0.0	1	6.7	0	0.0
Massachusetts	48	1	2.1	3	6.3	3	6.3	0	0.0	36	75.0	0	0.0	4	8.3	1	2.1
New Hampshire	13	1	7.7	9	69.2	0	0.0	0	0.0	3	23.1	0	0.0	0	0.0	0	0.0
Puerto Rico	90	9	10.0	2	2.2	15	16.7	0	0.0	1	1.1	0	0.0	63	70.0	0	0.0
Rhode Island	36	0	0.0	3	8.3	1	2.8	0	0.0	31	86.1	0	0.0	0	0.0	1	2.8
SECOND CIRCUIT	199	28	14.1	44	22.1	51	25.6	0	0.0	35	17.6	1	0.5	34	17.1	6	3.0
Connecticut New York	16	0	0.0	0	0.0	4	25.0	0	0.0	7	43.8	0	0.0	0	0.0	5	31.3
Eastern	58	8	13.8	20	34.5	11	19.0	0	0.0	8	13.8	0	0.0	11	19.0	0	0.0
Northern	16	1	6.3	1	6.3	12	75.0	0	0.0	0	0.0	0	0.0	2	12.5	0	0.0
Southern	72	14	19.4	21	29.2	15	20.8	0	0.0	7	9.7	1	1.4	14	19.4	0	0.0
Western	29	2	6.9	2	6.9	9	31.0	0	0.0	10	34.5	0	0.0	6	20.7	0	0.0
Vermont	8	3	37.5	0	0.0	0	0.0	0	0.0	3	37.5	0	0.0	1	12.5	1	12.5
THIRD CIRCUIT	159	27	17.0	22	13.8	26	16.4	0	0.0	54	34.0	2	1.3	27	17.0	1	0.6
Delaware	11	0	0.0	4	36.4	0	0.0	0	0.0	4	36.4	0	0.0	3	27.3	0	0.0
New Jersey	32	4	12.5	10	31.3	4	12.5	0	0.0	3	9.4	1	3.1	10	31.3	0	0.0
Pennsylvania																	
Eastern	55	10	18.2	5	9.1	14	25.5	0	0.0	23	41.8	1	1.8	2	3.6	0	0.0
Middle	21	4	19.0	0	0.0	1	4.8	0	0.0	11	52.4	0	0.0	5	23.8	0	0.0
Western	34	9	26.5	0	0.0	4	11.8	0	0.0	13	38.2	0	0.0	7	20.6	1	2.9
Virgin Islands	6	0	0.0	3	50.0	3	50.0	0	0.0	0	0.0	0	0.0	0	0.0	0	0.0
FOURTH CIRCUIT	809	328	40.5	56	6.9	53	6.6	2	0.2	217	26.8	4	0.5	141	17.4	8	1.0
Maryland	79	7	8.9	8	10.1	4	5.1	0	0.0	12	15.2	0	0.0	43	54.4	5	6.3
North Carolina																	
Eastern	97	13	13.4	1	1.0	16	16.5	1	1.0	35	36.1	1	1.0	28	28.9	2	2.1
Middle	87	4	4.6	0	0.0	9	10.3	0	0.0	64	73.6	1	1.1	9	10.3	0	0.0
Western	64	20	31.3	9	14.1	5	7.8	0	0.0	14	21.9	1	1.6	15	23.4	0	0.0
South Carolina	167	102	61.1	10	6.0	4	2.4	1	0.6	42	25.1	0	0.0	7	4.2	1	0.6
Virginia																	
Eastern	226	156	69.0	3	1.3	12	5.3	0	0.0	21	9.3	0	0.0	34	15.0	0	0.0
Western	75	23	30.7	22	29.3	1	1.3	0	0.0	24	32.0	0	0.0	5	6.7	0	0.0
West Virginia																	
Northern	10	2	20.0	3	30.0	2	20.0	0	0.0	2	20.0	1	10.0	0	0.0	0	0.0
Southern	4	1	25.0	0	0.0	0	0.0	0	0.0	3	75.0		0.0	0	0.0	0	0.0

Table 62 (cont.)

						140	10 02	(COIII	•)								
CIRCUIT		Assist Fede R.Cri 35(	ance eral m.P.	Restitu Ord Modifi 18 U.S 366	ler cation .C. §	Remar Circuit 18 U.S 3742(f)	Court .C. §	District Moti 18 U.S. 3559(c	on C. §	Distr Cou Mot 28 U.S 225	irt ion 5.C. §	Compo Reas Modifie 18 U.S 3582(	ons cation .C. §	Amend Modific 18 U.S. 3582(c	ment cation .C. §	Unkn Type Resente	Of
District	Total	N	%	N	%	N	%	N	%	N	%	N	%	N	%	N	%
FIFTH CIRCUIT	639	164	25.7	36	5.6	94	14.7	1	0.2	62	9.7	7	1.1	267	41.8	8	1.3
Louisiana																	
Eastern	33	10	30.3	10	30.3	4	12.1	0	0.0	3	9.1	0	0.0	6	18.2	0	0.0
Middle	6	2	33.3	0	0.0	0	0.0	0	0.0	2	33.3	2	33.3	0	0.0	0	0.0
Western	48	2	4.2	0	0.0	4	8.3	0	0.0	13	27.1	0	0.0	29	60.4	0	0.0
Mississippi																	
Northern	15	12	80.0	2	13.3	0	0.0	0	0.0	1	6.7	0	0.0	0	0.0	0	0.0
Southern	19	5	26.3	6	31.6	1	5.3	0	0.0	2	10.5	0	0.0	5	26.3	0	0.0
Texas																	
Eastern	115	72	62.6	2	1.7	3	2.6	0	0.0	20	17.4	0	0.0	16	13.9	2	1.7
Northern	89	21	23.6	6	6.7	17	19.1	0	0.0	7	7.9	2	2.2	34	38.2	2	2.2
Southern	224	25	11.2	6	2.7	44	19.6	0	0.0	3	1.3	2	0.9	144	64.3	0	0.0
Western	90	15	16.7	4	4.4	21	23.3	1	1.1	11	12.2	1	1.1	33	36.7	4	4.4
SIXTH CIRCUIT	612	73	11.9	55	9.0	51	8.3	0	0.0	132	21.6	6	1.0	283	46.2	12	2.0
Kentucky																	
Eastern	27	3	11.1	8	29.6	2	7.4	0	0.0	9	33.3	2	7.4	3	11.1	0	0.0
Western	19	6	31.6	5	26.3	0	0.0	0	0.0	7	36.8	1	5.3	0	0.0	0	0.0
Michigan																	
Eastern	72	16	22.2	13	18.1	6	8.3	0	0.0	18	25.0	0	0.0	13	18.1	6	8.3
Western	43	9	20.9	16	37.2	4	9.3	0	0.0	6	14.0	0	0.0	8	18.6	0	0.0
Ohio																	
Northern	33	3	9.1	5	15.2	13	39.4	0	0.0	10	30.3	0	0.0	2	6.1	0	0.0
Southern	27	11	40.7	2	7.4	6	22.2	0	0.0	3	11.1	0	0.0	3	11.1	2	7.4
Tennessee																	
Eastern	306	13	4.2	3	1.0	8	2.6	0	0.0	36	11.8	1	0.3	245	80.1	0	0.0
Middle	11	1	9.1	1	9.1	4	36.4	0	0.0	3	27.3	0	0.0	1	9.1	1	9.1
Western	74	11	14.9	2	2.7	8	10.8	0	0.0	40	54.1	2	2.7	8	10.8	3	4.1
SEVENTH CIRCUIT	342	124	36.3	32	9.4	51	14.9	0	0.0	61	17.8	2	0.6	69	20.2	3	0.9
Illinois																	
Central	71	38	53.5	3	4.2	3	4.2	0	0.0	10	14.1	0	0.0	17	23.9	0	0.0
Northern	73	5	6.8	13	17.8	21	28.8	0	0.0	15	20.5	0	0.0	17	23.3	2	2.7
Southern	96	60	62.5	2	2.1	3	3.1	0	0.0	5	5.2	0	0.0	26	27.1	0	0.0
Indiana																	
Northern	17	2	11.8	2	11.8	6	35.3	0	0.0	3	17.6	1	5.9	3	17.6	0	0.0
Southern	31	2	6.5	6	19.4	3	9.7	0	0.0	15	48.4	0	0.0	4	12.9	1	3.2
Wisconsin																	
Eastern	32	9	28.1	6	18.8	7	21.9	0	0.0	9	28.1	0	0.0	1	3.1	0	0.0
Western	22	8	36.4	0	0.0	8	36.4	0	0.0	4	18.2	1	4.5	1	4.5	0	0.0
EIGHTH CIRCUIT	571	194	34.0	64	11.2	45	7.9	1	0.2	129	22.6	2	0.4	126	22.1	10	1.8
Arkansas																	
Eastern	51	43	84.3	0	0.0	1	2.0	0	0.0	6	11.8	0	0.0	0	0.0	1	2.0
Western	13	0	0.0	3	23.1	1	7.7	0	0.0	8	61.5	0	0.0	0	0.0	1	7.7
Iowa																	
Northern	26	13	50.0	0	0.0	8	30.8	0	0.0	3	11.5	0	0.0	1	3.8	1	3.8
Southern	25	6	24.0	10	40.0	0	0.0	0	0.0	7	28.0	0	0.0	2	8.0	0	0.0
Minnesota	74	0	0.0	24	32.4	12	16.2	1	1.4	19	25.7	0	0.0	15	20.3	3	4.1
Missouri																	
Eastern	69	9	13.0	4	5.8	8	11.6	0	0.0	45	65.2	1	1.4	2	2.9	0	0.0
Western	148	4	2.7	3	2.0	9	6.1	0	0.0	28	18.9	0	0.0	102	68.9	2	1.4
Nebraska	98	80	81.6	4	4.1	4	4.1	0	0.0	6	6.1	1	1.0	3	3.1	0	0.0
North Dakota	13	1	7.7	2	15.4	1	7.7	0	0.0	7	53.8	0	0.0	0	0.0	2	15.4
South Dakota	54	38	70.4	14	25.9	1	1.9	0	0.0	0	0.0	0	0.0	1	1.9	0	0.0

Table 62 (cont.)

CIRCUIT		Substa Assist Fede R.Cri 35(	ance eral m.P.	Restite Ord Modifi 18 U.S 36	der cation S.C. §	Remar Circuit 18 U.S 3742(f)	Court .C. §	District Moti 18 U.S. 3559(	ion .C. §	Dist Cou Mot 28 U.S 225	irt ion 5.C. §	Compe Rease Modified 18 U.S. 3582(c	ons cation .C. §	Retroa Amend Modifie 18 U.S 3582(c	lment cation .C. §	Unkno Type Resente	Of
District	Total	N	%	N	%	N	%	N	%	N	%	N	%	N	%	N	%
NINTH CIRCUIT	564	51	9.0	113	20.0	136	24.1	2	0.4	144	25.5	3	0.5	98	17.4	17	3.0
Alaska	11	0	0.0	1	9.1	3	27.3	0	0.0	4	36.4	0	0.0	3	27.3	0	0.0
Arizona	46	1	2.2	7	15.2	12	26.1	1	2.2	2	4.3	0	0.0	19	41.3	4	8.7
California																	
Central	58	5	8.6	14	24.1	12	20.7	0	0.0	9	15.5	0	0.0	10	17.2	8	13.8
Eastern	68	3	4.4	23	33.8	9	13.2	0	0.0	6	8.8	0	0.0	27	39.7	0	0.0
Northern	47	5	10.6	14	29.8	4	8.5	0	0.0	16	34.0	0	0.0	8	17.0	0	0.0
Southern	90	5	5.6	7	7.8	63	70.0	0	0.0	4	4.4	3	3.3	4	4.4	4	4.4
Guam	1	0	0.0	0	0.0	0	0.0	0	0.0	0	0.0	0	0.0	1	100.0	0	0.0
Hawaii	12	5	41.7	2	16.7	1	8.3	0	0.0	2	16.7	0	0.0	2	16.7	0	0.0
Idaho	12	2	16.7	6	50.0	3	25.0	0	0.0	1	8.3	0	0.0	0	0.0	0	0.0
Montana	41	17	41.5	1	2.4	4	9.8	0	0.0	11	26.8	0	0.0	8	19.5	0	0.0
Nevada	26	2	7.7	4	15.4	15	57.7	0	0.0	4	15.4	0	0.0	1	3.8	0	0.0
Northern Mariana Islands	1	0	0.0	1	100.0	0	0.0	0	0.0	0	0.0	0	0.0	0	0.0	0	0.0
Oregon	69	2	2.9	22	31.9	0	0.0	0	0.0	41	59.4	0	0.0	4	5.8	0	0.0
Washington																	
Eastern	29	0	0.0	0	0.0	7	24.1	1	3.4	13	44.8	0	0.0	7	24.1	1	3.4
Western	53	4	7.5	11	20.8	3	5.7	0	0.0	31	58.5	0	0.0	4	7.5	0	0.0
TENTH CIRCUIT	206	37	18.0	27	13.1	26	12.6	0	0.0	85	41.3	1	0.5	29	14.1	1	0.5
Colorado	31	2	6.5	7	22.6	3	9.7	0	0.0	19	61.3	0	0.0	0	0.0	0	0.0
Kansas	29	6	20.7	6	20.7	8	27.6	0	0.0	4	13.8	0	0.0	5	17.2	0	0.0
New Mexico	45	0	0.0	4	8.9	5	11.1	0	0.0	19	42.2	0	0.0	17	37.8	0	0.0
Oklahoma																	
Eastern	9	0	0.0	1	11.1	3	33.3	0	0.0	4	44.4	0	0.0	1	11.1	0	0.0
Northern	6	0	0.0	0	0.0	1	16.7	0	0.0	5	83.3	0	0.0	0	0.0	0	0.0
Western	22	2	9.1	1	4.5	1	4.5	0	0.0	12	54.5	0	0.0	6	27.3	0	0.0
Utah	32	3	9.4	6	18.8	3	9.4	0	0.0	19	59.4	0	0.0	0	0.0	1	3.1
Wyoming	32	24	75.0	2	6.3	2	6.3	0	0.0	3	9.4	1	3.1	0	0.0	0	0.0
ELEVENTH CIRCUIT	911	328	36.0	105	11.5	41	4.5	4	0.4	119	13.1	4	0.4	296	32.5	14	1.5
Alabama																	
Middle	39	5	12.8	3	7.7	1	2.6	0	0.0	2	5.1	1	2.6	25	64.1	2	5.1
Northern	67	3	4.5	2	3.0	2	3.0	0	0.0	7	10.4	1	1.5	52	77.6	0	0.0
Southern	8	3	37.5	1	12.5	0	0.0	0	0.0	2	25.0	0	0.0	2	25.0	0	0.0
Florida																	
Middle	309	101	32.7	8	2.6	9	2.9	0	0.0	36	11.7	1	0.3	150	48.5	4	1.3
Northern	57	6	10.5	2	3.5	5	8.8	0	0.0	28	49.1	0	0.0	15	26.3	1	1.8
Southern	337	185	54.9	72	21.4	18	5.3	3	0.9	30	8.9	1	0.3	24	7.1	4	1.2
Georgia																	
Middle	23	7	30.4	7	30.4	3	13.0	0	0.0	6	26.1	0	0.0	0	0.0	0	0.0
Northern	58	9	15.5	10	17.2	1	1.7	1	1.7	7	12.1	0	0.0	27	46.6	3	5.2
Southern	13	9	69.2	0	0.0	2	15.4	0	0.0	1	7.7	0	0.0	1	7.7	0	0.0

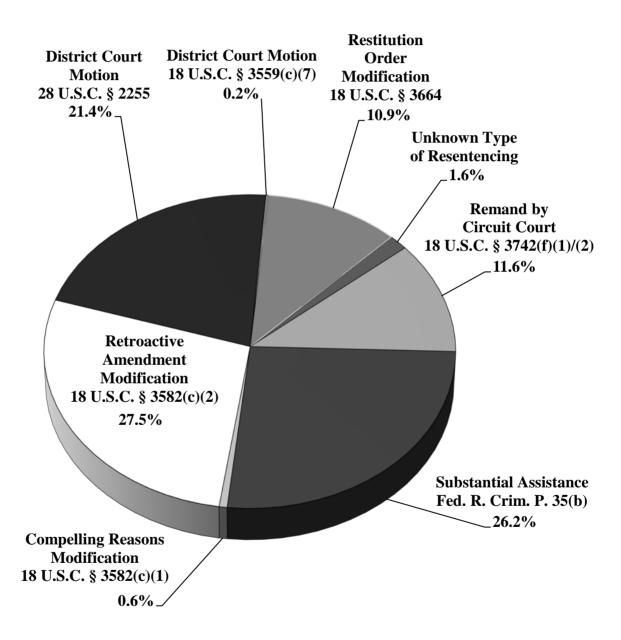
<sup>&</sup>lt;sup>1</sup> Modification of supervision conditions is a type of resentencing but information was not collected for this type. Descriptions of variables used in this table are provided in Appendix A.

SOURCE: U.S. Sentencing Commission, 2017 Resentencing Datafile, RESENTFY17.

Figure N

### DISTRIBUTION OF OFFENDERS BY TYPE OF RESENTENCING OR OTHER MODIFICATION OF SENTENCE<sup>1</sup>

#### Fiscal Year 2017



<sup>&</sup>lt;sup>1</sup> Modification of supervision conditions is a type of resentencing but information was not collected for this type. Descriptions of variables used in this table are provided in Appendix A.

SOURCE: U.S. Sentencing Commission, 2017 Resentencing Datafile, RESENTFY17.

<b>Append</b>	ix	A
---------------	----	---

Descriptions of Datafiles, Variables, and Endnotes

#### Introduction

Federal courts are required to forward to the Commission sentencing documentation on all defendants sentenced under the Sentencing Reform Act of 1984 (SRA), except in cases that solely involve petty offenses. Standard information on each case is extracted from sentencing documents received and computerized for analysis.

Tables in this report use the Commission's datafile, USSCFY17, which includes information on the 66,873 defendants sentenced under the SRA between October 1, 2016, through September 30, 2017, for whom sentencing documents were received as of February 14, 2018.

Given the nature of the datafile and reporting requirements, the following are not included: cases initiated but for which no convictions were obtained, offenders convicted for whom no sentences were yet issued, and offenders sentenced but for whom no sentencing documents were submitted to the Commission. Because the Commission collects information only on cases sentenced under the guidelines, information on cases sentenced under prior law (pre-guidelines) during the current fiscal year is not available in this dataset. When cases are sentenced under both prior law and the guidelines, only the guideline relevant information is coded in the dataset. Cases in which a sentence of death was imposed also are not available in this dataset for this same reason.

Note that for all tables, total percentages may not add up to exactly 100 percent due to rounding.

#### **Variables**

The following section describes the variables used in this report.

#### Above Guideline Range with Booker/18 U.S.C. § 3553

Above Guideline Range with Booker/18 U.S.C. § 3553 consists of cases with a sentence above the guideline range with no departure indicated and that cite U.S. v. Booker, 18 U.S.C. § 3553, or related factors as one of the reasons for sentencing outside of the guideline system.

#### Age

The *Age* of the offender on the day of sentencing is calculated using the date of sentencing as reported in the Judgment and Commitment Order and the offender's date of birth as reported either in the Presentence Report or in the case submission information provided by the court when submitting the case to the Commission.

#### All Remaining Cases Above Guideline Range

All Remaining Cases Above Guideline Range consists of cases sentenced above the guideline range that cannot be classified into any of the other three above the range categories. This category includes, for example, cases in which no reason is provided for a sentence above the guideline range.

#### All Remaining Cases Below Guideline Range

All Remaining Cases Below Guideline Range consists of cases sentenced below the guideline range that cannot be classified into any of the other three below the range categories. This category includes, for example, cases in which no reason is provided for a sentence below the guideline range.

#### **Appeals**

Appeals data are derived from analyses of opinions and orders from the courts of appeals. For purposes of the appeals data, an appeals case is one in which a federal court of appeals has issued an opinion or order. Opinions and orders submitted by the courts are collected and coded. All appeals cases are coded for identifying data, such as parties, disposition, date, and circuit. In cases in which the appellant is appealing a sentencing issue, the sentencing issue is coded. Conviction issues are not coded.

#### Below Guideline Range with Booker/18 U.S.C. § 3553

Below Guideline Range with Booker/18 U.S.C. § 3553 consists of cases with a sentence below the guideline range with no departure indicated and that cite U.S. v. Booker, 18 U.S.C. § 3553, or related factors as one of the reasons for sentencing outside of the guideline system.

#### **Chapter Two Guideline Applied**

Chapter Two Guideline Applied represents the offense specific guideline applied from that chapter. For cases in which a cross reference is used, the guideline that most fully explains the sentence is shown. The *guideline applied* is the last guideline referenced and may be equivalent to either the guideline referenced by statute or the cross-referenced guideline.

#### Circuit

Information on judicial *Circuit* is generated by computer using the location of the judicial district in which the offender was sentenced.

#### Citizenship Status

Information on the *Citizenship Status* of offenders is obtained from the presentence report. Offenders are categorized as one of the following: "U.S. citizen," "resident alien," "illegal alien," "extradited alien," and "non-U.S. citizen, alien status unknown." The latter four categories are collapsed into the category of "non-U.S. citizen."

#### **Criminal History Category**

*Criminal History Category* is derived from the Statement of Reasons provided by the sentencing court. Criminal history category is taken from the Presentence Report when the Statement of Reasons is not available. While the court may disagree with Presentence Report information, the criminal history category is the same in the vast majority of cases for which both documents were received.

#### Degree of Decrease

Degree of Decrease is calculated based on the difference between the length of imprisonment (not including any months of alternative confinement as defined in USSG §5C1.1) and the guideline minimum for the following categories of below range cases: downward departure from guideline range, downward departure with Booker/18 U.S.C. § 3553, below guideline range with Booker/18 U.S.C. § 3553, all remaining cases below guideline range, USSG §5K1.1 substantial assistance cases, USSG §5K3.1 early disposition program cases, and other government sponsored cases. Life sentences and cases where the guideline minimum is zero

months or life are all excluded from all degree of decrease calculations due to the logical difficulty in calculating a decrease from these values.

#### **Degree of Increase**

Degree of Increase is calculated based on the difference between the guideline maximum and the length of imprisonment (not including any months of alternative confinement as defined in USSG §5C1.1) for the following categories of above range cases: upward departure from guideline range, upward departure with Booker/18 U.S.C. § 3553, above guideline range with Booker/18 U.S.C. § 3553, all remaining cases above guideline range. Life sentences, sentences of probation, and cases where the guideline minimum is life are all excluded from all degree of increase calculations due to the logical difficulty in calculating an increase from these values.

#### **District**

Information on the judicial *District* in which sentencing occurred is obtained from the Judgment and Commitment Order.

#### **Document Submission Rates**

Five documents are represented in the document submission rate table: Judgment and Commitment Order (J&C), Presentence Report (PSR), Statement of Reasons (SOR), Indictment/Information (Ind), and Plea Agreements (Plea). The J&C and PSR generally are submitted in a standardized format. PSRs waived by the court are indicated in a separate column. Standardized forms for the Statement of Reasons are most frequently submitted; however, transcripts or partial transcripts from the sentencing hearing are also included as Statement of Reasons Received. Cases in which the Commission was unable to determine definitively whether the offender's guilty plea was entered pursuant to a written agreement are excluded from the Plea Agreement totals. The total requested documents received column is derived from adding the total number of received documents from the Judgment and Commitment Order (J&C), Presentence Report (PSR), Statement of Reasons (SOR), Indictment/Information (Ind), and Plea Agreements (Plea). The total requested documents not received column is derived from adding the total number of not received documents from the Judgment and Commitment Order (J&C), Presentence Report (PSR), Statement of Reasons (SOR), Indictment/Information (Ind), and Plea Agreements (Plea). Cases where the PSR is waived, there is no written plea agreement/trial, and where the Commission was unable to definitively determine whether the offender's guilty plea was entered pursuant to a written plea agreement are all excluded from the calculations for the total requested documents column.

#### Downward Departure From Guideline Range

Downward Departure From Guideline Range consists of cases with departures below the guideline range that do not cite as a reason either *U.S. v. Booker*, 18 U.S.C. § 3553, or factors or reasons specifically prohibited in the provisions, policy statements, or commentary of the federal guidelines manual.

#### Downward Departures with *Booker*/18 U.S.C. § 3553

Downward Departures with Booker/18 U.S.C. § 3553 consists of cases with a sentence below the guideline range that include both a departure (see Downward Departure From Guideline Range) as well as a sentence outside the guideline system mentioning either U.S. v. Booker, 18 U.S.C. § 3553, or related factors as a reason for sentencing below the guideline range.

#### **Drug Amount**

In a drug case, the amount of the controlled substance is obtained from the Presentence Report and included in the USSC datafile. It is used to apply the base offense level from USSG §2D1.1.

#### **Drug Offense Guideline**

*Drug Offense Guideline* information is obtained from the Presentence Report and is based on the guidelines in USSG Chapter Two, Part D. The six guidelines featured in the tables (USSG §2D1.1, §2D1.2, §2D1.5, §2D1.6, §2D1.8, and §2D2.1) represent the vast majority of drug cases.

#### **Drug Type**

Information on *Drug Type* is obtained from the Presentence Report, Judgment and Commitment Order or Plea Agreement. It is recorded only if at least one of the statutes of conviction recorded by the Commission is a title 21 U.S. Code offense or an offense under another title when the underlying conduct involves a controlled substance. Information about type of drug in the text and tables is derived from the primary drug type (i.e., the type that produces the highest base offense level). The category Marijuana includes Hashish and Hashish oil. The category Methamphetamine includes pure (actual) methamphetamine, "ICE," methamphetamine mixture, and methamphetamine precursors sentenced under any drug guideline other than USSG §2D1.11 (for example ephedrine and pseudoephedrine). The category PCP includes PCP and pure (actual) PCP. The category MDMA/Ecstasy/MDA includes MDMA/Ecstasy and 3,4-Methylenedioxyamphetamine. The category Oxycodone/Oxycontin includes both oxycodone and oxycontin. The category Hydrocodone includes Hydrocodone and Hydrocodone (Schedule III). The category Synthetic THC/Marijuana includes Tetrahydrocannabinol (Synth) and Synthetic Marijuana. The category Fentanyl N-Phenyl includes only Fentanyl n-phenyl (i.e., no fentanyl analogues). The category Listed Chemicals includes any chemicals listed under USSG §2D1.11. All drug types not listed separately in this report are collapsed into the "other" drug category. However, cases involving listed chemicals and sentenced under USSG §2D1.11 are not included in tables or figures displaying drug type in the Drug Cases section of the Sourcebook.

#### Education

Information on education of the offender is obtained from the Presentence Report and is collapsed into general categories. Technical, military, and vocational training as well as course work at community colleges is included in the *Some College* category. A general equivalency degree (GED) is included in the *High School Graduate* category.

#### **Fines and Restitution**

Fines and Restitution information is obtained from the Judgment and Commitment Order. The *Total Receiving Fines and Restitution* category includes the number of cases ordered to pay a fine, make restitution, or both. Fine information may also include cost of supervision. Cases involving fines and restitution overlap with other sentencing categories because fines and restitution may be ordered in conjunction with the imposition of other sanctions.

The average dollar *Amount of Payment Ordered*, presented both in *Mean* and *Median* values, is the dollar amount of the fine and the restitution ordered for cases involving economic sanctions. Cases that receive no fine or restitution are not included in the calculation of the average. The number of cases upon which the average is based may not equal the *Total Receiving Fines and Restitution*; this is due to the failure of some Judgment and Commitment Orders to specify the dollar amount ordered. The *Sum* of payment ordered reflects the total dollar amount of fines and restitution ordered, excluding cases in which the amount is

indeterminable. The median of payments ordered reflects the amount located at the fiftieth percentile of all amounts ordered, excluding cases in which the amount was indeterminable or zero.

#### Gender

*Gender* of the defendant is obtained from the Presentence Report.

#### **Government Sponsored Below Range**

Government sponsorship of a below range sentence is determined by a yearly case review by USSC staff of both the reasons for the below range sentence and the coding by USSC staff of any indication of government sponsorship as indicated on the Statement of Reasons for below range cases. The SOR form has specific check-boxes to indicate the origins of the departure, but cases that do not use this form may also indicate in writing the origins of the departure. Additionally, all cases with one or more of the following reasons were classified as being sponsored by the government regardless of whether the SOR indicated sponsorship: pursuant to a plea agreement (binding, non-binding, or unknown), fast track, savings to the government, early plea, deportation, waiver of indictment and/or appeal, other government motion, global disposition, due to stipulations, facilitated early release of a material witness, joint recommendation, and large number of immigration cases. Note that because the USSC reviews the reasons on a yearly basis, this list might be modified slightly from year to year. Unless otherwise broken out in the table or chart, this category also includes cases with USSG §5K3.1 Early Disposition Program (EDP) departures and USSG §5K1.1 substantial assistance departures.

#### **Guideline Offenders Sentenced**

Each *Guideline Offender Sentenced* or case, as recorded by the USSC, involves a single sentencing event for a single offender. Multiple counts, and even multiple indictments, are considered a single sentencing event if sentenced at the same time by the same judge. A single offender may appear in more than one case if involved in more than one sentencing event during the fiscal year. Co-offenders in the same sentencing will each appear as separate cases.

#### **Guideline Sentencing Range**

The *Guideline Sentencing Range* is taken from the Statement of Reasons provided by the sentencing court. Alternatively, if the Statement of Reasons is missing, then the information is taken from the presentence report.

For tables in this report, unless otherwise indicated, the guideline sentencing range does not take into account applicable statutory restrictions on either the maximum or the minimum of the range; therefore, it may differ from the available range, which does take into account the statutory restrictions.

#### **Length of Imprisonment**

Length of Imprisonment reports the mean and median terms of imprisonment imposed in months. This information is obtained from the Judgment and Commitment Order. Sentence lengths expressed in days are rounded to the nearest month.

Cases in which no term of imprisonment is imposed (e.g., probation sentences) are excluded. Any portion of a sentence which is an alternative confinement as described in USSG §5C1.1 is excluded. Cases in which a term of imprisonment is ordered, but where the length is indeterminable, also are excluded.

In cases where the court imposes a sentence of life imprisonment, a numeric value is necessary to include these cases in any sentence length analysis. Accordingly, life sentences are reported as 470 months, a length consistent with the average life expectancy of federal criminal offenders given the average age of federal offenders. Also, sentences of greater than 470 months are also reported as 470 months for some analyses. The footnote in the relevant tables and figures indicates when this occurs.

#### **Mandatory Minimum**

Information on *Mandatory Minimum* penalties is obtained from the Presentence Report and represents the assessment of the probation officer. The sentencing court may alter this mandatory minimum information; occasionally such changes are not reflected in the documents received by the Commission.

Cases reported in the *Mandatory Minimum* category involve drug cases in which the amount of controlled substance triggers a mandatory minimum penalty. A mandatory minimum of 12 months or less is included in the *No Mandatory Minimum* category.

#### Mode of Conviction

Information on *Mode of Conviction* is obtained from the Judgment and Commitment Order. Offenders sentenced subsequent to a plea of guilty or *nolo contendere* are included in the *Plea* category. Offenders sentenced subsequent to a trial by judge or jury are included in the *Trial* category. Rare cases involving both a plea and a trial are included in the *Trial* category.

#### Offense Level

The final *Offense Level* used in these tables is taken from the Statement of Reasons provided by the sentencing court. Alternatively, if the Statement of Reasons is missing, the offense level is taken from the presentence report.

#### **Organizations**

*Organization* is a "person other than an individual," according to 18 U.S.C. § 18. The term includes corporations, partnerships, associations, joint-stock companies, unions, trusts, pension funds, unincorporated organizations, governments and political subdivisions thereof, and non-profit organizations.

#### Outside of the Range Attribution Categories

All categories replicate the list of checkboxes available on the SOR Form. Not all checkbox categories are available in both the departure section and sentences outside the guideline system section on this form and multiple checkboxes may be indicated in a single case so that totals in a table may exceed the total number of cases. USSC uses these checkboxes in determining government sponsorship: all cases in which one of the pursuant to a plea agreement boxes is indicated are attributed to the government. Additionally, cases where a USSG §5K1.1, USSG §5K3.1, or other government motion checkbox was indicated in the pursuant to a motion not in a plea agreement section are also attributed to one of the government sponsored categories. Additionally, other types of SOR forms may indicate sponsorship in writing, and these attributions are also included in the appropriate category.

#### **Position of Sentence**

The *Position of Sentence* describes within-range guideline sentences in terms of their relative positions within their applicable guideline ranges. Only cases with complete information from the Statement of Reasons are used for this table. The *Position of Sentence* is determined by dividing the available range in half. This allows a sentence to fall into one of five

distinct categories: the guideline minimum; the exact midpoint of the range; the guideline maximum; the lower-half of the range (when not at the guideline minimum); and the upper-half of the range (when not at the guideline maximum). The "available range" is the guideline range with applicable statutory restrictions on either the maximum or the minimum of the range taken into account. (For cases in which guideline USSG §5C1.2 was applied, in accordance with the provisions of the guideline, the statutory restrictions on the minimum of the range are removed according to 18 U.S.C. § 3553(f). In cases in which the sentence is located outside the available sentencing range, departure information is provided as reported by the sentencing court. Differences in the number and percentage of cases in each range quarter may differ from other tables presented in this report; this is due to the exclusion of any case missing both complete information from the Statement of Reasons and information on statutory minima and maxima.

#### **Primary Offense Category**

Information on *Primary Offense Category* is obtained from the Judgment and Commitment Order. The "primary" offense for the case is determined to be the offense applicable to the count of conviction with the highest statutory maximum. If two or more counts are found to have the same statutory maximum, "primary" offense is selected according to which count of conviction has the highest statutory minimum. Finally, in the event of a small number of cases still tied, the offense type that best represented the nature of the criminal behavior is chosen.

For convenience in analysis, a summary variable describing "primary offense category" is derived. This is generated by grouping similar primary offenses into a smaller set of categories. Note that the primary offense categories differ between the individual and organizational offender datafiles. Listed below are the offense types that are grouped into each of the primary offense categories used in the individual offender datafile tables for this report:

*Murder* includes first degree murder, felony with death resulting, second degree murder, and conspiracy to murder (with death resulting).

*Manslaughter* includes both involuntary and voluntary manslaughter.

Kidnapping/Hostage Taking includes ransom taking and hostage/kidnapping.

*Sexual Abuse* includes sexual abuse of a minor, transportation of minor for sex, sexual abuse of a ward, criminal sexual abuse, and abusive sexual contact.

Assault includes attempt to commit murder, assault with intent to murder, threatening communication, aggravated assault, conspiracy with attempt to murder, obstructing or impeding officers, minor assault, and conspiracy that includes assault with attempt to murder.

*Robbery* includes bank robbery, aggravated bank robbery, Hobbs Act robbery, mail robbery, other robbery, and carjacking.

Arson also includes damage by explosives.

Drugs - Trafficking includes drug distribution/manufacture, drug distribution/manufacture — conspiracy, continuing criminal enterprise, drug distribution — employee under 21, drug distribution near school, drug

import/export, drug distribution to person under 21, establish/rent drug operation, and distributing, importing, or exporting listed chemicals.

*Drugs - Communication Facility* includes use of a communication facility in a drug trafficking offense.

*Drugs - Simple Possession* includes distribution of a small amount of marijuana and simple possession.

*Firearms* includes unlawful possession/transportation of firearms or ammunition; possession of guns/explosives on aircraft; unlawful trafficking, *etc.*, in explosives; possession of guns/explosives in federal facility/schools; use of fire or explosives to commit felony; and use of firearms or ammunition during crime.

Burglary/Breaking & Entering includes post office burglary, burglary of DEA premises (pharmacy), burglary of other structure, bank burglary, and burglary of a residence.

*Auto Theft* includes auto theft (including parts), receipt/possession of stolen auto or parts, and altered identification numbers/trafficking in altered (auto).

Larceny includes bank larceny, theft from benefit plans, other theft — mail/post office, receipt/possession of stolen property (not auto), other theft — property, larceny/theft-mail/post office, larceny/theft — property (not auto), and theft from labor union.

*Fraud* includes odometer laws and regulations, insider trading, and fraud and deceit.

*Embezzlement* includes embezzlement — property, embezzlement from labor unions, embezzlement — mail/post office, embezzlement from benefit plans, and bank embezzlement.

Forgery/Counterfeiting includes counterfeit bearer obligations and forgery/counterfeit (non-bearer obligations).

*Bribery* includes payment to obtain office, bribe involving officials, bribery — bank loan/commercial, loan or gratuity to bank examiner, *etc.*, gratuity involving officials, and bribe or gratuity affecting employee plan.

Tax includes receipt/trafficking in smuggled property, aid, etc., in tax fraud; fraud — tax returns, statements, etc.; fraud, false statement — perjury; failure to file or pay; tax evasion; evading import duties (smuggling); failure to collect or account for taxes; regulatory offenses — taxes; failure to deposit taxes in trust account; non-payment of taxes; conspiracy to avoid taxes; and offenses relating to withholding statements.

*Money Laundering* includes laundering of monetary instruments, monetary transaction from unlawful activity, failure to file currency report, and failure to report monetary transactions.

Racketeering/Extortion includes extortionate extension of credit, blackmail, extortion by force or threat, Hobbs Act extortion, travel in aid of racketeering, crime relating to racketeering, and violent crimes in aid of racketeering.

*Gambling/Lottery* includes engaging in a gambling business, transmission of wagering information, obstruction to facilitate gambling, and interstate transportation of wagering paraphernalia.

Civil Rights includes interference with rights under color of law; force or threats to deny benefits or rights; obstructing an election or registration; manufacture, etc. — eavesdropping device; other deprivations/discrimination; obstructing correspondence; peonage, servitude, and slave trade; intercept communication or eavesdropping; and conspiracy to deprive individual of civil rights.

*Immigration* includes trafficking in U.S. passports; trafficking in entry documents; failure to surrender naturalization certificate; fraudulently acquiring U.S. passports; smuggling, *etc.*; unlawful alien; fraudulently acquiring entry documents; and unlawfully entering the U.S.

Pornography/Prostitution includes dealing in obscene matter, transportation of minor for prostitution, transportation for prostitution/sex (adult), sexual exploitation of minors, materials involving sexual exploitation of minors, obscene telephone or broadcasting, and selling or buying children for pornography. This primary offense category was discontinued in fiscal year 2010. Some of the offenses that were grouped into this primary offense category in prior fiscal years are grouped into the *Child Pornography* primary offense type. All other offenses that were grouped into this primary offense category in prior fiscal years are included in the *Other Miscellaneous Offenses* primary offense category.

Child Pornography includes the production, sale, distribution, transportation, shipment, receipt, or possession of materials involving the sexual exploitation of minors. This primary offense category was created in fiscal year 2010 for use in the Sourcebook. Note that the Commission's Interactive Sourcebook (available at https://isb.ussc.gov/Login) includes this category from fiscal year 2006 to the present.

*Prison Offenses* includes contraband in prisons, riots in federal facilities, and escape.

Administration of Justice Offenses includes commission of offense while on release, bribery of a witness, failure to appear by offender, contempt, failure to appear by material witness, obstruction of justice, payment of witness, perjury or subornation of perjury, misprision of a felony, and accessory after the fact.

*Environmental/Wildlife* includes waste discharge, specially protected fish, wildlife, and plants (environmental offenses are further broken down as a separate offense categories in Tables 51 and 52 in the Organizational Sentencing Practices section of the *Sourcebook*).

*National Defense* includes evasion of export controls and exportation of arms, *etc.*, without license.

Antitrust includes bid-rigging, price-fixing, and market allocation agreement.

Food and Drug includes false information or tampering with products, tampering to injure business, tampering with risk of death or injury, and violation of regulations involving food, drugs, etc.

Other Miscellaneous Offenses includes illegal use of regulatory number — drugs; illegal transfer of drugs; illegal regulatory number to get drugs; drug paraphernalia; forgery/fraud for drugs; dangerous devices to protect drugs; manufacture drugs against quota; endangering life while manufacturing drugs; operate carrier under drugs; endangerment from hazardous/toxic substances; mishandling substances, records, etc.; threat of tampering with public water system; hazardous devices on federal lands; mishandling other pollutants, records, etc.; improper storage of explosives; recordkeeping violation explosives; possession of other weapon — on aircraft, in federal facility; failure to report theft of explosives; feloniously mailing injurious articles; transport of hazardous material in commerce; interference with flight crew, other offense aboard aircraft; criminal infringement of copyright/trademark; conflict of interest; unauthorized payment; non-drug forfeiture; impersonation; false statement to Employee Act; reporting offenses — labor related; criminal infringement of trademark; unlawful conduct relating to control/cigarettes; trespass; destruction of property; destruction of mail; aircraft piracy; conspiracy to murder (no death, assault, or attempt); conspiracy to commit murder; and all other miscellaneous offenses not previously listed in any of the other categories.

#### Race

Information on *Race* of the offender is obtained from the Presentence Report in separate categories of race and ethnicity (*White, Black, Native American or Alaskan Native, Asian or Pacific Islander, Multiracial, and "Other*"). Ethnicity data indicate whether an offender is of Hispanic origin. (For purposes of this report, offenders whose ethnic background is designated as Hispanic are represented as Hispanic in all tables regardless of racial background.) The *Other* category includes offenders of Native American, Alaskan Native, Asian or Pacific Islander, Multiracial, and "Other" origin.

#### Reasons for Sentences Outside the Guideline Range

Reasons for Sentences Outside the Guideline Range are obtained from the Statement of Reasons when available. Because courts often provide more than one reason for sentencing outside the guideline range, the frequencies on the reasons tables may add up to more than the number of cases.

#### **Resentencing Type**

Using information submitted by the district courts, resentencings are classified into eight different categories:

Reduction of Sentence for Changed Circumstances (Federal Rule of Criminal Procedure 35(b)): Consists of cases in which the government files a motion after the original sentence is imposed requesting the court to a reduce that sentence because the defendant provided substantial assistance to the government;

*Modification of restitution order* (18 U.S.C. § 3664): Consists of cases in which the court modifies any part of a judgment ordering restitution be paid to victims;

Remand by circuit court (18 U.S.C. § 3742(f)(1) and (2)): Consists of cases in which the original sentence is remanded to the district court by a court of appeals. The possible grounds for this include (1) the sentence violated the law, (2) the guidelines were incorrectly applied, (3) the sentence is outside the applicable guideline range and the court failed to adequately explain why, (4) the sentence is outside the applicable guideline range and the court relied upon an impermissible reason, (5) the sentence is outside the applicable guideline range and the court departed to an unreasonable degree, or (6) there was no applicable guideline and the sentence is plainly unreasonable;

Direct motion to district court pursuant to 18 U.S.C. § 3559(c)(7): Consists of cases in which a defendant received an aggravated penalty imposed under 18 U.S.C § 3559(c)(7) at the time of original sentence and where a prior conviction for a serious violent felony or serious drug offense that triggered the aggravated penalty was overturned because it was (1) unconstitutional, (2) the defendant was actually innocent, or (3) the defendant was pardoned because of innocence;

Direct motion to district court pursuant to 28 U.S.C. § 2255: Consists of cases in which a district court determines that (1) the original sentence was imposed in violation of the Constitution or the law, (2) the court lacked jurisdiction to impose the sentence, (3) the sentence was greater than the maximum sentence allowed by the law, or (4) the sentence is otherwise subject to collateral attack;

Modification of imposed term of imprisonment for extraordinary and compelling reasons (18 U.S.C. § 3582 (c)(1)): Consists of cases in which the district court reduces an original sentence upon the motion of the director of the Federal Bureau of Prisons requesting the reduction for extraordinary and compelling reasons or because the defendant is at least 70 years old, has served at least 30 years for the offense for which the defendant is currently imprisoned, and the BOP has determined that the defendant is not a danger to the safety or any person or the community;

Modification of imposed term of imprisonment for retroactive amendments (18 U.S.C. § 3582 (c)(2)): Consists of cases in which a district court reduces the sentence for a defendant who was sentenced based on a sentencing range that later was lowered by the United States Sentencing Commission and where the Commission voted to apply the lowered penalty retroactively. This reduction can occur through a motion filed by the defendant, the director of the Federal Bureau of Prisons, or upon the court's own motion; and

*Unknown type of resentencing*: Consists of cases in which a resentencing has occurred but where the type of resentencing cannot be determined.

#### Safety Valve

Safety Valve cases are identified based upon the application of the criteria set forth in subdivisions (1)-(5) of subsection (a) of USSG §5C1.2 as described in the SOR or PSR. These criteria are considered as a specific offense characteristic in cases where USSG §2D1.1 or USSG §2D1.11 is the sentencing guideline.

The application of these specific offense characteristics requires that the defendant meet the criteria set forth in subdivisions (1)-(5) of subsection (a) of USSG §5C1.2, which are the same criteria as in 18 U.S.C. § 3553(f). Section 3553(f) requires courts to sentence an offender without regard to any otherwise applicable mandatory minimum penalty when the criteria are met. Additionally, offenders meeting this criteria receive a two-offense-level reduction pursuant to USSG §2D1.1(b)(17) or USSG §2D1.11(b)(6). This two-level reduction can occur even if no mandatory minimum penalty might otherwise apply in the case. Both types of *Safety Valve* application are accounted for in the *Sourcebook* tables. In a small number of cases the court may not give the two-level reduction but does sentence the offender without regard to an otherwise applicable mandatory minimum penalty.

Because of the continuing refinement of the guidelines, the position of this specific offense characteristic notation within USSG §2D1.1 may vary from year to year. In the 2015 *Guidelines Manual*, the most recent manual used on the fiscal year 2016 datafile, this adjustment was identified at USSG §2D1.1(b)(17) and at USSG §2D1.11(b)(6).

#### **Sentence Appeals Disposition**

Data is derived from analysis of opinions and orders from the courts of appeals. The appeals disposition code indicates the disposition of the case. *Affirmed* cases are cases in which an appellate court holds that the judgment of the court below is correct and should stand. *Reversed* cases are those in which an appellate court sets aside, annuls, vacates, or changes to the contrary the decision of a lower court. *Affirmed and Reversed* cases are cases in which an appellate court affirms one or more, and reverses one or more of the issues that were appealed. *Dismissed* cases are those an appellate court terminates without a complete trial and without issuing a holding. A dismissal of an appeal places the parties in the same condition as if no appeal had been taken or allowed, and thus acts as a confirmation of the judgment of the court below.

#### Sentencing Issues Appealed

Data are derived from analyses of opinions and orders from the courts of appeals. Each sentencing issue raised by the appellant is coded by the guideline involved and description of the particular issue addressed within that guideline. Challenges related to sentencing, but not to guideline application, are coded under categories reserved for "constitutional issues" or "other general sentencing issues."

#### Sentence Length

Sentence Length reports the mean and median terms of the sentence imposed in months. This information is obtained from the Judgment and Commitment Order. Sentence lengths expressed in days are rounded to the nearest month.

Probation sentences are included as zero months. Any portion of a sentence which is an alternative confinement as described in USSG §5C1.1 is included. Cases in which a sentence is imposed, but where the length is indeterminable, are excluded. However, sentences in cases where the court imposed a sentence of time served but did not report the amount of time that was served are included as zero months.

In cases where the court imposes a sentence of life imprisonment, a numeric value is necessary to include these cases in any sentence length analysis. Accordingly, life sentences are reported as 470 months, a length consistent with the average life expectancy of federal criminal offenders given the average age of federal offenders. Also, sentences of greater than 470 months

are also reported as 470 months for some analyses. The footnote in the relevant tables and figures indicates when this occurs.

#### Types of Appeal

Data are derived from analyses of opinions and orders from the courts of appeals. The type of appeals code indicates the types of issues that are raised in the case. The types of appeals codes are (1) sentencing issues only, (2) sentencing and conviction issues, (3) conviction issues only, (4) *Anders* Brief, and (5) unknown.

For coding purposes, an appeal involves sentencing issues when the appellant either argues that the district court erred during the sentencing phase or raises issues concerning the applicability of the guidelines to the case at hand. In some cases, the appellant is challenging some part of the plea agreement involving sentencing. These issues are also considered sentencing issues. An appeal involves conviction issues when the appellant claims some sort of error occurred during the investigation, trial, or jury deliberations that did not involve sentencing or the sentencing guidelines. *Anders* Brief cases are those where the counsel for the appellant has advised the court of appeals that he or she has conscientiously examined the case but finds the appeal to be wholly frivolous and has requested permission to withdraw. *See Anders v. California*, 386 U.S. 738 (1967). This disposition code was added in fiscal year 2010.

#### Type of Guideline Sentence Imposed

Using sentencing information obtained from the Judgment and Commitment Order, the *Total Receiving Prison* column includes the number of offenders sentenced (and percent of *Total Cases*) who received a commitment to the Bureau of Prisons. This column is the sum of cases in *Prison* and the *Prison/Community Split Sentence* categories.

The *Prison* category includes offenders sentenced to a term of imprisonment only, with no additional conditions of community confinement, home detention or intermittent confinement.

The *Prison/Community Split Sentence* category includes all cases in which offenders received prison and conditions of alternative confinement as defined in USSG §5C1.1. This category includes, but is not limited to, Zone A, Zone B, or Zone C cases receiving prison with additional conditions of a term of community confinement, home detention, or intermittent confinement.

The *Total Receiving Probation* column includes the number of offenders sentenced (and the percent of *Total Cases*) who received a term of probation with or without a condition of community confinement, intermittent confinement, or home detention. This column also represents the total of the *Probation Only* and *Probation and Confinement* categories.

The *Probation Only* column includes the number of offenders who received a term of probation without a condition of community confinement, intermittent confinement, or home detention.

*Probation and Confinement* includes the number of offenders who received a term of probation with a condition of community confinement, intermittent confinement, or home detention.

#### **Upward Departure From Guideline Range**

*Upward Departure From Guideline Range* consists of cases with departures above the guideline range which do not cite as a reason either *U.S. v. Booker*, 18 U.S.C. § 3553, or factors or reasons specifically prohibited in the provisions, policy statements, or commentary of the federal guidelines manual.

#### Upward Departure with Booker/18 U.S.C. § 3553

*Upward Departure with Booker/18 U.S.C.* § 3553 consists of cases with a sentence above the guideline range that includes both a departure (see Upward Departure From Guideline Range) as well as a sentence outside the guideline system mentioning either *U.S. v. Booker*, 18 U.S.C. § 3553, or related factors as a reason for sentencing above the guideline system.

#### Weapon Involvement

Weapon Involvement in a case is identified either by the application of a guideline enhancement for weapon involvement or a conviction under 18 § U.S.C. 924(c), or both. This variable does not identify cases in which a weapon is present in the offense but the defendant was not convicted of 18 § U.S.C. 924(c) or did not receive a weapon-related sentencing enhancement. It does not identify cases in which the specific enhancement can be applied for multiple reasons; for example, the specific enhancement can be applied if the offense involved either physical contact or if a dangerous weapon was possessed. Finally, this variable does not identify cases sentenced as weapon offenses under USSG Chapter Two, Part K, unless they were convicted of 18 U.S.C. § 924(c).

#### Year

Information on *Year* is obtained from the Judgment and Commitment Order. Unless otherwise indicated, the sentencing year is defined as the fiscal year in which the defendant was sentenced.

#### Zone

The *Sentencing Table* is categorized into sentencing *Zones*. Courts may impose various types of punishment as alternatives to imprisonment. Alternative types of punishment include probation, home detention, community confinement, and intermittent confinement. Imposition of alternative types of punishment is restricted to defendants within specific sentencing zones.

*Zone A:* a guideline range is in Zone A when the minimum term of imprisonment specified is zero months;

Zone B: a guideline range is in Zone B when the minimum term of imprisonment specified is at least one but not more than six months;

Zone C: a guideline range is in Zone C when the minimum term of imprisonment specified is eight months when criminal history category is four or less, and nine months if the criminal history category is greater than four;

*Zone D:* a guideline range is in Zone D when the minimum term of imprisonment specified is 12 months or more.

See Chapter 5 of the *Guidelines Manual* for a description of alternatives to imprisonment and the conditions under which they are applicable.

#### **Endnotes**

The following endnotes pertain to the "Fiscal Year 2017 Guidelines Sentences" tables provided in Appendix B. Actual figures provided in these endnotes apply only to the national data table. Additional information describing variables and data used are provided earlier in this Appendix.

- <sup>1</sup> Cases with missing or indeterminable information on gender or race are excluded. Nationally, this involves the exclusion of 764 cases because of missing information on gender (119) or race (757).
- <sup>2</sup> Cases with missing or inapplicable departure information are excluded. Nationally, this involves the exclusion of 607 cases.
- Cases with missing or indeterminable information on the age or gender of the defendant are excluded. Nationally, this involves the exclusion of 181 cases because of missing information on age (85) or gender (119).
- No cases were excluded due to missing or indeterminable information on mode of conviction.
- Of the 66,873 guideline cases, 434 are excluded due to cases in which no prison or probation was imposed.
- Cases in the *Total Receiving Prison* and *Total Receiving Probation* categories total 100 percent of all cases; however, *Cases Involving Fines and Restitution* overlap with the other categories because fines and restitution may be ordered in conjunction with the imposition of other sanctions.

Cases involving no term of imprisonment and cases with indeterminable terms are excluded from the calculation of the *Mean Sentence* or *Median Sentence* category. Average prison months are rounded to the nearest month when the sentence is expressed in months and days. Life sentences are included in these calculations as 470 months. The 66,873 cases included in the *Total* column reflect that no cases are excluded due to missing information on primary offense type.

Cases involving no term of imprisonment and cases with indeterminable terms are excluded from the category *Prison Term Ordered*. The length of prison term is rounded to the nearest month when sentence lengths are expressed in months and days. Life sentences are included in the category *Over 60 Months*.

<sup>7</sup> Cases receiving no order of fine or restitution are excluded from the calculation of the *Total Receiving Fines and Restitution*. The number of cases upon which the average is based may not equal the *Total Receiving Fines and Restitution* due to the failure of some Judgment and Commitment Orders to specify the dollar amount ordered. Of the 66,873 guideline cases, none were excluded from these calculations due to missing fine and restitution information. However, 52,527 cases with no order of fine or restitution are excluded from these calculations.

Appendix B



Average Age <sup>3</sup>	Mean	Median
TOTAL	37	35
Male	36	35
Female	37	35
Mode of Conviction <sup>4</sup>		
TOTAL	66,873	100.0%
Plea	64,981	97.2%
Trial	1,892	2.8%

Condor	Dago	and	Ethnicity <sup>1</sup>
Genaer,	Kace,	anu	Elimicity

	TOTAL		Ma	ıle	Female	
TOTAL	66,109	100.0%	57,295	86.7%	8,814	13.3%
White	14,202	21.5%	11,368	80.0%	2,834	20.0%
Black	13,932	21.1%	12,093	86.8%	1,839	13.2%
Hispanic	35,192	53.2%	31,651	89.9%	3,541	10.1%
Other	2,783	4.2%	2,183	78.4%	600	21.6%

#### **Departure Status<sup>2</sup>**

TOTAL	66,266	100.0%
Sentenced Within Guideline Range	32,552	49.1%
Upward Departure from Guideline Range	352	0.5%
Upward Departure with Booker/18 U.S.C. § 3553	104	0.2%
Above Guideline Range with Booker/18 U.S.C. § 3553	1,411	2.1%
All Remaining Cases Above Guideline Range	83	0.1%
§5K1.1 Substantial Assistance Departure	7,128	10.8%
§5K3.1 Early Disposition Program Departure	5,828	8.8%
Other Government-Sponsored Below Guideline Range	5,461	8.2%
Downward Departure from Guideline Range	1,142	1.7%
Downward Departure with Booker/18 U.S.C. § 3553	421	0.6%
Below Guideline Range with Booker/18 U.S.C. § 3553	11,457	17.3%
All Remaining Cases Below Guideline Range	327	0.5%

#### SENTENCING INFORMATION BY PRIMARY OFFENSE<sup>5</sup>

	TOTAL	Robbery	Larceny	Embezlmnt	Fraud	Drug Trafck	Counterftng	Firearms	Immigratn	All Other
	66,873	650	808	396	6,029	19,043	371	8,064	20,421	11,091
CASES INVOLVING PRISON <sup>6</sup>										
<b>Total Receiving Prison</b>	60,469	628	395	173	4,763	18,256	305	7,738	19,540	8,671
Prison	58,460	600	364	146	4,417	17,640	268	7,502	19,304	8,219
Prison/Community Split	2,009	28	31	27	346	616	37	236	236	452
<b>Prison Term Ordered</b>										
Up to 12 Months	15,927	7	156	87	1,065	1,229	91	378	10,618	2,296
13-24 Months	12,640	56	115	47	1,224	2,808	115	1,216	5,582	1,477
25-36 Months	5,818	51	40	17	748	1,886	38	998	1,315	725
37-60 Months	9,051	197	41	8	837	4,083	35	1,867	812	1,171
Over 60 Months	14,655	309	13	5	597	7,789	8	3,131	148	2,655
Mean Sentence	51	77	20	15	35	75	21	75	13	74
Median Sentence	27	60	12	11	24	60	18	52	10	30
CASES INVOLVING PROBATION										
Total Receiving Probation	5,970	22	368	217	1,250	784	65	320	874	2,070
Probation Only	4,576	12	315	171	902	537	36	216	744	1,643
Probation and Confinement	1,394	10	53	46	348	247	29	104	130	427
CASES INVOLVING FINES AND RESTITUTION <sup>7</sup> Total Receiving Fines and										
Restitution	14,346	507	690	360	4,896	1,580	245	1,222	407	4,439
Median Dollar Amount	\$10,522	\$5,307	\$15,000	\$33,398	\$150,000	\$1,000	\$4,850	\$2,500	\$1,493	\$4,134

Footnotes and a complete description of all variables in this table are provided in Appendix A. SOURCE: U.S. Sentencing Commission, 2017 Datafile, USSCFY17.



Average Age <sup>3</sup>	Mean	Median
TOTAL	38	36
Male	38	36
Female	41	41
<b>Mode of Conviction</b> <sup>4</sup>		
TOTAL	434	100.0%
Plea	420	96.8%
Trial	14	3.2%

Gender.	Dogo	and	Ethn	ioity,1
Gender.	Kace.	ana	Lum	icity

	TOTAL		Ma	ıle	Female		
TOTAL	434	100.0%	366	84.3%	68	15.7%	
White	164	37.8%	126	76.8%	38	23.2%	
Black	194	44.7%	171	88.1%	23	11.9%	
Hispanic	73	16.8%	68	93.2%	5	6.8%	
Other	3	0.7%	1	33.3%	2	66.7%	

#### **Departure Status<sup>2</sup>**

TOTAL	428	100.0%
Sentenced Within Guideline Range	226	52.8%
Upward Departure from Guideline Range	0	0.0%
Upward Departure with <i>Booker</i> /18 U.S.C. § 3553	0	0.0%
Above Guideline Range with <i>Booker</i> /18 U.S.C. § 3553	7	1.6%
All Remaining Cases Above Guideline Range	1	0.2%
§5K1.1 Substantial Assistance Departure	101	23.6%
§5K3.1 Early Disposition Program Departure	0	0.0%
Other Government-Sponsored Below Guideline Range	12	2.8%
Downward Departure from Guideline Range	1	0.2%
Downward Departure with <i>Booker</i> /18 U.S.C. § 3553	0	0.0%
Below Guideline Range with <i>Booker</i> /18 U.S.C. § 3553	78	18.2%
All Remaining Cases Below Guideline Range	2	0.5%

#### SENTENCING INFORMATION BY PRIMARY OFFENSE<sup>5</sup>

	TOTAL	Robbery	Larceny	Embezlmnt	Fraud	Drug Trafck	Counterftng	Firearms	Immigratn All Other	All Other
	434	1	12	6	50	138	2	129	25	71
CASES INVOLVING PRISON <sup>6</sup>										
<b>Total Receiving Prison</b>	361	1	5	3	40	128	2	116	25	41
Prison	334	1	2	3	30	122	1	113	25	37
Prison/Community Split	27	0	3	0	10	6	1	3	0	4
Prison Term Ordered										
Up to 12 Months	61	0	3	2	17	7	1	3	16	12
13-24 Months	47	0	1	0	11	8	0	18	3	6
25-36 Months	45	0	0	1	3	6	0	29	0	6
37-60 Months	62	0	0	0	3	28	1	26	0	4
Over 60 Months	137	1	0	0	5	79	0	40	0	12
Mean Sentence	69	-	7	12	28	93	-	64	9	85
Median Sentence	46	-	5	5	15	78	-	44	7	27
CASES INVOLVING PROBATION										
<b>Total Receiving Probation</b>	67	0	6	3	10	10	0	11	0	27
Probation Only	38	0	4	2	7	3	0	3	0	19
Probation and Confinement	29	0	2	1	3	7	0	8	0	8
CASES INVOLVING FINES AND RESTITUTION <sup>7</sup> Total Receiving Fines and	44-			_		_				62
Restitution	112	1	12	5	38	7	1	9	0	39
Median Dollar Amount	\$9,662	-	\$1,063	\$6,000	\$74,738	-	-	\$1,000	-	\$1,600

Footnotes and a complete description of all variables in this table are provided in Appendix A. SOURCE: U.S. Sentencing Commission, 2017 Datafile, USSCFY17.



Average Age <sup>3</sup>	Mean	Median
TOTAL	37	35
Male	36	35
Female	39	37
Mode of Conviction <sup>4</sup>		
TOTAL	203	100.0%
Plea	193	95.1%
Trial	10	4.9%
11141	10	7.970

Gender.	Dogo	and	Ethn	ioity,1
Gender.	Kace.	ana	Lum	icity

TOTAL		Ma	le	Female		
TOTAL	201	100.0%	169	84.1%	32	15.9%
White	59	29.4%	55	93.2%	4	6.8%
Black	118	58.7%	91	77.1%	27	22.9%
Hispanic	24	11.9%	23	95.8%	1	4.2%
Other	0	0.0%	0	-	0	-

#### **Departure Status<sup>2</sup>**

TOTAL	199	100.0%
Sentenced Within Guideline Range	109	54.8%
Upward Departure from Guideline Range	0	0.0%
Upward Departure with Booker/18 U.S.C. § 3553	2	1.0%
Above Guideline Range with Booker/18 U.S.C. § 3553	9	4.5%
All Remaining Cases Above Guideline Range	0	0.0%
§5K1.1 Substantial Assistance Departure	27	13.6%
§5K3.1 Early Disposition Program Departure	0	0.0%
Other Government-Sponsored Below Guideline Range	8	4.0%
Downward Departure from Guideline Range	0	0.0%
Downward Departure with Booker/18 U.S.C. § 3553	0	0.0%
Below Guideline Range with Booker/18 U.S.C. § 3553	44	22.1%
All Remaining Cases Below Guideline Range	0	0.0%

#### SENTENCING INFORMATION BY PRIMARY OFFENSE<sup>5</sup>

	TOTAL	Robbery	Larceny	Embezlmnt	Fraud	Drug Trafck	Counterftng	Firearms	Immigratn	All Other
	203	2	3	0	26	44	4	57	8	59
CASES INVOLVING PRISON <sup>6</sup>										
<b>Total Receiving Prison</b>	175	2	1	0	21	41	4	56	8	42
Prison	165	2	0	0	20	39	3	53	8	40
Prison/Community Split	10	0	1	0	1	2	1	3	0	2
Prison Term Ordered										
Up to 12 Months	43	0	1	0	3	7	2	5	3	22
13-24 Months	32	0	0	0	7	4	1	6	5	9
25-36 Months	21	0	0	0	5	1	0	8	0	7
37-60 Months	28	0	0	0	4	9	1	13	0	1
Over 60 Months	51	2	0	0	2	20	0	24	0	3
Mean Sentence	62	-	-	-	29	102	21	77	15	32
Median Sentence	30	-	-	-	25	60	11	53	17	5
CASES INVOLVING										
PROBATION			_		_	_	_			
<b>Total Receiving Probation</b>	28	0	2	0	5	3	0	1	0	17
Probation Only	23	0	2	0	4	2	0	1	0	14
Probation and Confinement	5	0	0	0	1	1	0	0	0	3
CASES INVOLVING FINES AND RESTITUTION <sup>7</sup> Total Receiving Fines and										
Restitution	56	2	3	0	18	5	3	8	0	17
Median Dollar Amount	\$4,500	-	\$4,389	-	\$68,086	\$2,000	-	\$1,800	-	\$3,464

Footnotes and a complete description of all variables in this table are provided in Appendix A. SOURCE: U.S. Sentencing Commission, 2017 Datafile, USSCFY17.



edian
35
35
36
0.0%
8.5%
1.5%

Gender, Race, and Ethnicity <sup>1</sup>
--

	TOTAL		Ma	ıle	Female		
TOTAL	333	100.0%	268	80.5%	65	19.5%	
White	135	40.5%	105	77.8%	30	22.2%	
Black	152	45.6%	127	83.6%	25	16.4%	
Hispanic	42	12.6%	33	78.6%	9	21.4%	
Other	4	1.2%	3	75.0%	1	25.0%	

TOTAL	333	100.0%
Sentenced Within Guideline Range	200	60.1%
Upward Departure from Guideline Range	0	0.0%
Upward Departure with Booker/18 U.S.C. § 3553	0	0.0%
Above Guideline Range with Booker/18 U.S.C. § 3553	4	1.2%
All Remaining Cases Above Guideline Range	0	0.0%
§5K1.1 Substantial Assistance Departure	64	19.2%
§5K3.1 Early Disposition Program Departure	0	0.0%
Other Government-Sponsored Below Guideline Range	4	1.2%
Downward Departure from Guideline Range	3	0.9%
Downward Departure with Booker/18 U.S.C. § 3553	1	0.3%
Below Guideline Range with Booker/18 U.S.C. § 3553	57	17.1%
All Remaining Cases Below Guideline Range	0	0.0%

# SENTENCING INFORMATION BY PRIMARY OFFENSE<sup>5</sup>

	TOTAL	Robbery	Larceny	Embezlmnt	Fraud	Drug Trafck	Counterftng	Firearms	Immigratn	All Other
	333	6	3	7	20	138	3	110	14	32
CASES INVOLVING PRISON <sup>6</sup>										
<b>Total Receiving Prison</b>	298	6	1	2	11	132	3	106	13	24
Prison	283	6	1	1	10	123	1	104	13	24
Prison/Community Split	15	0	0	1	1	9	2	2	0	0
Prison Term Ordered										
Up to 12 Months	44	0	1	1	2	15	2	7	11	5
13-24 Months	58	0	0	1	6	24	1	23	0	3
25-36 Months	28	1	0	0	2	12	0	13	0	0
37-60 Months	78	3	0	0	1	36	0	35	1	2
Over 60 Months	81	2	0	0	0	43	0	27	0	9
Mean Sentence	57	53	-	-	22	63	12	55	8	103
Median Sentence	41	49	-	-	24	59	8	39	5	57
CASES INVOLVING PROBATION										
<b>Total Receiving Probation</b>	34	0	2	5	9	6	0	4	1	7
Probation Only	31	0	2	4	9	6	0	2	1	7
Probation and Confinement	3	0	0	1	0	0	0	2	0	0
CASES INVOLVING FINES AND RESTITUTION <sup>7</sup> Total Receiving Fines and										
Restitution	56	3	1	7	19	6	1	7	0	12
Median Dollar Amount	\$20,812	\$1,236	-	\$44,750	\$70,612	\$7,630,091	-	\$11,751	-	\$15,219



Average Age <sup>3</sup>	Mean	Median
TOTAL	36	35
Male	36	35
Female	36	34
Mode of Conviction <sup>4</sup>		
TOTAL	179	100.0%
Plea	169	94.4%
Trial	10	5.6%

Conder	Raca	and	Ethnicity <sup>1</sup>
Genuer,	race,	anu	Eumicity

TOTAL		Ma	le	Female		
TOTAL	177	100.0%	140	<b>79.1%</b>	37	20.9%
White	75	42.4%	59	78.7%	16	21.3%
Black	35	19.8%	34	97.1%	1	2.9%
Hispanic	17	9.6%	11	64.7%	6	35.3%
Other	50	28.2%	36	72.0%	14	28.0%

TOTAL	178	100.0%
Sentenced Within Guideline Range	71	39.9%
Upward Departure from Guideline Range	1	0.6%
Upward Departure with Booker/18 U.S.C. § 3553	2	1.1%
Above Guideline Range with Booker/18 U.S.C. § 3553	6	3.4%
All Remaining Cases Above Guideline Range	0	0.0%
§5K1.1 Substantial Assistance Departure	22	12.4%
§5K3.1 Early Disposition Program Departure	0	0.0%
Other Government-Sponsored Below Guideline Range	30	16.9%
Downward Departure from Guideline Range	0	0.0%
Downward Departure with Booker/18 U.S.C. § 3553	2	1.1%
Below Guideline Range with Booker/18 U.S.C. § 3553	42	23.6%
All Remaining Cases Below Guideline Range	2	1.1%

## SENTENCING INFORMATION BY PRIMARY OFFENSE<sup>5</sup>

_	TOTAL	Robbery	Larceny	Embezlmnt	Fraud	Drug Trafck	Counterftng	Firearms	Immigratn	All Other
	179	6	5	5	18	74	1	32	0	38
CASES INVOLVING PRISON <sup>6</sup>										
<b>Total Receiving Prison</b>	161	6	4	2	14	73	1	32	0	29
Prison	155	6	4	2	14	71	0	32	0	26
Prison/Community Split	6	0	0	0	0	2	1	0	0	3
Prison Term Ordered										
Up to 12 Months	20	0	2	2	4	3	0	1	0	8
13-24 Months	38	1	2	0	1	22	0	7	0	5
25-36 Months	12	0	0	0	1	4	0	5	0	2
37-60 Months	36	2	0	0	3	19	0	7	0	5
Over 60 Months	50	3	0	0	4	23	0	11	0	9
Mean Sentence	54	57	10	-	39	59	-	56	-	53
Median Sentence	44	59	10	-	42	48	-	46	-	36
CASES INVOLVING PROBATION										
<b>Total Receiving Probation</b>	17	0	1	3	4	1	0	0	0	8
Probation Only	13	0	0	3	2	1	0	0	0	7
Probation and Confinement	4	0	1	0	2	0	0	0	0	1
CASES INVOLVING FINES AND RESTITUTION <sup>7</sup> Total Receiving Fines and										
Restitution	49	5	5	5	14	3	0	1	0	16
Median Dollar Amount	\$9,041	\$2,607	\$49,557	\$14,856	\$14,625	\$2,000	-	-	-	\$1,575



Average Age <sup>3</sup>	Mean	Median
TOTAL	34	33
Male	34	33
Female	33	31
<b>Mode of Conviction</b> <sup>4</sup>		
TOTAL	5,447	100.0%
Plea	5,403	99.2%
Trial	44	0.8%

Gender.	Race.	and	Ethnicity <sup>1</sup>	

	ТОТ	AL	Ma	le	Female		
TOTAL	5,439	100.0%	4,796	88.2%	643	11.8%	
White	285	5.2%	214	75.1%	71	24.9%	
Black	85	1.6%	70	82.4%	15	17.6%	
Hispanic	4,628	85.1%	4,192	90.6%	436	9.4%	
Other	441	8.1%	320	72.6%	121	27.4%	

TOTAL	5,391	100.0%
	,	
Sentenced Within Guideline Range	2,350	43.6%
Upward Departure from Guideline Range	56	1.0%
Upward Departure with Booker/18 U.S.C. § 3553	6	0.1%
Above Guideline Range with Booker/18 U.S.C. § 3553	146	2.7%
All Remaining Cases Above Guideline Range	5	0.1%
§5K1.1 Substantial Assistance Departure	108	2.0%
§5K3.1 Early Disposition Program Departure	1,983	36.8%
Other Government-Sponsored Below Guideline Range	440	8.2%
Downward Departure from Guideline Range	24	0.4%
Downward Departure with Booker/18 U.S.C. § 3553	10	0.2%
Below Guideline Range with Booker/18 U.S.C. § 3553	258	4.8%
All Remaining Cases Below Guideline Range	5	0.1%

## SENTENCING INFORMATION BY PRIMARY OFFENSE<sup>5</sup>

	TOTAL	Robbery	Larceny	Embezlmnt	Fraud	Drug Trafck	Counterftng	Firearms	Immigratn	All Other
	5,447	13	21	9	147	1,140	4	141	2,637	1,335
CASES INVOLVING PRISON <sup>6</sup>										
<b>Total Receiving Prison</b>	5,140	13	7	5	126	1,043	2	123	2,566	1,255
Prison	5,096	12	7	5	126	1,028	2	122	2,555	1,239
Prison/Community Split	44	1	0	0	0	15	0	1	11	16
Prison Term Ordered										
Up to 12 Months	2,648	0	2	3	100	187	1	23	1,408	924
13-24 Months	1,438	0	4	2	8	431	1	49	855	88
25-36 Months	410	0	0	0	7	188	0	12	161	42
37-60 Months	359	5	0	0	7	164	0	21	95	67
Over 60 Months	188	8	0	0	3	64	0	18	10	85
Mean Sentence	19	89	11	11	12	28	-	56	13	20
Median Sentence	10	65	14	9	3	21	-	21	10	6
CASES INVOLVING PROBATION										
<b>Total Receiving Probation</b>	305	0	14	4	21	96	2	18	71	79
Probation Only	265	0	14	4	21	85	0	18	52	71
Probation and Confinement	40	0	0	0	0	11	2	0	19	8
CASES INVOLVING FINES AND RESTITUTION <sup>7</sup> Total Receiving Fines and										
Restitution	234	10	18	5	43	26	2	12	8	110
Median Dollar Amount	\$5,000	\$4,073	\$3,000	\$20,431	\$168,418	\$1,000	-	\$3,730	\$4,363	\$2,571



Average Age <sup>3</sup>	Mean	Median
TOTAL	38	37
Male	37	37
Female	40	38
Mode of Conviction <sup>4</sup>		
TOTAL	432	100.0%
Plea	422	97.7%
Trial	10	2.3%

Gender, Race, and Ethnic	city
--------------------------	------

	TOT	AL	Ma	ale	Female		
TOTAL	431	100.0%	351	81.4%	80	18.6%	
White	151	35.0%	111	73.5%	40	26.5%	
Black	221	51.3%	186	84.2%	35	15.8%	
Hispanic	56	13.0%	51	91.1%	5	8.9%	
Other	3	0.7%	3	100.0%	0	0.0%	

•		
TOTAL	432	100.0%
Sentenced Within Guideline Range	251	58.1%
Upward Departure from Guideline Range	0	0.0%
Upward Departure with Booker/18 U.S.C. § 3553	0	0.0%
Above Guideline Range with Booker/18 U.S.C. § 3553	16	3.7%
All Remaining Cases Above Guideline Range	0	0.0%
§5K1.1 Substantial Assistance Departure	49	11.3%
§5K3.1 Early Disposition Program Departure	0	0.0%
Other Government-Sponsored Below Guideline Range	20	4.6%
Downward Departure from Guideline Range	2	0.5%
Downward Departure with Booker/18 U.S.C. § 3553	0	0.0%
Below Guideline Range with Booker/18 U.S.C. § 3553	86	19.9%
All Remaining Cases Below Guideline Range	8	1.9%

# SENTENCING INFORMATION BY PRIMARY OFFENSE<sup>5</sup>

	TOTAL	TOTAL Robbery Larceny Embezlmnt Fraud Drug Trafck	Counterftng	Firearms	Immigratn .	All Other				
	432	0	4	2	48	207	3	66	9	93
CASES INVOLVING PRISON <sup>6</sup>										
<b>Total Receiving Prison</b>	364	0	1	0	35	186	2	63	9	68
Prison	361	0	1	0	35	185	1	63	9	67
Prison/Community Split	3	0	0	0	0	1	1	0	0	1
<b>Prison Term Ordered</b>										
Up to 12 Months	46	0	0	0	7	7	0	0	3	29
13-24 Months	43	0	0	0	9	14	0	7	1	12
25-36 Months	36	0	0	0	6	18	0	7	0	5
37-60 Months	84	0	1	0	2	54	2	17	2	6
Over 60 Months	142	0	0	0	6	91	0	30	0	15
Mean Sentence	70	-	-	-	36	82	-	77	22	50
Median Sentence	51	-	-	-	24	60	-	60	11	17
CASES INVOLVING PROBATION										
Total Receiving Probation	68	0	3	2	13	21	1	3	0	25
Probation Only	60	0	3	1	13	18	1	1	0	23
Probation and Confinement	8	0	0	1	0	3	0	2	0	2
CASES INVOLVING FINES AND RESTITUTION <sup>7</sup> Total Receiving Fines and										
Restitution	75	0	3	2	45	4	2	7	0	12
Median Dollar Amount	\$10,000	-	\$30,371	-	\$54,000	\$5,000	-	\$5,369	-	\$7,480



Average Age <sup>3</sup>	Mean	Median
TOTAL	39	37
Male	39	38
Female	37	37
Mode of Conviction <sup>4</sup>		
TOTAL	237	100.0%
Plea	232	97.9%
Trial	5	2.1%

Gender, Rac	e, and Ethn	icity <sup>1</sup>					
	TOT	AL	Ma	ale	Female		
TOTAL	237	100.0%	198	83.5%	39	16.5%	
White	129	54 4%	106	82.2%	23	17.8%	

17.8% Black 45 19.0% 38 84.4% 15.6% 61 52 Hispanic 25.7% 85.2% 14.8% 2 Other 0.8% 100.0% 0.0%

Departure Status<sup>2</sup>

TOTAL	237	100.0%
Sentenced Within Guideline Range	111	46.8%
Upward Departure from Guideline Range	0	0.0%
Upward Departure with Booker/18 U.S.C. § 3553	0	0.0%
Above Guideline Range with Booker/18 U.S.C. § 3553	4	1.7%
All Remaining Cases Above Guideline Range	0	0.0%
§5K1.1 Substantial Assistance Departure	29	12.2%
§5K3.1 Early Disposition Program Departure	1	0.4%
Other Government-Sponsored Below Guideline Range	2	0.8%
Downward Departure from Guideline Range	1	0.4%
Downward Departure with Booker/18 U.S.C. § 3553	0	0.0%
Below Guideline Range with Booker/18 U.S.C. § 3553	88	37.1%
All Remaining Cases Below Guideline Range	1	0.4%

## SENTENCING INFORMATION BY PRIMARY OFFENSE<sup>5</sup>

	TOTAL	Robbery	Larceny	Embezlmnt	Fraud	Drug Trafck	Counterftng	Firearms	Immigratn	All Other
	237	4	3	3	19	88	6	38	19	57
CASES INVOLVING PRISON <sup>6</sup>										
<b>Total Receiving Prison</b>	217	4	1	0	16	88	5	38	19	46
Prison	214	4	1	0	15	88	4	38	19	45
Prison/Community Split	3	0	0	0	1	0	1	0	0	1
Prison Term Ordered										
Up to 12 Months	19	0	0	0	3	0	1	3	9	3
13-24 Months	29	3	1	0	4	3	2	6	6	4
25-36 Months	26	0	0	0	3	10	1	4	2	6
37-60 Months	42	0	0	0	3	20	1	9	1	8
Over 60 Months	100	1	0	0	3	55	0	15	1	25
Mean Sentence	84	38	-	-	38	91	21	68	16	140
Median Sentence	57	20	-	-	26	84	18	52	14	72
CASES INVOLVING PROBATION										
Total Receiving Probation	20	0	2	3	3	0	1	0	0	11
Probation Only	10	0	1	1	0	0	0	0	0	8
Probation and Confinement	10	0	1	2	3	0	1	0	0	3
CASES INVOLVING FINES AND RESTITUTION <sup>7</sup> Total Receiving Fines and										
Restitution	99	3	3	3	18	28	6	9	0	29
Median Dollar Amount	\$2,900	\$2,137	\$51,812	\$56,337	\$83,893	\$2,400	\$555	\$2,500	-	\$3,165



Average Age <sup>3</sup>	Mean	Median
TOTAL	41	40
Male	41	39
Female	43	43
Mode of Conviction <sup>4</sup>		
TOTAL	517	100.0%
Plea	481	93.0%
Trial	36	7.0%

Gender, Race, and Ethnicity <sup>1</sup>	Gender.	Race.	and	Ethnicity <sup>1</sup>
--	---------	-------	-----	------------------------

	TOTAL		Ma	le	Female		
TOTAL	508	100.0%	433	85.2%	75	14.8%	
White	131	25.8%	113	86.3%	18	13.7%	
Black	128	25.2%	107	83.6%	21	16.4%	
Hispanic	176	34.6%	159	90.3%	17	9.7%	
Other	73	14.4%	54	74.0%	19	26.0%	

TOTAL	516	100.0%
Sentenced Within Guideline Range	187	36.2%
Upward Departure from Guideline Range	0	0.0%
Upward Departure with Booker/18 U.S.C. § 3553	0	0.0%
Above Guideline Range with Booker/18 U.S.C. § 3553	9	1.7%
All Remaining Cases Above Guideline Range	0	0.0%
§5K1.1 Substantial Assistance Departure	68	13.2%
§5K3.1 Early Disposition Program Departure	7	1.4%
Other Government-Sponsored Below Guideline Range	49	9.5%
Downward Departure from Guideline Range	4	0.8%
Downward Departure with Booker/18 U.S.C. § 3553	8	1.6%
Below Guideline Range with Booker/18 U.S.C. § 3553	179	34.7%
All Remaining Cases Below Guideline Range	5	1.0%

## SENTENCING INFORMATION BY PRIMARY OFFENSE<sup>5</sup>

	TOTAL	Robbery	Larceny	Embezlmnt	Fraud	Drug Trafck	Counterftng	Firearms	Immigratn	All Other
	517	9	11	3	90	122	3	88	41	150
CASES INVOLVING PRISON <sup>6</sup>										
<b>Total Receiving Prison</b>	415	8	6	3	65	108	3	88	38	96
Prison	389	7	5	1	63	102	2	84	38	87
Prison/Community Split	26	1	1	2	2	6	1	4	0	9
<b>Prison Term Ordered</b>										
Up to 12 Months	54	0	2	0	6	8	1	4	13	20
13-24 Months	88	3	3	0	17	17	0	12	16	20
25-36 Months	49	0	0	1	13	9	1	13	0	12
37-60 Months	83	2	0	0	12	18	0	25	8	18
Over 60 Months	121	3	1	0	11	51	1	30	0	24
Mean Sentence	61	73	20	-	38	76	39	80	20	58
Median Sentence	37	50	14	-	30	60	26	45	15	31
CASES INVOLVING PROBATION										
Total Receiving Probation	102	1	5	0	25	14	0	0	3	54
Probation Only	60	1	3	0	17	10	0	0	1	28
Probation and Confinement	42	0	2	0	8	4	0	0	2	26
CASES INVOLVING FINES AND RESTITUTION <sup>7</sup> Total Passiving Fines and										
Total Receiving Fines and Restitution	186	7	7	3	75	11	2	11	1	69
Median Dollar Amount	\$32,263	\$12,012	\$1,640	-	\$196,295	\$5,000	-	\$2,607	-	\$31,373



Average Age <sup>3</sup>	Mean	Median
TOTAL	39	37
Male	39	37
Female	40	37
Mode of Conviction <sup>4</sup>		
TOTAL	521	100.0%
Plea	493	94.6%
Trial	28	5.4%

Gender, Race, and	d Ethnicity <sup>1</sup>
-------------------	--------------------------

	TOTAL		Ma	le	Female		
TOTAL	518	100.0%	440	84.9%	78	15.1%	
White	155	29.9%	125	80.6%	30	19.4%	
Black	65	12.5%	52	80.0%	13	20.0%	
Hispanic	251	48.5%	225	89.6%	26	10.4%	
Other	47	9.1%	38	80.9%	9	19.1%	

TOTAL	517	100.0%
Sentenced Within Guideline Range	217	42.0%
Upward Departure from Guideline Range	1	0.2%
Upward Departure with Booker/18 U.S.C. § 3553	2	0.4%
Above Guideline Range with Booker/18 U.S.C. § 3553	9	1.7%
All Remaining Cases Above Guideline Range	2	0.4%
§5K1.1 Substantial Assistance Departure	93	18.0%
§5K3.1 Early Disposition Program Departure	21	4.1%
Other Government-Sponsored Below Guideline Range	45	8.7%
Downward Departure from Guideline Range	1	0.2%
Downward Departure with Booker/18 U.S.C. § 3553	5	1.0%
Below Guideline Range with Booker/18 U.S.C. § 3553	119	23.0%
All Remaining Cases Below Guideline Range	2	0.4%

## SENTENCING INFORMATION BY PRIMARY OFFENSE<sup>5</sup>

_	TOTAL	Robbery	Larceny	Embezlmnt	Fraud	Drug Trafck	Counterftng	Firearms	Immigratn	All Other
	521	2	3	2	89	188	11	57	36	133
CASES INVOLVING PRISON <sup>6</sup>										
<b>Total Receiving Prison</b>	455	2	2	1	76	174	8	54	36	102
Prison	435	2	2	1	74	171	7	52	36	90
Prison/Community Split	20	0	0	0	2	3	1	2	0	12
Prison Term Ordered										
Up to 12 Months	42	0	0	0	6	7	0	1	12	16
13-24 Months	75	0	1	1	21	16	1	7	12	16
25-36 Months	55	0	0	0	13	18	3	7	7	7
37-60 Months	103	0	0	0	19	40	2	18	3	21
Over 60 Months	155	2	0	0	13	85	1	18	2	34
Mean Sentence	64	-	-	-	43	76	45	58	23	81
Median Sentence	50	-	-	-	35	63	36	57	20	48
CASES INVOLVING PROBATION										
Total Receiving Probation	66	0	1	1	13	14	3	3	0	31
Probation Only	49	0	1	1	10	10	1	3	0	23
Probation and Confinement	17	0	0	0	3	4	2	0	0	8
CASES INVOLVING FINES AND RESTITUTION <sup>7</sup> Total Receiving Fines and										
Restitution	180	1	3	2	79	31	4	6	1	53
Median Dollar Amount	\$38,037	-	\$22,502	-	\$213,725	\$5,252	\$25,892	\$3,850	-	\$8,308



Average Age <sup>3</sup>	Mean	Median
TOTAL	41	39
Male	41	39
Female	42	39
<b>Mode of Conviction</b> <sup>4</sup>		
TOTAL	1,017	100.0%
D1	947	93.1%
Plea	/ 1 /	75.170

	Gender,	Race,	and	Ethnicity <sup>1</sup>
--	---------	-------	-----	------------------------

	TOTAL		Ma	le	Female		
TOTAL	980	100.0%	858	87.6%	122	12.4%	
White	249	25.4%	212	85.1%	37	14.9%	
Black	159	16.2%	142	89.3%	17	10.7%	
Hispanic	486	49.6%	429	88.3%	57	11.7%	
Other	86	8.8%	75	87.2%	11	12.8%	

TOTAL	1,012	100.0%
Sentenced Within Guideline Range	332	32.8%
Upward Departure from Guideline Range	3	0.3%
Upward Departure with Booker/18 U.S.C. § 3553	1	0.1%
Above Guideline Range with Booker/18 U.S.C. § 3553	6	0.6%
All Remaining Cases Above Guideline Range	4	0.4%
§5K1.1 Substantial Assistance Departure	134	13.2%
§5K3.1 Early Disposition Program Departure	60	5.9%
Other Government-Sponsored Below Guideline Range	184	18.2%
Downward Departure from Guideline Range	28	2.8%
Downward Departure with Booker/18 U.S.C. § 3553	17	1.7%
Below Guideline Range with Booker/18 U.S.C. § 3553	206	20.4%
All Remaining Cases Below Guideline Range	37	3.7%

## SENTENCING INFORMATION BY PRIMARY OFFENSE<sup>5</sup>

	TOTAL	Robbery	Larceny	Embezlmnt	Fraud	Drug Trafck	Counterftng	ng Firearms Immigra	Immigratn	tn All Other
	1,017	9	32	13	240	274	18	102	100	229
CASES INVOLVING PRISON <sup>6</sup>										
<b>Total Receiving Prison</b>	839	9	17	4	202	251	16	96	98	146
Prison	779	8	16	3	174	241	15	93	97	132
Prison/Community Split	60	1	1	1	28	10	1	3	1	14
<b>Prison Term Ordered</b>										
Up to 12 Months	144	0	6	3	51	6	9	1	35	33
13-24 Months	180	1	6	1	49	20	6	24	36	37
25-36 Months	93	1	0	0	31	29	0	10	10	12
37-60 Months	154	4	3	0	45	48	1	24	7	22
Over 60 Months	247	3	1	0	21	144	0	35	6	37
Mean Sentence	57	57	32	10	32	87	12	61	20	72
Median Sentence	36	46	15	6	24	70	8	44	15	29
CASES INVOLVING PROBATION										
<b>Total Receiving Probation</b>	145	0	12	9	37	22	2	6	2	55
Probation Only	100	0	11	8	17	14	1	1	2	46
Probation and Confinement	45	0	1	1	20	8	1	5	0	9
CASES INVOLVING FINES AND RESTITUTION <sup>7</sup> Total Receiving Fines and										
Restitution	410	6	20	11	202	22	6	18	3	122
Median Dollar Amount	\$54,690	\$18,025	\$39,489	\$12,000	\$331,346	\$10,000	\$7,000	\$50,222	-	\$5,250



Average Age <sup>3</sup>	Mean	Median
TOTAL	36	34
Male	36	35
Female	33	32
Mode of Conviction <sup>4</sup>		
TOTAL	2,888	100.0%
Plea	2,830	98.0%
Trial	58	2.0%

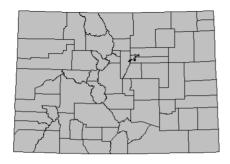
Gender	Race	and	Ethnicity <sup>1</sup>
Genuel.	Nace.	anu	Eumucity

TOTAL			Ma	ıle	Female	
TOTAL	2,867	100.0%	2,340	81.6%	527	18.4%
White	244	8.5%	182	74.6%	62	25.4%
Black	90	3.1%	75	83.3%	15	16.7%
Hispanic	2,471	86.2%	2,036	82.4%	435	17.6%
Other	62	2.2%	47	75.8%	15	24.2%

TOTAL	2,887	100.0%
Sentenced Within Guideline Range	434	15.0%
Upward Departure from Guideline Range	3	0.1%
Upward Departure with Booker/18 U.S.C. § 3553	0	0.0%
Above Guideline Range with Booker/18 U.S.C. § 3553	15	0.5%
All Remaining Cases Above Guideline Range	4	0.1%
§5K1.1 Substantial Assistance Departure	166	5.7%
§5K3.1 Early Disposition Program Departure	1,762	61.0%
Other Government-Sponsored Below Guideline Range	273	9.5%
Downward Departure from Guideline Range	60	2.1%
Downward Departure with Booker/18 U.S.C. § 3553	7	0.2%
Below Guideline Range with Booker/18 U.S.C. § 3553	140	4.8%
All Remaining Cases Below Guideline Range	23	0.8%

## SENTENCING INFORMATION BY PRIMARY OFFENSE<sup>5</sup>

_	TOTAL	Robbery	Larceny	Embezlmnt	Fraud	Drug Trafck	Counterftng	Firearms I	Immigratn	All Other
	2,888	7	11	3	79	1,058	2	31	1,476	221
CASES INVOLVING PRISON <sup>6</sup>										
<b>Total Receiving Prison</b>	2,727	6	4	1	66	1,034	2	28	1,410	176
Prison	2,549	5	4	1	57	959	1	26	1,337	159
Prison/Community Split	178	1	0	0	9	75	1	2	73	17
Prison Term Ordered										
Up to 12 Months	770	1	1	0	24	39	1	4	663	37
13-24 Months	697	1	2	1	17	250	1	8	380	37
25-36 Months	343	1	1	0	8	237	0	4	77	15
37-60 Months	435	2	0	0	3	327	0	6	73	24
Over 60 Months	228	1	0	0	5	170	0	6	4	42
Mean Sentence	28	38	15	-	21	42	-	39	14	45
Median Sentence	21	41	12	-	12	36	-	34	10	30
CASES INVOLVING PROBATION										
Total Receiving Probation	161	1	7	2	13	24	0	3	66	45
Probation Only	121	1	5	1	7	9	0	2	57	39
Probation and Confinement	40	0	2	1	6	15	0	1	9	6
CASES INVOLVING FINES AND RESTITUTION <sup>7</sup> Total Receiving Fines and										
Restitution	220	5	10	2	51	51	1	3	33	64
Median Dollar Amount	\$6,521	\$628	\$118,104	-	\$119,000	\$350	-	\$250	\$1,479	\$10,000



Average Age <sup>3</sup>	Mean	Median
TOTAL	36	34
Male	36	34
Female	36	33
<b>Mode of Conviction</b> <sup>4</sup>		
TOTAL	436	100.0%
Plea	428	98.2%
Trial	8	1.8%

Gender	Race	and	Ethnicity <sup>1</sup>
Genuel,	Nace,	anu	Eumicity

TOTAL		Ma	le	Female		
TOTAL	434	100.0%	387	89.2%	47	10.8%
White	110	25.3%	90	81.8%	20	18.2%
Black	69	15.9%	65	94.2%	4	5.8%
Hispanic	240	55.3%	222	92.5%	18	7.5%
Other	15	3.5%	10	66.7%	5	33.3%

TOTAL	433	100.0%
Sentenced Within Guideline Range	186	43.0%
Upward Departure from Guideline Range	2	0.5%
Upward Departure with Booker/18 U.S.C. § 3553	0	0.0%
Above Guideline Range with Booker/18 U.S.C. § 3553	15	3.5%
All Remaining Cases Above Guideline Range	0	0.0%
§5K1.1 Substantial Assistance Departure	52	12.0%
§5K3.1 Early Disposition Program Departure	19	4.4%
Other Government-Sponsored Below Guideline Range	67	15.5%
Downward Departure from Guideline Range	10	2.3%
Downward Departure with Booker/18 U.S.C. § 3553	6	1.4%
Below Guideline Range with Booker/18 U.S.C. § 3553	76	17.6%
All Remaining Cases Below Guideline Range	0	0.0%

## SENTENCING INFORMATION BY PRIMARY OFFENSE<sup>5</sup>

_	TOTAL	Robbery	Larceny	Embezlmnt	Fraud	Drug Trafck	Counterftng	Firearms	Immigratn	All Other
	436	10	3	2	29	91	1	105	118	77
CASES INVOLVING PRISON <sup>6</sup>										
<b>Total Receiving Prison</b>	394	8	1	0	21	86	0	100	118	60
Prison	374	6	1	0	20	79	0	94	118	56
Prison/Community Split	20	2	0	0	1	7	0	6	0	4
Prison Term Ordered										
Up to 12 Months	96	0	0	0	3	13	0	3	63	14
13-24 Months	88	0	0	0	4	17	0	21	40	6
25-36 Months	54	0	1	0	5	12	0	20	9	7
37-60 Months	67	1	0	0	4	17	0	36	1	8
Over 60 Months	82	7	0	0	5	26	0	20	0	24
Mean Sentence	48	92	-	-	47	62	-	49	12	87
Median Sentence	27	82	-	-	30	40	-	41	11	42
CASES INVOLVING PROBATION										
Total Receiving Probation	41	2	2	2	8	5	1	5	0	16
Probation Only	27	1	2	1	5	3	1	4	0	10
Probation and Confinement	14	1	0	1	3	2	0	1	0	6
CASES INVOLVING FINES AND RESTITUTION <sup>7</sup> Total Receiving Fines and										
Restitution	94	10	3	2	25	7	1	15	1	30
Median Dollar Amount	\$7,300	\$7,153	-	-	\$136,593	\$3,000	-	\$2,000	-	\$3,000



Average Age <sup>3</sup>	Mean	Median
TOTAL	38	36
Male	37	35
Female	42	42
Mode of Conviction <sup>4</sup>		
TOTAL	345	100.0%
Plea	337	97.7%
Trial	8	2.3%

Genuel . Nace. and Edmicity	Gender, Ra	ace, and	Ethnicity <sup>1</sup>	
-----------------------------	------------	----------	------------------------	--

	ТОТ	AL	Ma	le	Female		
TOTAL	344	100.0%	313	91.0%	31	9.0%	
White	97	28.2%	81	83.5%	16	16.5%	
Black	111	32.3%	103	92.8%	8	7.2%	
Hispanic	125	36.3%	119	95.2%	6	4.8%	
Other	11	3.2%	10	90.9%	1	9.1%	

TOTAL	344	100.0%
Sentenced Within Guideline Range	112	32.6%
Upward Departure from Guideline Range	5	1.5%
Upward Departure with <i>Booker</i> /18 U.S.C. § 3553	2	0.6%
Above Guideline Range with <i>Booker</i> /18 U.S.C. § 3553	6	1.7%
All Remaining Cases Above Guideline Range	0	0.0%
§5K1.1 Substantial Assistance Departure	47	13.7%
§5K3.1 Early Disposition Program Departure	1	0.3%
Other Government-Sponsored Below Guideline Range	46	13.4%
Downward Departure from Guideline Range	11	3.2%
Downward Departure with Booker/18 U.S.C. § 3553	5	1.5%
Below Guideline Range with Booker/18 U.S.C. § 3553	109	31.7%
All Remaining Cases Below Guideline Range	0	0.0%

## SENTENCING INFORMATION BY PRIMARY OFFENSE<sup>5</sup>

_	TOTAL	Robbery	Larceny	Embezlmnt	Fraud	Drug Trafck	Counterftng	Firearms	Immigratn	All Other
	345	10	7	1	45	174	2	41	6	59
CASES INVOLVING PRISON <sup>6</sup>										
<b>Total Receiving Prison</b>	309	10	7	0	39	160	2	41	6	44
Prison	292	10	7	0	35	151	2	39	5	43
Prison/Community Split	17	0	0	0	4	9	0	2	1	1
Prison Term Ordered										
Up to 12 Months	36	0	0	0	9	15	0	5	2	5
13-24 Months	62	1	3	0	9	27	2	5	2	13
25-36 Months	46	0	1	0	10	23	0	4	0	8
37-60 Months	63	4	1	0	6	43	0	7	0	2
Over 60 Months	88	4	1	0	4	45	0	18	0	16
Mean Sentence	55	74	41	-	30	52	-	69	13	77
Median Sentence	37	60	27	-	30	43	-	60	14	35
CASES INVOLVING PROBATION										
Total Receiving Probation	36	0	0	1	6	14	0	0	0	15
Probation Only	22	0	0	1	4	7	0	0	0	10
Probation and Confinement	14	0	0	0	2	7	0	0	0	5
CASES INVOLVING FINES AND RESTITUTION <sup>7</sup> Total Receiving Fines and										
Restitution	119	9	7	1	44	23	0	4	0	31
Median Dollar Amount	\$49,335	\$14,934	\$723,586	-	\$317,628	\$10,000	- :	\$3,120,044	-	\$12,340



Average Age <sup>3</sup>	Mean	Median
TOTAL	37	35
Male	37	35
Female	36	37
Mode of Conviction <sup>4</sup>		
TOTAL	84	100.0%
Plea	82	97.6%

Trial

Gender.	Dogo	and	Ethn	ioity,1
Gender.	Kace.	ana	Lum	icity

TOTAL			Ma	ale	Female		
TOTAL	81	100.0%	77	95.1%	4	4.9%	
White	19	23.5%	18	94.7%	1	5.3%	
Black	38	46.9%	36	94.7%	2	5.3%	
Hispanic	23	28.4%	22	95.7%	1	4.3%	
Other	1	1.2%	1	100.0%	0	0.0%	

## Departure Status<sup>2</sup>

TOTAL	84	100.0%
Sentenced Within Guideline Range	25	29.8%
Upward Departure from Guideline Range	1	1.2%
Upward Departure with Booker/18 U.S.C. § 3553	0	0.0%
Above Guideline Range with Booker/18 U.S.C. § 3553	1	1.2%
All Remaining Cases Above Guideline Range	0	0.0%
§5K1.1 Substantial Assistance Departure	12	14.3%
§5K3.1 Early Disposition Program Departure	1	1.2%
Other Government-Sponsored Below Guideline Range	20	23.8%
Downward Departure from Guideline Range	0	0.0%
Downward Departure with Booker/18 U.S.C. § 3553	0	0.0%
Below Guideline Range with Booker/18 U.S.C. § 3553	23	27.4%
All Remaining Cases Below Guideline Range	1	1.2%

# SENTENCING INFORMATION BY PRIMARY OFFENSE<sup>5</sup>

2.4%

	TOTAL	Robbery	Larceny	Embezlmnt	Fraud	Drug Trafck	Counterftng	Firearms	Immigratn	All Other
	84	3	1	0	9	39	0	14	11	7
CASES INVOLVING PRISON <sup>6</sup>										
<b>Total Receiving Prison</b>	81	3	1	0	7	39	0	14	11	6
Prison	78	3	1	0	7	39	0	13	11	4
Prison/Community Split	3	0	0	0	0	0	0	1	0	2
Prison Term Ordered										
Up to 12 Months	7	0	0	0	0	3	0	0	4	0
13-24 Months	18	0	0	0	3	7	0	2	4	2
25-36 Months	13	0	1	0	3	6	0	3	0	0
37-60 Months	18	1	0	0	1	11	0	5	0	0
Over 60 Months	19	2	0	0	0	12	0	2	0	3
Mean Sentence	50	70	-	-	26	53	-	43	11	133
Median Sentence	36	84	-	-	24	42	-	37	11	120
CASES INVOLVING										
PROBATION  Tetal Providing Probation	2	0	0	0	2	Δ	0	0	0	1
Total Receiving Probation	3	0	0	0	2	0	0	0	0	1
Probation Only	3	0	0	0	2	0	0	0	0	1
Probation and Confinement	0	0	0	0	0	0	0	0	0	0
CASES INVOLVING FINES AND RESTITUTION <sup>7</sup> Total Receiving Fines and										
Restitution	15	3	1	0	8	0	0	0	0	3
Median Dollar Amount	\$24,534	\$5,511	-	-	\$175,822	-	-	-	-	\$24,534

### DISTRICT OF COLUMBIA



ian
42
42
41
)%
4%
6%

Gender, Race, and Ethnicity <sup>1</sup>									
	TOTAL		Ma	ale	Female				
TOTAL	232	100.0%	197	84.9%	35	15.1%			
White	47	20.3%	42	89.4%	5	10.69			

Black 145 62.5% 120 82.8% 25 17.2% Hispanic 28 24 4 12.1% 85.7% 14.3% Other 12 5.2% 11 91.7% 8.3%

**Departure Status<sup>2</sup>** 

TOTAL	230	100.0%
Sentenced Within Guideline Range	73	31.7%
Upward Departure from Guideline Range	2	0.9%
Upward Departure with Booker/18 U.S.C. § 3553	1	0.4%
Above Guideline Range with Booker/18 U.S.C. § 3553	1	0.4%
All Remaining Cases Above Guideline Range	0	0.0%
§5K1.1 Substantial Assistance Departure	40	17.4%
§5K3.1 Early Disposition Program Departure	3	1.3%
Other Government-Sponsored Below Guideline Range	50	21.7%
Downward Departure from Guideline Range	6	2.6%
Downward Departure with Booker/18 U.S.C. § 3553	8	3.5%
Below Guideline Range with Booker/18 U.S.C. § 3553	42	18.3%
All Remaining Cases Below Guideline Range	4	1.7%

### SENTENCING INFORMATION BY PRIMARY OFFENSE<sup>5</sup>

	TOTAL	Robbery	Larceny	Embezlmnt	Fraud	Drug Trafck	Counterftng	Firearms	Immigratn	All Other
	232	5	7	2	39	90	0	27	4	58
CASES INVOLVING PRISON <sup>6</sup>										
<b>Total Receiving Prison</b>	189	5	5	0	23	84	0	26	3	43
Prison	174	5	5	0	20	78	0	24	3	39
Prison/Community Split	15	0	0	0	3	6	0	2	0	4
Prison Term Ordered										
Up to 12 Months	30	0	1	0	8	8	0	4	0	9
13-24 Months	36	0	3	0	6	9	0	6	3	9
25-36 Months	18	2	0	0	4	7	0	1	0	4
37-60 Months	49	2	0	0	3	28	0	6	0	10
Over 60 Months	49	1	1	0	2	27	0	8	0	10
Mean Sentence	57	44	22	-	27	67	-	58	13	62
Median Sentence	42	41	12	-	18	56	-	43	12	31
CASES INVOLVING PROBATION										
<b>Total Receiving Probation</b>	43	0	2	2	16	6	0	1	1	15
Probation Only	22	0	2	1	4	5	0	1	1	8
Probation and Confinement	21	0	0	1	12	1	0	0	0	7
CASES INVOLVING FINES AND RESTITUTION <sup>7</sup> Total Receiving Fines and										
Restitution	70	5	7	2	33	1	0	5	1	16
Median Dollar Amount	\$94,325	\$1,734	\$206,250	-	\$256,704	-	-	\$5,744	-	\$15,000



Average Age <sup>3</sup>	Mean	Median
TOTAL	38	35
Male	37	35
Female	38	39
Mode of Conviction <sup>4</sup>		
TOTAL	277	100.0%
Plea	252	91.0%
Trial	25	9.0%

Gender	Race	and	Ethnicity <sup>1</sup>
Genuel.	Nace.	anu	Eumucity

	TOTAL		Ma	ile	Female		
TOTAL	273	100.0%	224	82.1%	49	17.9%	
White	136	49.8%	102	75.0%	34	25.0%	
Black	84	30.8%	76	90.5%	8	9.5%	
Hispanic	52	19.0%	45	86.5%	7	13.5%	
Other	1	0.4%	1	100.0%	0	0.0%	

TOTAL	263	100.0%
Sentenced Within Guideline Range	114	43.3%
Upward Departure from Guideline Range	1	0.4%
Upward Departure with Booker/18 U.S.C. § 3553	0	0.0%
Above Guideline Range with Booker/18 U.S.C. § 3553	6	2.3%
All Remaining Cases Above Guideline Range	1	0.4%
§5K1.1 Substantial Assistance Departure	62	23.6%
§5K3.1 Early Disposition Program Departure	2	0.8%
Other Government-Sponsored Below Guideline Range	3	1.1%
Downward Departure from Guideline Range	0	0.0%
Downward Departure with Booker/18 U.S.C. § 3553	6	2.3%
Below Guideline Range with Booker/18 U.S.C. § 3553	68	25.9%
All Remaining Cases Below Guideline Range	0	0.0%

### SENTENCING INFORMATION BY PRIMARY OFFENSE<sup>5</sup>

	TOTAL	Robbery	Larceny	Embezlmnt	Fraud	Drug Trafck	Counterftng	Firearms	Immigratn	All Other
	277	0	7	3	30	83	0	50	23	81
CASES INVOLVING PRISON <sup>6</sup>										
<b>Total Receiving Prison</b>	231	0	4	1	25	81	0	50	23	47
Prison	223	0	4	1	21	79	0	50	21	47
Prison/Community Split	8	0	0	0	4	2	0	0	2	0
Prison Term Ordered										
Up to 12 Months	34	0	1	1	6	6	0	1	13	6
13-24 Months	38	0	2	0	9	9	0	9	6	3
25-36 Months	25	0	0	0	4	9	0	5	2	5
37-60 Months	35	0	1	0	2	19	0	8	0	5
Over 60 Months	95	0	0	0	4	36	0	27	0	28
Mean Sentence	79	-	24	-	28	86	-	106	11	101
Median Sentence	48	-	15	-	18	60	-	63	8	84
CASES INVOLVING PROBATION										
<b>Total Receiving Probation</b>	36	0	3	2	5	2	0	0	0	24
Probation Only	29	0	2	1	4	1	0	0	0	21
Probation and Confinement	7	0	1	1	1	1	0	0	0	3
CASES INVOLVING FINES AND RESTITUTION <sup>7</sup> Total Receiving Fines and										
Restitution	89	0	6	3	26	4	0	4	0	46
Median Dollar Amount	\$10,023	-	\$24,837	\$10,023	\$339,390	\$2,000	- 9	\$1,499,691	-	\$1,000



Average Age <sup>3</sup>	Mean	Median
TOTAL	38	36
Male	37	35
Female	40	38
Mode of Conviction <sup>4</sup>		
TOTAL	1,520	100.0%
Plea	1,435	94.4%
Trial	85	5.6%

Conder	Race	and	Ethnicity <sup>1</sup>
Genuel,	nace,	anu	Eumicity

	TOTAL		Ma	le	Female		
TOTAL	1,517	100.0%	1,342	88.5%	175	11.5%	
White	330	21.8%	263	79.7%	67	20.3%	
Black	406	26.8%	338	83.3%	68	16.7%	
Hispanic	759	50.0%	725	95.5%	34	4.5%	
Other	22	1.5%	16	72.7%	6	27.3%	

TOTAL	1,520	100.0%
Sentenced Within Guideline Range	786	51.7%
Upward Departure from Guideline Range	1	0.1%
Upward Departure with Booker/18 U.S.C. § 3553	1	0.1%
Above Guideline Range with Booker/18 U.S.C. § 3553	16	1.1%
All Remaining Cases Above Guideline Range	2	0.1%
§5K1.1 Substantial Assistance Departure	255	16.8%
§5K3.1 Early Disposition Program Departure	12	0.8%
Other Government-Sponsored Below Guideline Range	41	2.7%
Downward Departure from Guideline Range	7	0.5%
Downward Departure with Booker/18 U.S.C. § 3553	7	0.5%
Below Guideline Range with Booker/18 U.S.C. § 3553	390	25.7%
All Remaining Cases Below Guideline Range	2	0.1%

# SENTENCING INFORMATION BY PRIMARY OFFENSE<sup>5</sup>

	TOTAL	Robbery	Larceny	Embezlmnt	Fraud	Drug Trafck	Counterftng	Firearms	Immigratn	All Other
	1,520	7	29	16	196	568	21	206	275	202
CASES INVOLVING PRISON <sup>6</sup>										
<b>Total Receiving Prison</b>	1,382	7	17	9	152	561	14	203	261	158
Prison	1,353	7	17	7	139	553	14	199	260	157
Prison/Community Split	29	0	0	2	13	8	0	4	1	1
<b>Prison Term Ordered</b>										
Up to 12 Months	237	0	1	2	27	10	3	3	183	8
13-24 Months	189	1	9	1	37	33	10	21	45	32
25-36 Months	115	1	1	2	22	43	1	22	8	15
37-60 Months	174	1	3	2	26	72	0	43	3	24
Over 60 Months	621	4	3	0	27	394	0	113	3	77
Mean Sentence	83	61	33	29	39	104	16	100	10	151
Median Sentence	60	71	24	30	30	115	16	70	5	60
CASES INVOLVING PROBATION										
<b>Total Receiving Probation</b>	138	0	12	7	44	7	7	3	14	44
Probation Only	101	0	9	6	30	5	2	2	13	34
Probation and Confinement	37	0	3	1	14	2	5	1	1	10
CASES INVOLVING FINES AND RESTITUTION <sup>7</sup> Total Receiving Fines and										
Restitution	346	2	26	15	168	9	15	16	4	91
Median Dollar Amount	\$46,731	-	\$73,209	\$87,619	\$113,491	\$6,500	\$2,240	\$4,391	-	\$20,000



Average Age <sup>3</sup>	Mean	Mediar
TOTAL	38	37
Male	38	36
Female	40	39
Mode of Conviction <sup>4</sup>		
TOTAL	2,365	100.0%
Plea	2,253	95.3%
Trial	112	4.7%

Gender	Race	and	Ethnicity <sup>1</sup>
Genuel.	Nace.	anu	Eumucity

	TOT	TOTAL		le	Female		
TOTAL	2,363	100.0%	2,014	85.2%	349	14.8%	
White	255	10.8%	218	85.5%	37	14.5%	
Black	704	29.8%	594	84.4%	110	15.6%	
Hispanic	1,383	58.5%	1,187	85.8%	196	14.2%	
Other	21	0.9%	15	71.4%	6	28.6%	

TOTAL	2,282	100.0%
Sentenced Within Guideline Range	1,260	55.2%
Upward Departure from Guideline Range	4	0.2%
Upward Departure with Booker/18 U.S.C. § 3553	1	0.0%
Above Guideline Range with Booker/18 U.S.C. § 3553	36	1.6%
All Remaining Cases Above Guideline Range	3	0.1%
§5K1.1 Substantial Assistance Departure	199	8.7%
§5K3.1 Early Disposition Program Departure	2	0.1%
Other Government-Sponsored Below Guideline Range	100	4.4%
Downward Departure from Guideline Range	13	0.6%
Downward Departure with Booker/18 U.S.C. § 3553	15	0.7%
Below Guideline Range with Booker/18 U.S.C. § 3553	632	27.7%
All Remaining Cases Below Guideline Range	17	0.7%

### SENTENCING INFORMATION BY PRIMARY OFFENSE<sup>5</sup>

	TOTAL	Robbery	Larceny	Embezlmnt	Fraud	Drug Trafck	Counterftng	Firearms	Immigratn	All Other
	2,365	42	40	17	606	648	22	202	544	244
CASES INVOLVING PRISON <sup>6</sup>										
<b>Total Receiving Prison</b>	2,211	41	24	8	551	637	17	195	522	216
Prison	2,118	39	21	5	515	616	16	188	519	199
Prison/Community Split	93	2	3	3	36	21	1	7	3	17
Prison Term Ordered										
Up to 12 Months	496	1	6	3	92	23	6	6	326	33
13-24 Months	378	1	9	0	137	98	4	20	74	35
25-36 Months	245	7	5	1	122	45	1	28	26	10
37-60 Months	358	15	1	0	117	132	3	41	14	35
Over 60 Months	607	16	1	2	61	335	1	98	9	84
Mean Sentence	59	68	21	32	36	82	21	119	11	100
Median Sentence	34	54	19	24	28	70	15	63	4	56
CASES INVOLVING PROBATION										
<b>Total Receiving Probation</b>	154	1	16	9	55	11	5	7	22	28
Probation Only	85	0	9	5	27	6	2	3	15	18
Probation and Confinement	69	1	7	4	28	5	3	4	7	10
CASES INVOLVING FINES AND RESTITUTION <sup>7</sup> Total Receiving Fines and										
Restitution	759	26	29	13	474	28	12	43	15	119
Median Dollar Amount	\$86,933	\$2,625	\$63,014	\$11,035	\$250,000	\$5,000	\$9,714	\$5,000	\$2,000	\$58,860



Average Age <sup>3</sup>	Mean	Median
TOTAL	37	36
Male	38	36
Female	35	34
<b>Mode of Conviction</b> <sup>4</sup>		
TOTAL	530	100.0%
Plea	504	95.1%
Trial	26	4.9%

	Gender,	Race,	and	Ethnicity <sup>1</sup>
--	---------	-------	-----	------------------------

	TOTAL		Ma	ile	Female		
TOTAL	524	100.0%	434	82.8%	90	17.2%	
White	105	20.0%	93	88.6%	12	11.4%	
Black	286	54.6%	216	75.5%	70	24.5%	
Hispanic	120	22.9%	112	93.3%	8	6.7%	
Other	13	2.5%	13	100.0%	0	0.0%	

TOTAL	519	100.0%
Sentenced Within Guideline Range	161	31.0%
Upward Departure from Guideline Range	4	0.8%
Upward Departure with Booker/18 U.S.C. § 3553	1	0.2%
Above Guideline Range with Booker/18 U.S.C. § 3553	10	1.9%
All Remaining Cases Above Guideline Range	1	0.2%
§5K1.1 Substantial Assistance Departure	55	10.6%
§5K3.1 Early Disposition Program Departure	0	0.0%
Other Government-Sponsored Below Guideline Range	174	33.5%
Downward Departure from Guideline Range	4	0.8%
Downward Departure with Booker/18 U.S.C. § 3553	5	1.0%
Below Guideline Range with Booker/18 U.S.C. § 3553	104	20.0%
All Remaining Cases Below Guideline Range	0	0.0%

## SENTENCING INFORMATION BY PRIMARY OFFENSE<sup>5</sup>

	TOTAL	Robbery	Larceny	Embezlmnt	Fraud	Drug Trafck	Counterftng	Firearms	Immigratn	All Other
	530	2	13	2	125	121	7	85	76	99
CASES INVOLVING PRISON	i									
<b>Total Receiving Prison</b>	482	2	11	2	108	117	4	83	72	83
Prison	454	2	11	1	96	112	3	80	72	77
Prison/Community Split	28	0	0	1	12	5	1	3	0	6
Prison Term Ordered										
Up to 12 Months	61	0	1	2	20	1	0	2	24	11
13-24 Months	107	0	5	0	26	13	3	12	28	20
25-36 Months	61	1	4	0	14	16	0	9	8	9
37-60 Months	96	1	0	0	31	30	1	16	6	11
Over 60 Months	148	0	1	0	16	56	0	43	2	30
Mean Sentence	60	-	31	-	41	73	27	91	19	77
Median Sentence	38	-	24	-	30	60	17	71	15	37
CASES INVOLVING PROBATION										
<b>Total Receiving Probation</b>	46	0	2	0	17	4	3	2	4	14
Probation Only	23	0	2	0	9	1	0	1	1	9
Probation and Confinement	23	0	0	0	8	3	3	1	3	5
CASES INVOLVING FINES AND RESTITUTION <sup>7</sup> Total Receiving Fines and	150		0	2	00	_		21		24
Restitution	178	1	8	2	99	5	5	21	1	36
Median Dollar Amount	\$126,822	-	\$125,189	-	\$351,027	\$10,250	\$70,894	\$12,307	-	\$8,500



Average Age <sup>3</sup>	Mean	Median
TOTAL	38	36
Male	37	36
Female	40	38
<b>Mode of Conviction</b> <sup>4</sup>		
TOTAL	466	100.0%
Plea	451	96.8%
Trial	15	3.2%

Gender	Race	and	Ethnicity <sup>1</sup>
Genuel,	race,	anu	Elimicity

TOTAL		AL	Ma	ale	Female		
TOTAL	406	100.0%	331	81.5%	75	18.5%	
White	127	31.3%	93	73.2%	34	26.8%	
Black	193	47.5%	159	82.4%	34	17.6%	
Hispanic	84	20.7%	77	91.7%	7	8.3%	
Other	2	0.5%	2	100.0%	0	0.0%	

TOTAL	439	100.0%
Sentenced Within Guideline Range	300	68.3%
Upward Departure from Guideline Range	0	0.0%
Upward Departure with Booker/18 U.S.C. § 3553	0	0.0%
Above Guideline Range with Booker/18 U.S.C. § 3553	5	1.1%
All Remaining Cases Above Guideline Range	0	0.0%
§5K1.1 Substantial Assistance Departure	51	11.6%
§5K3.1 Early Disposition Program Departure	0	0.0%
Other Government-Sponsored Below Guideline Range	24	5.5%
Downward Departure from Guideline Range	2	0.5%
Downward Departure with Booker/18 U.S.C. § 3553	0	0.0%
Below Guideline Range with Booker/18 U.S.C. § 3553	56	12.8%
All Remaining Cases Below Guideline Range	1	0.2%

## SENTENCING INFORMATION BY PRIMARY OFFENSE<sup>5</sup>

	TOTAL	Robbery	Larceny	Embezlmnt	Fraud	Drug Trafck	Drug Trafck Counterftng	Firearms	Firearms Immigratn	All Other
	466	6	17	5	29	130	4	56	53	166
CASES INVOLVING PRISON <sup>6</sup>										
<b>Total Receiving Prison</b>	332	5	5	3	21	117	3	44	53	81
Prison	330	5	5	3	21	115	3	44	53	81
Prison/Community Split	2	0	0	0	0	2	0	0	0	0
Prison Term Ordered										
Up to 12 Months	51	0	2	2	3	6	0	1	21	16
13-24 Months	60	0	1	0	5	19	3	5	4	23
25-36 Months	42	0	0	0	8	14	0	6	2	12
37-60 Months	57	2	2	0	4	23	0	10	0	16
Over 60 Months	90	3	0	1	1	53	0	22	0	10
Mean Sentence	58	112	20	23	30	79	19	88	8	36
Median Sentence	36	105	18	6	30	60	21	62	6	24
CASES INVOLVING PROBATION										
<b>Total Receiving Probation</b>	100	1	11	1	8	13	1	12	0	53
Probation Only	95	1	10	1	8	13	1	11	0	50
Probation and Confinement	5	0	1	0	0	0	0	1	0	3
CASES INVOLVING FINES AND RESTITUTION <sup>7</sup> Total Receiving Fines and										
Restitution	143	4	14	4	24	6	1	18	0	72
Median Dollar Amount	\$1,000	\$4,875	\$750	\$124,760	\$109,143	\$2,000	-	\$6,635	-	\$1,000



Average Age <sup>3</sup>	Mean	Median
TOTAL	35	33
Male	35	34
Female	35	32
<b>Mode of Conviction</b> <sup>4</sup>		
TOTAL	414	100.0%
Plea	405	97.8%
Trial	9	2.2%

Gender, Race, and Ethnicity <sup>1</sup>	
--	--

TOTAL		Ma	ale	Female		
TOTAL	333	100.0%	288	86.5%	45	13.5%
White	85	25.5%	72	84.7%	13	15.3%
Black	214	64.3%	187	87.4%	27	12.6%
Hispanic	30	9.0%	25	83.3%	5	16.7%
Other	4	1.2%	4	100.0%	0	0.0%

TOTAL	413	100.0%
Sentenced Within Guideline Range	319	77.2%
Upward Departure from Guideline Range	2	0.5%
Upward Departure with <i>Booker</i> /18 U.S.C. § 3553	0	0.0%
Above Guideline Range with <i>Booker</i> /18 U.S.C. § 3553	6	1.5%
All Remaining Cases Above Guideline Range	0	0.0%
§5K1.1 Substantial Assistance Departure	37	9.0%
§5K3.1 Early Disposition Program Departure	0	0.0%
Other Government-Sponsored Below Guideline Range	9	2.2%
Downward Departure from Guideline Range	1	0.2%
Downward Departure with Booker/18 U.S.C. § 3553	0	0.0%
Below Guideline Range with Booker/18 U.S.C. § 3553	39	9.4%
All Remaining Cases Below Guideline Range	0	0.0%

## SENTENCING INFORMATION BY PRIMARY OFFENSE<sup>5</sup>

	TOTAL	Robbery	Larceny	Embezlmnt	Fraud	Drug Trafck	Drug Trafck Counterftng	Firearms	Firearms Immigratn	All Other
	414	2	9	2	38	107	4	94	12	146
CASES INVOLVING PRISON <sup>6</sup>										
<b>Total Receiving Prison</b>	301	2	4	2	30	106	4	92	12	49
Prison	299	2	3	2	30	106	4	92	12	48
Prison/Community Split	2	0	1	0	0	0	0	0	0	1
Prison Term Ordered										
Up to 12 Months	38	0	3	2	4	6	1	0	11	11
13-24 Months	37	0	0	0	11	11	2	6	1	6
25-36 Months	37	0	0	0	9	9	1	11	0	7
37-60 Months	74	0	1	0	3	29	0	28	0	13
Over 60 Months	115	2	0	0	3	51	0	47	0	12
Mean Sentence	66	-	18	-	33	79	18	83	5	50
Median Sentence	48	-	6	-	23	60	15	66	4	37
CASES INVOLVING PROBATION										
<b>Total Receiving Probation</b>	58	0	3	0	7	1	0	2	0	45
Probation Only	52	0	3	0	6	1	0	2	0	40
Probation and Confinement	6	0	0	0	1	0	0	0	0	5
CASES INVOLVING FINES AND RESTITUTION <sup>7</sup> Total Receiving Fines and										
Restitution	204	1	6	0	35	22	3	31	0	106
Median Dollar Amount	\$1,000	-	\$503	-	\$90,026	\$1,500	\$1,998	\$1,500	-	\$475



Average Age <sup>3</sup>	Mean	Median
TOTAL	40	39
Male	43	42
Female	34	30
Mode of Conviction <sup>4</sup>		
TOTAL	55	100.0%
Plea	51	92.7%
Trial	4	7.3%

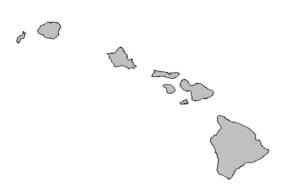
Conder	Race	and	Ethnicity <sup>1</sup>
Genuel,	nace,	anu	Eumicity

TOTAL			Ma	ale	Female		
TOTAL	55	100.0%	36	65.5%	19	34.5%	
White	2	3.6%	2	100.0%	0	0.0%	
Black	0	0.0%	0	-	0	-	
Hispanic	2	3.6%	2	100.0%	0	0.0%	
Other	51	92.7%	32	62.7%	19	37.3%	

TOTAL	55	100.0%
Sentenced Within Guideline Range	22	40.0%
Upward Departure from Guideline Range	0	0.0%
Upward Departure with Booker/18 U.S.C. § 3553	0	0.0%
Above Guideline Range with Booker/18 U.S.C. § 3553	1	1.8%
All Remaining Cases Above Guideline Range	1	1.8%
§5K1.1 Substantial Assistance Departure	23	41.8%
§5K3.1 Early Disposition Program Departure	0	0.0%
Other Government-Sponsored Below Guideline Range	2	3.6%
Downward Departure from Guideline Range	2	3.6%
Downward Departure with Booker/18 U.S.C. § 3553	0	0.0%
Below Guideline Range with Booker/18 U.S.C. § 3553	4	7.3%
All Remaining Cases Below Guideline Range	0	0.0%

## SENTENCING INFORMATION BY PRIMARY OFFENSE<sup>5</sup>

_	TOTAL	Robbery	Larceny	Embezlmnt	Fraud	Drug Trafck	Counterftng	Counterftng Firearms I	Immigratn	All Other
	55	0	3	1	8	26	0	2	1	14
CASES INVOLVING PRISON <sup>6</sup>										
<b>Total Receiving Prison</b>	38	0	0	0	5	26	0	2	1	4
Prison	37	0	0	0	5	25	0	2	1	4
Prison/Community Split	1	0	0	0	0	1	0	0	0	0
Prison Term Ordered										
Up to 12 Months	9	0	0	0	3	4	0	1	0	1
13-24 Months	4	0	0	0	0	2	0	1	0	1
25-36 Months	4	0	0	0	1	2	0	0	0	1
37-60 Months	8	0	0	0	0	8	0	0	0	0
Over 60 Months	11	0	0	0	1	10	0	0	0	0
Mean Sentence	67	-	-	-	32	83	-	-	-	13
Median Sentence	37	-	-	-	12	57	-	-	-	12
CASES INVOLVING										
PROBATION		_	_		_		_	_		
<b>Total Receiving Probation</b>	17	0	3	1	3	0	0	0	0	10
Probation Only	15	0	3	1	2	0	0	0	0	9
Probation and Confinement	2	0	0	0	1	0	0	0	0	1
CASES INVOLVING FINES AND RESTITUTION <sup>7</sup> Total Receiving Fines and										
Restitution	17	0	2	0	6	2	0	0	0	7
Median Dollar Amount	\$7,792	-	-	-	\$18,740	-	-	-	-	\$8,083



Average Age <sup>3</sup>	Mean	Median
TOTAL	40	40
Male	41	39
Female	40	40
<b>Mode of Conviction</b> <sup>4</sup>		
TOTAL	128	100.0%
Plea	123	96.1%
Trial	5	3.9%
Trial	5	3.9%

Gender	Race	and	Ethnicity <sup>1</sup>
Genuel.	Nace.	anu	Eumucity

TOTAL			Ma	ale	Female		
TOTAL	128	100.0%	102	79.7%	26	20.3%	
White	26	20.3%	22	84.6%	4	15.4%	
Black	8	6.3%	8	100.0%	0	0.0%	
Hispanic	18	14.1%	16	88.9%	2	11.1%	
Other	76	59.4%	56	73.7%	20	26.3%	

TOTAL	128	100.0%
Sentenced Within Guideline Range	52	40.6%
Upward Departure from Guideline Range	1	0.8%
Upward Departure with Booker/18 U.S.C. § 3553	0	0.0%
Above Guideline Range with Booker/18 U.S.C. § 3553	2	1.6%
All Remaining Cases Above Guideline Range	0	0.0%
§5K1.1 Substantial Assistance Departure	29	22.7%
§5K3.1 Early Disposition Program Departure	0	0.0%
Other Government-Sponsored Below Guideline Range	0	0.0%
Downward Departure from Guideline Range	0	0.0%
Downward Departure with Booker/18 U.S.C. § 3553	0	0.0%
Below Guideline Range with Booker/18 U.S.C. § 3553	44	34.4%
All Remaining Cases Below Guideline Range	0	0.0%

## SENTENCING INFORMATION BY PRIMARY OFFENSE<sup>5</sup>

	TOTAL	AL Robbery Larceny Embezlmnt Fraud Drug Trafck Counterf	Counterftng	Firearms	Immigratn	All Other				
	128	3	1	2	22	64	8	6	3	19
CASES INVOLVING PRISON <sup>6</sup>										
<b>Total Receiving Prison</b>	115	2	0	1	20	63	7	6	2	14
Prison	111	2	0	1	19	63	6	4	2	14
Prison/Community Split	4	0	0	0	1	0	1	2	0	0
Prison Term Ordered										
Up to 12 Months	13	0	0	0	4	0	3	2	2	2
13-24 Months	22	0	0	1	7	7	3	1	0	3
25-36 Months	10	0	0	0	4	4	0	0	0	2
37-60 Months	21	1	0	0	2	14	1	1	0	2
Over 60 Months	49	1	0	0	3	38	0	2	0	5
Mean Sentence	68	-	-	-	39	94	15	35	-	47
Median Sentence	48	-	-	-	24	80	12	29	-	38
CASES INVOLVING										
PROBATION										
<b>Total Receiving Probation</b>	13	1	1	1	2	1	1	0	1	5
Probation Only	10	1	0	0	2	1	1	0	1	4
Probation and Confinement	3	0	1	1	0	0	0	0	0	1
CASES INVOLVING FINES										
AND RESTITUTION <sup>7</sup>										
Total Receiving Fines and										
Restitution	47	3	1	2	17	0	7	2	1	14
Median Dollar Amount	\$5,495	\$2,500	-	-	\$75,000	-	\$1,110	-	-	\$5,000



Average Age <sup>3</sup>	Mean	Median
TOTAL	37	35
Male	37	35
Female	38	36
<b>Mode of Conviction</b> <sup>4</sup>		
TOTAL	342	100.0%
Plea	332	97.1%
Trial	10	2.9%

Condor	Daga	and	Ethnicity <sup>1</sup>	
Genuer.	race.	anu	Eumicity	

	TOT	AL	Ma	le	Female		
TOTAL	341	100.0%	282	82.7%	59	17.3%	
White	152	44.6%	118	77.6%	34	22.4%	
Black	19	5.6%	15	78.9%	4	21.1%	
Hispanic	138	40.5%	125	90.6%	13	9.4%	
Other	32	9.4%	24	75.0%	8	25.0%	

TOTAL	342	100.0%
Sentenced Within Guideline Range	149	43.6%
Upward Departure from Guideline Range	0	0.0%
Upward Departure with Booker/18 U.S.C. § 3553	2	0.6%
Above Guideline Range with Booker/18 U.S.C. § 3553	1	0.3%
All Remaining Cases Above Guideline Range	1	0.3%
§5K1.1 Substantial Assistance Departure	75	21.9%
§5K3.1 Early Disposition Program Departure	12	3.5%
Other Government-Sponsored Below Guideline Range	12	3.5%
Downward Departure from Guideline Range	5	1.5%
Downward Departure with Booker/18 U.S.C. § 3553	6	1.8%
Below Guideline Range with Booker/18 U.S.C. § 3553	78	22.8%
All Remaining Cases Below Guideline Range	1	0.3%

## SENTENCING INFORMATION BY PRIMARY OFFENSE<sup>5</sup>

_	TOTAL	Robbery	Larceny	Embezlmnt	Fraud	Drug Trafck	Counterftng	Firearms	Immigratn	All Other
	342	1	4	3	45	130	3	43	58	55
CASES INVOLVING PRISON <sup>6</sup>										
<b>Total Receiving Prison</b>	311	1	2	1	34	129	1	41	58	44
Prison	300	1	2	1	32	125	1	37	58	43
Prison/Community Split	11	0	0	0	2	4	0	4	0	1
Prison Term Ordered										
Up to 12 Months	68	0	2	0	10	4	0	7	39	6
13-24 Months	47	0	0	1	7	12	1	10	10	6
25-36 Months	31	0	0	0	3	14	0	6	1	7
37-60 Months	54	0	0	0	9	27	0	11	1	6
Over 60 Months	94	1	0	0	1	70	0	4	0	18
Mean Sentence	61	-	-	-	27	84	-	38	9	102
Median Sentence	37	-	-	-	24	72	-	30	6	51
CASES INVOLVING										
PROBATION			_	_			_	_		
Total Receiving Probation	31	0	2	2	11	1	2	2	0	11
Probation Only	27	0	2	1	10	0	2	2	0	10
Probation and Confinement	4	0	0	1	1	1	0	0	0	1
CASES INVOLVING FINES AND RESTITUTION <sup>7</sup> Total Receiving Fines and										
Restitution	79	1	4	3	33	9	2	4	0	23
Median Dollar Amount	\$6,318	-	\$2,438	\$91,373	\$21,761	\$1,950	-	-	-	\$5,000



Average Age <sup>3</sup>	Mean	Median
TOTAL	42	40
Male	41	39
Female	45	45
Mode of Conviction <sup>4</sup>		
TOTAL	640	100.0%
Plea	579	90.5%
Trial	61	9.5%

Condor	Daga	and	Ethnicity <sup>1</sup>	
Genuer.	race.	anu	Eumicity	

	TOTAL		Ma	le	Female		
TOTAL	639	100.0%	550	86.1%	89	13.9%	
White	194	30.4%	162	83.5%	32	16.5%	
Black	255	39.9%	216	84.7%	39	15.3%	
Hispanic	166	26.0%	153	92.2%	13	7.8%	
Other	24	3.8%	19	79.2%	5	20.8%	

TOTAL	640	100.0%
Sentenced Within Guideline Range	180	28.1%
Upward Departure from Guideline Range	0	0.0%
Upward Departure with Booker/18 U.S.C. § 3553	1	0.2%
Above Guideline Range with Booker/18 U.S.C. § 3553	8	1.3%
All Remaining Cases Above Guideline Range	0	0.0%
§5K1.1 Substantial Assistance Departure	60	9.4%
§5K3.1 Early Disposition Program Departure	0	0.0%
Other Government-Sponsored Below Guideline Range	59	9.2%
Downward Departure from Guideline Range	15	2.3%
Downward Departure with Booker/18 U.S.C. § 3553	23	3.6%
Below Guideline Range with Booker/18 U.S.C. § 3553	281	43.9%
All Remaining Cases Below Guideline Range	13	2.0%

# SENTENCING INFORMATION BY PRIMARY OFFENSE<sup>5</sup>

	TOTAL	Robbery	Larceny	Embezlmnt	Fraud	Drug Trafck	Counterftng	Firearms	Immigratn	All Other
	640	42	19	15	174	139	13	88	42	108
CASES INVOLVING PRISON <sup>6</sup>										
<b>Total Receiving Prison</b>	567	39	15	10	151	139	12	85	40	76
Prison	552	38	12	9	145	139	11	84	40	74
Prison/Community Split	15	1	3	1	6	0	1	1	0	2
Prison Term Ordered										
Up to 12 Months	71	0	6	5	34	2	4	2	5	13
13-24 Months	122	8	4	3	40	20	6	11	20	10
25-36 Months	81	5	4	2	25	16	1	6	8	14
37-60 Months	102	12	1	0	33	27	0	11	7	11
Over 60 Months	188	14	0	0	18	73	0	55	0	28
Mean Sentence	66	52	18	13	32	88	16	87	24	119
Median Sentence	38	57	12	9	27	68	18	78	20	37
CASES INVOLVING PROBATION										
<b>Total Receiving Probation</b>	72	3	4	5	23	0	1	3	2	31
Probation Only	50	2	4	4	17	0	0	1	1	21
Probation and Confinement	22	1	0	1	6	0	1	2	1	10
CASES INVOLVING FINES AND RESTITUTION <sup>7</sup> Total Receiving Fines and										
Restitution	320	35	18	14	150	5	6	18	4	70
Median Dollar Amount	\$120,000	\$3,980	\$137,804	\$113,452	\$398,494	\$25,000	\$13,050	\$9,247	\$45,000	\$30,954



Average Age <sup>3</sup>	Mean	Median
TOTAL	37	35
Male	37	35
Female	39	38
Mode of Conviction <sup>4</sup>		
TOTAL	249	100.0%
Plea	238	95.6%
Trial	11	4.4%

a 1	D		Tal. 1 1
Gender.	Kace.	and	Ethnicity <sup>1</sup>

	TOTAL		Ma	ale	Female		
TOTAL	247	100.0%	214	86.6%	33	13.4%	
White	105	42.5%	84	80.0%	21	20.0%	
Black	98	39.7%	87	88.8%	11	11.2%	
Hispanic	40	16.2%	39	97.5%	1	2.5%	
Other	4	1.6%	4	100.0%	0	0.0%	

TOTAL	246	100.0%
Sentenced Within Guideline Range	101	41.1%
Upward Departure from Guideline Range	0	0.0%
Upward Departure with Booker/18 U.S.C. § 3553	0	0.0%
Above Guideline Range with Booker/18 U.S.C. § 3553	16	6.5%
All Remaining Cases Above Guideline Range	0	0.0%
§5K1.1 Substantial Assistance Departure	32	13.0%
§5K3.1 Early Disposition Program Departure	0	0.0%
Other Government-Sponsored Below Guideline Range	29	11.8%
Downward Departure from Guideline Range	1	0.4%
Downward Departure with Booker/18 U.S.C. § 3553	1	0.4%
Below Guideline Range with Booker/18 U.S.C. § 3553	65	26.4%
All Remaining Cases Below Guideline Range	1	0.4%

# SENTENCING INFORMATION BY PRIMARY OFFENSE<sup>5</sup>

	TOTAL	Robbery	Larceny	Embezlmnt	Fraud	Drug Trafck	Counterftng	Firearms	Immigratn	All Other
	249	2	3	0	27	83	3	62	22	47
CASES INVOLVING PRISON <sup>6</sup>										
<b>Total Receiving Prison</b>	239	2	3	0	22	83	3	62	22	42
Prison	231	2	2	0	17	83	3	61	22	41
Prison/Community Split	8	0	1	0	5	0	0	1	0	1
Prison Term Ordered										
Up to 12 Months	21	0	2	0	5	2	1	1	5	5
13-24 Months	37	0	0	0	6	6	2	6	8	9
25-36 Months	28	0	1	0	6	7	0	5	5	4
37-60 Months	38	0	0	0	3	13	0	17	2	3
Over 60 Months	102	2	0	0	2	46	0	32	0	20
Mean Sentence	84	-	13	-	28	107	13	74	20	130
Median Sentence	57	-	5	-	26	97	15	60	19	60
CASES INVOLVING										
PROBATION		0			-	0	0	0	0	
Total Receiving Probation	9	0	0	0	5	0	0	0	0	4
Probation Only	4	0	0	0	2	0	0	0	0	2
Probation and Confinement	5	0	0	0	3	0	0	0	0	2
CASES INVOLVING FINES AND RESTITUTION <sup>7</sup> Total Receiving Fines and										
Restitution	51	2	3	0	25	0	3	2	0	16
Median Dollar Amount	\$17,609	-	-	-	\$121,210	-	\$1,040	-	-	\$4,603



Average Age <sup>3</sup>	Mean	Median
TOTAL	37	36
Male	37	35
Female	38	38
Mode of Conviction <sup>4</sup>		
TOTAL	266	100.0%
Plea	262	98.5%
Trial	4	1.5%

Gender.	Dogo	and	Ethn	ioity,1
Gender.	Kace.	ana	Lum	icity

TOTAL		AL	Male		Female		
TOTAL	262	100.0%	230	87.8%	32	12.2%	
White	120	45.8%	101	84.2%	19	15.8%	
Black	111	42.4%	99	89.2%	12	10.8%	
Hispanic	29	11.1%	28	96.6%	1	3.4%	
Other	2	0.8%	2	100.0%	0	0.0%	

TOTAL	266	100.0%
Sentenced Within Guideline Range	140	52.6%
Upward Departure from Guideline Range	4	1.5%
Upward Departure with Booker/18 U.S.C. § 3553	0	0.0%
Above Guideline Range with Booker/18 U.S.C. § 3553	4	1.5%
All Remaining Cases Above Guideline Range	0	0.0%
§5K1.1 Substantial Assistance Departure	48	18.0%
§5K3.1 Early Disposition Program Departure	0	0.0%
Other Government-Sponsored Below Guideline Range	19	7.1%
Downward Departure from Guideline Range	4	1.5%
Downward Departure with Booker/18 U.S.C. § 3553	2	0.8%
Below Guideline Range with Booker/18 U.S.C. § 3553	40	15.0%
All Remaining Cases Below Guideline Range	5	1.9%

## SENTENCING INFORMATION BY PRIMARY OFFENSE<sup>5</sup>

_	TOTAL	Robbery	Larceny	Embezlmnt	Fraud	Drug Trafck	Counterftng	Firearms	Immigratn	All Other
	266	4	1	0	37	101	1	56	11	55
CASES INVOLVING PRISON <sup>6</sup>										
<b>Total Receiving Prison</b>	230	4	0	0	21	97	1	51	11	45
Prison	227	4	0	0	19	97	1	50	11	45
Prison/Community Split	3	0	0	0	2	0	0	1	0	0
Prison Term Ordered										
Up to 12 Months	18	0	0	0	1	1	0	0	8	8
13-24 Months	31	0	0	0	7	8	0	6	3	7
25-36 Months	25	1	0	0	5	8	0	8	0	3
37-60 Months	35	0	0	0	3	13	0	11	0	8
Over 60 Months	116	3	0	0	3	67	0	24	0	19
Mean Sentence	94	184	-	-	51	107	-	102	8	89
Median Sentence	70	115	-	-	24	108	-	60	4	42
CASES INVOLVING PROBATION										
<b>Total Receiving Probation</b>	36	0	1	0	16	4	0	5	0	10
Probation Only	25	0	0	0	10	2	0	5	0	8
Probation and Confinement	11	0	1	0	6	2	0	0	0	2
CASES INVOLVING FINES AND RESTITUTION <sup>7</sup> Total Receiving Fines and										
Restitution	202	4	1	0	35	78	1	43	2	38
Median Dollar Amount	\$450	\$1,940	-	-	\$19,939	\$300	-	\$300	-	\$550



Average Age <sup>3</sup>	Mean	Median
TOTAL	35	33
Male	35	33
Female	38	36
Mode of Conviction <sup>4</sup>		
TOTAL	290	100.0%
Plea	276	95.2%
Trial	14	4.8%

Gender.	Race.	and	Ethnicity <sup>1</sup>	

	TOTAL		Ma	le	Female		
TOTAL	281	100.0%	237	84.3%	44	15.7%	
White	95	33.8%	72	75.8%	23	24.2%	
Black	140	49.8%	126	90.0%	14	10.0%	
Hispanic	41	14.6%	36	87.8%	5	12.2%	
Other	5	1.8%	3	60.0%	2	40.0%	

TOTAL	289	100.0%
Sentenced Within Guideline Range	141	48.8%
Upward Departure from Guideline Range	0	0.0%
Upward Departure with Booker/18 U.S.C. § 3553	0	0.0%
Above Guideline Range with Booker/18 U.S.C. § 3553	4	1.4%
All Remaining Cases Above Guideline Range	0	0.0%
§5K1.1 Substantial Assistance Departure	39	13.5%
§5K3.1 Early Disposition Program Departure	0	0.0%
Other Government-Sponsored Below Guideline Range	42	14.5%
Downward Departure from Guideline Range	0	0.0%
Downward Departure with Booker/18 U.S.C. § 3553	0	0.0%
Below Guideline Range with Booker/18 U.S.C. § 3553	61	21.1%
All Remaining Cases Below Guideline Range	2	0.7%

# SENTENCING INFORMATION BY PRIMARY OFFENSE<sup>5</sup>

	TOTAL	Robbery	Larceny	Embezlmnt	Fraud	Drug Trafck	Counterftng	Firearms	Immigratn	All Other
	290	3	10	10	33	62	4	127	6	35
CASES INVOLVING PRISON <sup>6</sup>										
<b>Total Receiving Prison</b>	247	3	2	1	27	53	4	119	6	32
Prison	231	3	2	1	24	52	4	111	6	28
Prison/Community Split	16	0	0	0	3	1	0	8	0	4
Prison Term Ordered										
Up to 12 Months	27	0	0	0	6	3	1	8	2	7
13-24 Months	50	1	2	0	9	9	3	19	2	5
25-36 Months	34	1	0	1	7	3	0	20	1	1
37-60 Months	56	1	0	0	3	17	0	29	1	5
Over 60 Months	78	0	0	0	1	21	0	42	0	14
Mean Sentence	70	35	-	-	24	80	15	76	23	91
Median Sentence	40	30	-	-	22	60	18	47	15	60
CASES INVOLVING PROBATION										
<b>Total Receiving Probation</b>	43	0	8	9	6	9	0	8	0	3
Probation Only	25	0	6	8	3	4	0	3	0	1
Probation and Confinement	18	0	2	1	3	5	0	5	0	2
CASES INVOLVING FINES AND RESTITUTION <sup>7</sup> Total Receiving Fines and										
Restitution	80	3	7	9	28	1	0	16	0	16
Median Dollar Amount	\$20,830	\$13,185	\$15,673	\$17,700	\$96,805	-	-	\$7,523	-	\$10,500



Average Age <sup>3</sup>	Mean	Median
TOTAL	36	35
Male	36	35
Female	36	35
Mode of Conviction <sup>4</sup>		
TOTAL	423	100.0%
Plea	410	96.9%
Trial	13	3.1%

Gender.	Race.	and	Ethnicity <sup>1</sup>	

TOTAL		Ma	ale	Female		
TOTAL	423	100.0%	359	84.9%	64	15.1%
White	197	46.6%	151	76.6%	46	23.4%
Black	135	31.9%	126	93.3%	9	6.7%
Hispanic	88	20.8%	79	89.8%	9	10.2%
Other	3	0.7%	3	100.0%	0	0.0%

TOTAL	423	100.0%
Sentenced Within Guideline Range	179	42.3%
Upward Departure from Guideline Range	1	0.2%
Upward Departure with Booker/18 U.S.C. § 3553	0	0.0%
Above Guideline Range with Booker/18 U.S.C. § 3553	10	2.4%
All Remaining Cases Above Guideline Range	0	0.0%
§5K1.1 Substantial Assistance Departure	85	20.1%
§5K3.1 Early Disposition Program Departure	0	0.0%
Other Government-Sponsored Below Guideline Range	40	9.5%
Downward Departure from Guideline Range	1	0.2%
Downward Departure with Booker/18 U.S.C. § 3553	1	0.2%
Below Guideline Range with Booker/18 U.S.C. § 3553	106	25.1%
All Remaining Cases Below Guideline Range	0	0.0%

# SENTENCING INFORMATION BY PRIMARY OFFENSE<sup>5</sup>

	TOTAL	Robbery	Larceny	Embezlmnt	Fraud	Drug Trafck	Counterftng	Firearms	Immigratn	All Other
	423	5	4	2	64	144	3	84	19	98
CASES INVOLVING PRISON <sup>6</sup>										
<b>Total Receiving Prison</b>	387	5	3	2	44	141	2	81	19	90
Prison	374	5	3	0	40	139	1	80	19	87
Prison/Community Split	13	0	0	2	4	2	1	1	0	3
Prison Term Ordered										
Up to 12 Months	29	0	1	1	10	2	0	2	8	5
13-24 Months	48	0	0	1	10	3	1	13	8	12
25-36 Months	38	0	1	0	7	12	1	5	2	10
37-60 Months	64	2	1	0	7	22	0	15	1	16
Over 60 Months	201	3	0	0	7	100	0	46	0	45
Mean Sentence	93	69	30	-	36	119	-	87	15	108
Median Sentence	70	76	30	-	30	120	-	70	12	69
CASES INVOLVING PROBATION										
<b>Total Receiving Probation</b>	36	0	1	0	20	3	1	3	0	8
Probation Only	21	0	0	0	12	2	1	1	0	5
Probation and Confinement	15	0	1	0	8	1	0	2	0	3
CASES INVOLVING FINES AND RESTITUTION <sup>7</sup> Total Receiving Fines and										
Restitution	241	3	4	2	60	54	3	36	0	79
Median Dollar Amount	\$3,000	\$20,955	\$70,186	-	\$131,237	\$1,000	\$1,670	\$1,000	-	\$3,500

Female



Average Age <sup>3</sup>	Mean	Median
TOTAL	35	33
Male	35	33
Female	36	36
Mode of Conviction <sup>4</sup>		
TOTAL	376	100.0%
Plea	355	94.4%
Trial	21	5.6%

Gender, Rac	e, and Ethni	city			
	TOTA	AL	Ma	le	
TOTAL	255	100.00/	226	06.00/	

TOTAL	375	100.0%	326	86.9%	49	13.1%
White	144	38.4%	119	82.6%	25	17.4%
Black	77	20.5%	69	89.6%	8	10.4%
Hispanic	144	38.4%	130	90.3%	14	9.7%
Other	10	2.7%	8	80.0%	2	20.0%

## Departure Status<sup>2</sup>

<b>-</b>		
TOTAL	376	100.0%
Sentenced Within Guideline Range	213	56.6%
Upward Departure from Guideline Range	14	3.7%
Upward Departure with Booker/18 U.S.C. § 3553	1	0.3%
Above Guideline Range with Booker/18 U.S.C. § 3553	9	2.4%
All Remaining Cases Above Guideline Range	1	0.3%
§5K1.1 Substantial Assistance Departure	66	17.6%
§5K3.1 Early Disposition Program Departure	0	0.0%
Other Government-Sponsored Below Guideline Range	5	1.3%
Downward Departure from Guideline Range	1	0.3%
Downward Departure with Booker/18 U.S.C. § 3553	1	0.3%
Below Guideline Range with Booker/18 U.S.C. § 3553	64	17.0%
All Remaining Cases Below Guideline Range	1	0.3%

## SENTENCING INFORMATION BY PRIMARY OFFENSE<sup>5</sup>

	TOTAL	Robbery	Larceny	Embezlmnt	Fraud	Drug Trafck	Counterftng	Firearms	Immigratn	All Other
	376	4	5	2	35	156	0	57	75	42
CASES INVOLVING PRISON <sup>6</sup>										
<b>Total Receiving Prison</b>	362	4	5	1	31	155	0	54	75	37
Prison	360	4	5	1	31	155	0	54	75	35
Prison/Community Split	2	0	0	0	0	0	0	0	0	2
Prison Term Ordered										
Up to 12 Months	94	0	2	1	16	4	0	2	62	7
13-24 Months	44	1	3	0	3	13	0	6	9	9
25-36 Months	17	0	0	0	6	2	0	6	0	3
37-60 Months	49	0	0	0	4	25	0	17	0	3
Over 60 Months	153	3	0	0	2	110	0	23	1	14
Mean Sentence	75	95	14	-	21	116	-	69	9	98
Median Sentence	48	113	14	-	6	98	-	57	5	35
CASES INVOLVING PROBATION										
<b>Total Receiving Probation</b>	14	0	0	1	4	1	0	3	0	5
Probation Only	12	0	0	1	3	1	0	2	0	5
Probation and Confinement	2	0	0	0	1	0	0	1	0	0
CASES INVOLVING FINES AND RESTITUTION <sup>7</sup> Total Receiving Fines and										
Restitution	41	1	5	2	16	3	0	2	0	12
Median Dollar Amount	\$27,117	-	\$38,218	-	\$108,100	\$10,000	-	-	-	\$10,000



Average Age <sup>3</sup>	Mean	Median
TOTAL	37	35
Male	36	34
Female	40	40
<b>Mode of Conviction</b> <sup>4</sup>		
TOTAL	404	100.0%
Plea	391	96.8%
Trial	13	3.2%

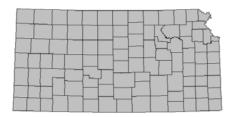
	Gender,	Race,	and	Ethnicity <sup>1</sup>
--	---------	-------	-----	------------------------

	TOTAL		Ma	le	Female		
TOTAL	403	100.0%	355	88.1%	48	11.9%	
White	179	44.4%	141	78.8%	38	21.2%	
Black	85	21.1%	84	98.8%	1	1.2%	
Hispanic	131	32.5%	125	95.4%	6	4.6%	
Other	8	2.0%	5	62.5%	3	37.5%	

TOTAL	404	100.0%
Sentenced Within Guideline Range	171	42.3%
Upward Departure from Guideline Range	0	0.0%
Upward Departure with Booker/18 U.S.C. § 3553	0	0.0%
Above Guideline Range with Booker/18 U.S.C. § 3553	9	2.2%
All Remaining Cases Above Guideline Range	0	0.0%
§5K1.1 Substantial Assistance Departure	40	9.9%
§5K3.1 Early Disposition Program Departure	2	0.5%
Other Government-Sponsored Below Guideline Range	65	16.1%
Downward Departure from Guideline Range	0	0.0%
Downward Departure with Booker/18 U.S.C. § 3553	2	0.5%
Below Guideline Range with Booker/18 U.S.C. § 3553	115	28.5%
All Remaining Cases Below Guideline Range	0	0.0%

# SENTENCING INFORMATION BY PRIMARY OFFENSE<sup>5</sup>

_	TOTAL	Robbery	Larceny	Embezlmnt	Fraud	Drug Trafck	Counterftng	Firearms	Immigratn	All Other
	404	9	3	4	23	160	0	72	58	75
CASES INVOLVING PRISON <sup>6</sup>										
<b>Total Receiving Prison</b>	383	8	2	4	15	156	0	71	56	71
Prison	370	8	2	3	15	152	0	69	56	65
Prison/Community Split	13	0	0	1	0	4	0	2	0	6
Prison Term Ordered										
Up to 12 Months	53	0	0	1	1	7	0	2	36	6
13-24 Months	60	1	0	1	7	15	0	14	12	10
25-36 Months	29	1	2	0	4	7	0	8	2	5
37-60 Months	60	1	0	1	1	24	0	20	2	11
Over 60 Months	174	5	0	1	1	101	0	27	0	39
Mean Sentence	80	69	-	36	25	105	-	63	11	108
Median Sentence	60	71	-	31	18	90	-	51	8	72
CASES INVOLVING PROBATION										
<b>Total Receiving Probation</b>	21	1	1	0	8	4	0	1	2	4
Probation Only	12	0	1	0	5	3	0	1	0	2
Probation and Confinement	9	1	0	0	3	1	0	0	2	2
CASES INVOLVING FINES AND RESTITUTION <sup>7</sup> Total Receiving Fines and										
Restitution	58	8	2	4	16	3	0	3	0	22
Median Dollar Amount	\$13,023	\$2,675	-	\$135,284	\$83,180	-	-	\$5,500	-	\$5,353



Average Age <sup>3</sup>	Mean	Median
TOTAL	37	35
Male	36	34
Female	37	35
Mode of Conviction <sup>4</sup>		
TOTAL	582	100.0%
Plea	569	97.8%
Trial	13	2.2%

	TOTAL		Ma	le	Female		
TOTAL	581	100.0%	482	83.0%	99	17.0%	
White	267	46.0%	203	76.0%	64	24.0%	
Black	125	21.5%	118	94.4%	7	5.6%	
Hispanic	177	30.5%	154	87.0%	23	13.0%	
Other	12	2.1%	7	58.3%	5	41.7%	

TOTAL	566	100.0%
Sentenced Within Guideline Range	223	39.4%
Upward Departure from Guideline Range	1	0.2%
Upward Departure with Booker/18 U.S.C. § 3553	2	0.4%
Above Guideline Range with Booker/18 U.S.C. § 3553	20	3.5%
All Remaining Cases Above Guideline Range	0	0.0%
§5K1.1 Substantial Assistance Departure	74	13.1%
§5K3.1 Early Disposition Program Departure	4	0.7%
Other Government-Sponsored Below Guideline Range	167	29.5%
Downward Departure from Guideline Range	5	0.9%
Downward Departure with Booker/18 U.S.C. § 3553	2	0.4%
Below Guideline Range with Booker/18 U.S.C. § 3553	67	11.8%
All Remaining Cases Below Guideline Range	1	0.2%

## SENTENCING INFORMATION BY PRIMARY OFFENSE<sup>5</sup>

_	TOTAL	Robbery	Larceny	Embezlmnt	Fraud	Drug Trafck	Counterftng	Firearms	Immigratn	All Other
	582	11	19	5	49	133	6	144	56	159
CASES INVOLVING PRISON <sup>6</sup>										
<b>Total Receiving Prison</b>	490	10	11	3	34	129	4	130	54	115
Prison	474	9	11	2	31	126	4	127	54	110
Prison/Community Split	16	1	0	1	3	3	0	3	0	5
Prison Term Ordered										
Up to 12 Months	40	0	5	2	1	1	0	4	15	12
13-24 Months	88	1	3	0	11	8	4	26	13	22
25-36 Months	61	0	0	0	3	12	0	29	4	13
37-60 Months	107	3	1	1	9	28	0	28	3	34
Over 60 Months	143	6	0	0	3	74	0	34	1	25
Mean Sentence	66	75	17	20	39	89	18	68	18	66
Median Sentence	47	67	12	5	28	76	17	37	12	48
CASES INVOLVING PROBATION										
<b>Total Receiving Probation</b>	81	1	4	2	15	4	2	12	2	39
Probation Only	73	0	4	1	13	4	2	12	2	35
Probation and Confinement	8	1	0	1	2	0	0	0	0	4
CASES INVOLVING FINES AND RESTITUTION <sup>7</sup> Total Receiving Fines and										
Restitution	112	4	16	5	28	4	2	13	0	40
Median Dollar Amount	\$4,000	\$3,308	\$10,179	\$185,370	\$70,124	-	-	\$956	-	\$1,375



Mean	Median
40	37
40	37
39	38
360	100.0%
327	90.8%
33	9.2%
	40 40 39 360 327

Gender.	Race.	and	Ethnicity <sup>1</sup>	

	TOT	AL	Ma	ıle	Female		
TOTAL	353	100.0%	287	81.3%	66	18.7%	
White	234	66.3%	179	76.5%	55	23.5%	
Black	68	19.3%	59	86.8%	9	13.2%	
Hispanic	48	13.6%	47	97.9%	1	2.1%	
Other	3	0.8%	2	66.7%	1	33.3%	

TOTAL	360	100.0%
Sentenced Within Guideline Range	193	53.6%
Upward Departure from Guideline Range	5	1.4%
Upward Departure with Booker/18 U.S.C. § 3553	7	1.9%
Above Guideline Range with Booker/18 U.S.C. § 3553	6	1.7%
All Remaining Cases Above Guideline Range	0	0.0%
§5K1.1 Substantial Assistance Departure	57	15.8%
§5K3.1 Early Disposition Program Departure	0	0.0%
Other Government-Sponsored Below Guideline Range	12	3.3%
Downward Departure from Guideline Range	4	1.1%
Downward Departure with Booker/18 U.S.C. § 3553	2	0.6%
Below Guideline Range with Booker/18 U.S.C. § 3553	74	20.6%
All Remaining Cases Below Guideline Range	0	0.0%

## SENTENCING INFORMATION BY PRIMARY OFFENSE<sup>5</sup>

	TOTAL	Robbery	Larceny	Embezlmnt	Fraud	Drug Trafck	Counterftng	Firearms	Immigratn	All Other
	360	1	4	6	55	194	8	36	8	48
CASES INVOLVING PRISON <sup>6</sup>										
<b>Total Receiving Prison</b>	350	1	3	2	51	194	7	36	8	48
Prison	339	1	3	2	46	193	7	34	8	45
Prison/Community Split	11	0	0	0	5	1	0	2	0	3
Prison Term Ordered										
Up to 12 Months	29	0	0	1	9	4	3	2	4	6
13-24 Months	53	0	0	1	12	17	3	3	3	14
25-36 Months	31	0	1	0	8	17	0	2	0	3
37-60 Months	76	1	1	0	14	41	1	14	0	4
Over 60 Months	159	0	1	0	7	114	0	15	1	21
Mean Sentence	88	-	73	-	42	108	17	67	28	97
Median Sentence	60	-	48	-	33	84	15	57	14	45
CASES INVOLVING PROBATION										
<b>Total Receiving Probation</b>	10	0	1	4	4	0	1	0	0	0
Probation Only	7	0	1	2	3	0	1	0	0	0
Probation and Confinement	3	0	0	2	1	0	0	0	0	0
CASES INVOLVING FINES AND RESTITUTION <sup>7</sup> Total Receiving Fines and										
Restitution	106	1	3	6	52	18	6	2	0	18
Median Dollar Amount	\$32,900	=	\$252,777	\$4,948	\$106,174	\$4,190	\$597	=	-	\$78,979



Average Age <sup>3</sup>	Mean	Median
TOTAL	38	37
Male	38	37
Female	38	36
Mode of Conviction <sup>4</sup>		
TOTAL	277	100.0%
Plea	268	96.8%
Trial	9	3.2%

Gender, Race, and Ethnicity <sup>1</sup>
--

	TOT	AL	Ma	ıle	Female		
TOTAL	257	100.0%	217	84.4%	40	15.6%	
White	136	52.9%	107	78.7%	29	21.3%	
Black	70	27.2%	63	90.0%	7	10.0%	
Hispanic	46	17.9%	43	93.5%	3	6.5%	
Other	5	1.9%	4	80.0%	1	20.0%	

TOTAL	277	100.0%
Sentenced Within Guideline Range	132	47.7%
Upward Departure from Guideline Range	2	0.7%
Upward Departure with <i>Booker</i> /18 U.S.C. § 3553	0	0.0%
Above Guideline Range with <i>Booker</i> /18 U.S.C. § 3553	2	0.7%
All Remaining Cases Above Guideline Range	0	0.0%
§5K1.1 Substantial Assistance Departure	69	24.9%
§5K3.1 Early Disposition Program Departure	2	0.7%
Other Government-Sponsored Below Guideline Range	35	12.6%
Downward Departure from Guideline Range	4	1.4%
Downward Departure with Booker/18 U.S.C. § 3553	2	0.7%
Below Guideline Range with Booker/18 U.S.C. § 3553	28	10.1%
All Remaining Cases Below Guideline Range	1	0.4%

## SENTENCING INFORMATION BY PRIMARY OFFENSE<sup>5</sup>

	TOTAL	Robbery	Larceny	Embezlmnt	Fraud	Drug Trafck	Counterftng	Firearms Immigra	Immigratn	tn All Other
	277	1	23	3	33	102	1	38	14	62
CASES INVOLVING PRISON <sup>6</sup>										
<b>Total Receiving Prison</b>	215	1	4	0	25	101	1	36	14	33
Prison	209	1	3	0	24	100	0	35	14	32
Prison/Community Split	6	0	1	0	1	1	1	1	0	1
Prison Term Ordered										
Up to 12 Months	21	0	1	0	6	1	0	1	3	9
13-24 Months	26	0	1	0	9	8	1	2	2	3
25-36 Months	18	0	0	0	6	5	0	3	0	4
37-60 Months	55	1	2	0	3	33	0	12	0	4
Over 60 Months	78	0	0	0	1	49	0	16	0	12
Mean Sentence	69	-	31	-	23	78	-	84	15	78
Median Sentence	51	-	30	-	18	64	-	57	9	41
CASES INVOLVING PROBATION										
<b>Total Receiving Probation</b>	22	0	2	1	7	1	0	2	0	9
Probation Only	18	0	2	1	7	1	0	0	0	7
Probation and Confinement	4	0	0	0	0	0	0	2	0	2
CASES INVOLVING FINES AND RESTITUTION <sup>7</sup> Total Receiving Fines and Restitution	92	1	22	2	20	-	1	2	0	20
		1	22 \$500	9500	29	5	1	2	0	29
Median Dollar Amount	\$1,099	-	\$500	\$500	\$154,500	\$5,500	-	-	-	\$975



Average Age <sup>3</sup>	Mean	Median
TOTAL	39	37
Male	38	36
Female	46	45
Mode of Conviction <sup>4</sup>		
TOTAL	357	100.0%
Plea	334	93.6%
Trial	23	6.4%

Gender.	Race.	and	Ethnicity <sup>1</sup>	

TOTAL			Ma	le	Female		
TOTAL	352	100.0%	282	80.1%	70	19.9%	
White	71	20.2%	51	71.8%	20	28.2%	
Black	192	54.5%	155	80.7%	37	19.3%	
Hispanic	81	23.0%	70	86.4%	11	13.6%	
Other	8	2.3%	6	75.0%	2	25.0%	

TOTAL	348	100.0%
Sentenced Within Guideline Range	171	49.1%
Upward Departure from Guideline Range	3	0.9%
Upward Departure with Booker/18 U.S.C. § 3553	0	0.0%
Above Guideline Range with Booker/18 U.S.C. § 3553	8	2.3%
All Remaining Cases Above Guideline Range	2	0.6%
§5K1.1 Substantial Assistance Departure	73	21.0%
§5K3.1 Early Disposition Program Departure	6	1.7%
Other Government-Sponsored Below Guideline Range	22	6.3%
Downward Departure from Guideline Range	5	1.4%
Downward Departure with Booker/18 U.S.C. § 3553	0	0.0%
Below Guideline Range with Booker/18 U.S.C. § 3553	57	16.4%
All Remaining Cases Below Guideline Range	1	0.3%

## SENTENCING INFORMATION BY PRIMARY OFFENSE<sup>5</sup>

	TOTAL	AL Robbery Larceny Embezlmnt Fraud Drug Trafck	Drug Trafck	Counterftng	Firearms	Immigratn	All Other			
	357	6	7	3	61	132	0	34	49	65
CASES INVOLVING PRISON <sup>6</sup>										
<b>Total Receiving Prison</b>	294	6	5	1	38	127	0	32	49	36
Prison	290	6	5	1	37	124	0	32	49	36
Prison/Community Split	4	0	0	0	1	3	0	0	0	0
Prison Term Ordered										
Up to 12 Months	41	0	2	0	5	1	0	4	28	1
13-24 Months	40	0	2	1	8	11	0	4	10	4
25-36 Months	24	1	0	0	5	12	0	1	2	3
37-60 Months	47	1	1	0	7	30	0	4	0	4
Over 60 Months	126	3	0	0	12	69	0	19	0	23
Mean Sentence	94	76	16	-	56	103	-	124	10	191
Median Sentence	60	70	12	-	41	72	-	85	6	97
CASES INVOLVING PROBATION										
<b>Total Receiving Probation</b>	62	0	2	2	23	5	0	2	0	28
Probation Only	50	0	2	1	19	4	0	1	0	23
Probation and Confinement	12	0	0	1	4	1	0	1	0	5
CASES INVOLVING FINES AND RESTITUTION <sup>7</sup> Total Receiving Fines and										
Restitution	133	6	6	3	53	11	0	7	10	37
Median Dollar Amount	\$10,953	\$7,972	\$6,914	-	\$81,569	\$4,500	-	\$14,469	\$5,000	\$4,000



Average Age <sup>3</sup>	Mean	Median
TOTAL	37	37
Male	36	36
Female	44	44
Mode of Conviction <sup>4</sup>		
TOTAL	171	100.0%
Plea	167	97.7%
Trial	4	2.3%

Gender	Race	and	Ethnicity <sup>1</sup>
Genuel.	Nace.	anu	Eumucity

TOTAL			Ma	ale	Female		
TOTAL	171	100.0%	151	88.3%	20	11.7%	
White	61	35.7%	51	83.6%	10	16.4%	
Black	<b>76</b>	44.4%	66	86.8%	10	13.2%	
Hispanic	34	19.9%	34	100.0%	0	0.0%	
Other	0	0.0%	0	-	0	-	

TOTAL	171	100.0%
Sentenced Within Guideline Range	73	42.7%
Upward Departure from Guideline Range	3	1.8%
Upward Departure with Booker/18 U.S.C. § 3553	0	0.0%
Above Guideline Range with Booker/18 U.S.C. § 3553	7	4.1%
All Remaining Cases Above Guideline Range	0	0.0%
§5K1.1 Substantial Assistance Departure	31	18.1%
§5K3.1 Early Disposition Program Departure	1	0.6%
Other Government-Sponsored Below Guideline Range	0	0.0%
Downward Departure from Guideline Range	1	0.6%
Downward Departure with Booker/18 U.S.C. § 3553	1	0.6%
Below Guideline Range with Booker/18 U.S.C. § 3553	54	31.6%
All Remaining Cases Below Guideline Range	0	0.0%

### SENTENCING INFORMATION BY PRIMARY OFFENSE<sup>5</sup>

	TOTAL	Robbery	Larceny	Embezlmnt	Fraud	Drug Trafck	Counterftng	Firearms	Immigratn	All Other
	171	0	2	1	27	59	3	37	22	20
CASES INVOLVING PRISON <sup>6</sup>										
<b>Total Receiving Prison</b>	155	0	0	0	21	57	3	36	22	16
Prison	151	0	0	0	21	55	3	36	22	14
Prison/Community Split	4	0	0	0	0	2	0	0	0	2
Prison Term Ordered										
Up to 12 Months	32	0	0	0	11	3	0	1	15	2
13-24 Months	18	0	0	0	1	8	0	5	2	2
25-36 Months	17	0	0	0	4	3	1	7	0	2
37-60 Months	26	0	0	0	2	14	0	8	0	2
Over 60 Months	49	0	0	0	2	25	0	15	0	7
Mean Sentence	63	-	-	-	24	72	-	75	6	120
Median Sentence	42	-	-	-	12	60	-	48	3	60
CASES INVOLVING PROBATION										
Total Receiving Probation	16	0	2	1	6	2	0	1	0	4
Probation Only	12	0	2	1	5	1	0	0	0	3
Probation and Confinement	4	0	0	0	1	1	0	1	0	1
CASES INVOLVING FINES AND RESTITUTION <sup>7</sup> Total Receiving Fines and										
Restitution	44	0	2	1	23	4	2	4	0	8
Median Dollar Amount	\$89,714	-	-	-	\$191,706	\$15,000	-	-	-	\$14,250



Average Age <sup>3</sup>	Mean	Median
TOTAL	39	36
Male	38	36
Female	43	44
Mode of Conviction <sup>4</sup>		
TOTAL	273	100.0%
Plea	263	96.3%
Trial	10	3.7%

Gender, Race, and Ethnic	icity
--------------------------	-------

	TOTAL			ale	Female		
TOTAL	265	100.0%	222	83.8%	43	16.2%	
White	113	42.6%	95	84.1%	18	15.9%	
Black	114	43.0%	90	78.9%	24	21.1%	
Hispanic	37	14.0%	36	97.3%	1	2.7%	
Other	1	0.4%	1	100.0%	0	0.0%	

TOTAL	254	100.0%
Sentenced Within Guideline Range	143	56.3%
Upward Departure from Guideline Range	1	0.4%
Upward Departure with Booker/18 U.S.C. § 3553	0	0.0%
Above Guideline Range with Booker/18 U.S.C. § 3553	2	0.8%
All Remaining Cases Above Guideline Range	0	0.0%
§5K1.1 Substantial Assistance Departure	36	14.2%
§5K3.1 Early Disposition Program Departure	0	0.0%
Other Government-Sponsored Below Guideline Range	3	1.2%
Downward Departure from Guideline Range	5	2.0%
Downward Departure with Booker/18 U.S.C. § 3553	5	2.0%
Below Guideline Range with Booker/18 U.S.C. § 3553	54	21.3%
All Remaining Cases Below Guideline Range	5	2.0%

## SENTENCING INFORMATION BY PRIMARY OFFENSE<sup>5</sup>

_	TOTAL	Robbery	Larceny	Embezlmnt	Fraud	Drug Trafck	Counterftng	unterftng Firearms	Immigratn	All Other
	273	0	13	7	33	94	2	27	17	80
CASES INVOLVING PRISON <sup>6</sup>										
<b>Total Receiving Prison</b>	222	0	5	1	27	92	1	21	17	58
Prison	220	0	5	1	27	92	1	21	17	56
Prison/Community Split	2	0	0	0	0	0	0	0	0	2
Prison Term Ordered										
Up to 12 Months	32	0	3	1	6	3	0	1	12	6
13-24 Months	41	0	2	0	12	9	1	4	4	9
25-36 Months	16	0	0	0	1	7	0	4	0	4
37-60 Months	47	0	0	0	6	22	0	4	0	15
Over 60 Months	86	0	0	0	2	51	0	8	1	24
Mean Sentence	71	-	13	-	27	87	-	89	14	84
Median Sentence	51	-	9	-	18	70	-	55	6	56
CASES INVOLVING PROBATION										
Total Receiving Probation	48	0	7	5	6	2	1	6	0	21
Probation Only	47	0	7	4	6	2	1	6	0	21
Probation and Confinement	1	0	0	1	0	0	0	0	0	0
Frobation and Commement	1	U	U	1	U	U	U	U	U	U
CASES INVOLVING FINES AND RESTITUTION <sup>7</sup> Total Receiving Fines and										
Restitution	83	0	10	7	29	3	1	5	0	28
Median Dollar Amount	\$10,180	-	\$750	\$525	\$88,916	\$2,000	-	\$3,090	-	\$7,295



Average Age <sup>3</sup>	Mean	Median
TOTAL	38	35
Male	38	35
Female	37	34
<b>Mode of Conviction</b> <sup>4</sup>		
TOTAL	197	100.0%
Plea	184	93.4%
Trial	13	6.6%

Gender.	Dogo	and	Ethn	ioity,1
Gender.	Kace.	ana	Lunn	icity

	TOT	AL	Ma	ıle	Female		
TOTAL	197	100.0%	158	80.2%	39	19.8%	
White	131	66.5%	99	75.6%	32	24.4%	
Black	41	20.8%	37	90.2%	4	9.8%	
Hispanic	21	10.7%	20	95.2%	1	4.8%	
Other	4	2.0%	2	50.0%	2	50.0%	

TOTAL	197	100.0%
Sentenced Within Guideline Range	64	32.5%
Upward Departure from Guideline Range	2	1.0%
Upward Departure with Booker/18 U.S.C. § 3553	0	0.0%
Above Guideline Range with Booker/18 U.S.C. § 3553	1	0.5%
All Remaining Cases Above Guideline Range	0	0.0%
§5K1.1 Substantial Assistance Departure	57	28.9%
§5K3.1 Early Disposition Program Departure	0	0.0%
Other Government-Sponsored Below Guideline Range	18	9.1%
Downward Departure from Guideline Range	2	1.0%
Downward Departure with Booker/18 U.S.C. § 3553	1	0.5%
Below Guideline Range with Booker/18 U.S.C. § 3553	52	26.4%
All Remaining Cases Below Guideline Range	0	0.0%

## SENTENCING INFORMATION BY PRIMARY OFFENSE<sup>5</sup>

_	TOTAL	Robbery	Larceny	Embezlmnt	Fraud	Drug Trafck	Counterftng	Firearms	Immigratn	All Other
	197	3	3	2	22	82	1	45	9	30
CASES INVOLVING PRISON <sup>6</sup>										
<b>Total Receiving Prison</b>	174	3	1	2	18	78	0	40	8	24
Prison	165	3	1	2	18	71	0	38	8	24
Prison/Community Split	9	0	0	0	0	7	0	2	0	0
Prison Term Ordered										
Up to 12 Months	25	0	1	0	5	4	0	3	7	5
13-24 Months	37	0	0	2	8	17	0	4	1	5
25-36 Months	24	1	0	0	0	15	0	7	0	1
37-60 Months	13	1	0	0	2	5	0	3	0	2
Over 60 Months	67	1	0	0	1	36	0	20	0	9
Mean Sentence	59	90	-	-	19	69	-	67	5	59
Median Sentence	36	60	-	-	15	48	-	72	4	36
CASES INVOLVING PROBATION										
Total Receiving Probation	21	0	2	0	4	4	1	5	1	4
Probation Only	21	0	2	0	4	4	1	5	1	4
Probation and Confinement	0	0	0	0	0	0	0	0	0	0
CASES INVOLVING FINES AND RESTITUTION <sup>7</sup> Total Receiving Fines and										
Restitution	50	2	3	2	18	2	1	5	1	16
Median Dollar Amount	\$9,790	-	\$1,230	-	\$26,911	-	-	\$5,835	-	\$6,111



Average Age <sup>3</sup>	Mean	Median
TOTAL	37	35
Male	37	35
Female	39	36
<b>Mode of Conviction</b> <sup>4</sup>		
TOTAL	728	100.0%
Plea	686	94.2%
Trial	42	5.8%

Gender.	Race.	and	Ethnicity <sup>1</sup>	

	ТОТ	AL	Ma	le	Fen	nale
TOTAL	719	100.0%	642	89.3%	77	10.7%
White	117	16.3%	97	82.9%	20	17.1%
Black	471	65.5%	427	90.7%	44	9.3%
Hispanic	118	16.4%	106	89.8%	12	10.2%
Other	13	1.8%	12	92.3%	1	7.7%

TOTAL	698	100.0%
Sentenced Within Guideline Range	239	34.2%
Upward Departure from Guideline Range	4	0.6%
Upward Departure with Booker/18 U.S.C. § 3553	3	0.4%
Above Guideline Range with Booker/18 U.S.C. § 3553	22	3.2%
All Remaining Cases Above Guideline Range	3	0.4%
§5K1.1 Substantial Assistance Departure	128	18.3%
§5K3.1 Early Disposition Program Departure	2	0.3%
Other Government-Sponsored Below Guideline Range	174	24.9%
Downward Departure from Guideline Range	8	1.1%
Downward Departure with Booker/18 U.S.C. § 3553	11	1.6%
Below Guideline Range with Booker/18 U.S.C. § 3553	104	14.9%
All Remaining Cases Below Guideline Range	0	0.0%

# SENTENCING INFORMATION BY PRIMARY OFFENSE<sup>5</sup>

	TOTAL	Robbery	Larceny	Embezlmnt	Fraud	Drug Trafck	Counterftng	Firearms	Immigratn	All Other
	728	6	16	3	109	210	0	138	54	192
CASES INVOLVING PRISON <sup>6</sup>										
<b>Total Receiving Prison</b>	655	6	7	2	99	205	0	135	54	147
Prison	616	5	5	1	87	196	0	131	54	137
Prison/Community Split	39	1	2	1	12	9	0	4	0	10
Prison Term Ordered										
Up to 12 Months	73	0	2	1	15	8	0	6	25	16
13-24 Months	105	0	2	0	25	34	0	16	14	14
25-36 Months	71	0	0	1	20	18	0	20	1	11
37-60 Months	124	0	2	0	22	51	0	31	0	18
Over 60 Months	249	5	0	0	15	87	0	57	0	85
Mean Sentence	78	143	24	-	39	76	-	75	10	130
Median Sentence	48	130	17	-	27	60	-	57	10	86
CASES INVOLVING PROBATION										
<b>Total Receiving Probation</b>	66	0	7	1	10	5	0	3	0	40
Probation Only	45	0	6	1	6	3	0	1	0	28
Probation and Confinement	21	0	1	0	4	2	0	2	0	12
CASES INVOLVING FINES AND RESTITUTION <sup>7</sup> Total Receiving Fines and										
Restitution	233	3	15	3	100	7	0	19	0	86
Median Dollar Amount	\$44,575	\$7,800	\$11,228	\$140,668	\$199,318	-	-	\$916	-	\$7,462



Average Age <sup>3</sup>	Mean	Median
TOTAL	39	37
Male	39	37
Female	38	38
<b>Mode of Conviction</b> <sup>4</sup>		
TOTAL	505	100.0%
Plea	487	96.4%
Trial	18	3.6%

Condor	Daga	and	Ethnicity <sup>1</sup>	
Genuer.	race.	anu	Eumicity	

	TOT	AL	Ma	le	Female		
TOTAL	501	100.0%	441	88.0%	60	12.0%	
White	165	32.9%	143	86.7%	22	13.3%	
Black	103	20.6%	92	89.3%	11	10.7%	
Hispanic	211	42.1%	187	88.6%	24	11.4%	
Other	22	4.4%	19	86.4%	3	13.6%	

TOTAL	504	100.0%
Sentenced Within Guideline Range	157	31.2%
Upward Departure from Guideline Range	4	0.8%
Upward Departure with Booker/18 U.S.C. § 3553	0	0.0%
Above Guideline Range with Booker/18 U.S.C. § 3553	7	1.4%
All Remaining Cases Above Guideline Range	0	0.0%
§5K1.1 Substantial Assistance Departure	45	8.9%
§5K3.1 Early Disposition Program Departure	7	1.4%
Other Government-Sponsored Below Guideline Range	148	29.4%
Downward Departure from Guideline Range	9	1.8%
Downward Departure with Booker/18 U.S.C. § 3553	2	0.4%
Below Guideline Range with Booker/18 U.S.C. § 3553	123	24.4%
All Remaining Cases Below Guideline Range	2	0.4%

# SENTENCING INFORMATION BY PRIMARY OFFENSE<sup>5</sup>

_	TOTAL	Robbery	Larceny	Embezlmnt	Fraud	Drug Trafck	Counterftng	Firearms	Immigratn	All Other
	505	6	1	8	78	185	2	45	81	99
CASES INVOLVING PRISON <sup>6</sup>										
<b>Total Receiving Prison</b>	444	6	1	6	60	174	2	44	78	73
Prison	395	6	1	5	52	157	1	34	78	61
Prison/Community Split	49	0	0	1	8	17	1	10	0	12
Prison Term Ordered										
Up to 12 Months	68	0	1	2	9	14	1	4	29	8
13-24 Months	104	0	0	3	23	39	1	10	14	14
25-36 Months	51	0	0	1	11	26	0	6	3	4
37-60 Months	64	5	0	0	4	35	0	7	5	8
Over 60 Months	103	1	0	0	5	51	0	15	1	30
Mean Sentence	48	56	-	16	26	55	-	64	16	69
Median Sentence	30	52	-	15	23	37	-	40	11	55
CASES INVOLVING PROBATION										
<b>Total Receiving Probation</b>	61	0	0	2	18	11	0	1	3	26
Probation Only	40	0	0	1	10	10	0	1	2	16
Probation and Confinement	21	0	0	1	8	1	0	0	1	10
CASES INVOLVING FINES AND RESTITUTION <sup>7</sup> Total Receiving Fines and										
Restitution	145	5	1	8	64	20	1	0	2	44
Median Dollar Amount	\$60,290	\$5,273	-	\$226,246	\$174,843	\$7,500	-	-	-	\$25,000



Mean	Median
38	36
37	35
44	44
864	100.0%
826	95.6%
38	4.4%
	38 37 44 864 826

Condor	Dago	and	Ethnicity <sup>1</sup>
Genaer,	Kace,	anu	Elimicity

	TOT	AL	Ma	le	Female		
TOTAL	861	100.0%	766	89.0%	95	11.0%	
White	220	25.6%	187	85.0%	33	15.0%	
Black	434	50.4%	390	89.9%	44	10.1%	
Hispanic	173	20.1%	158	91.3%	15	8.7%	
Other	34	3.9%	31	91.2%	3	8.8%	

TOTAL	859	100.0%
Sentenced Within Guideline Range	329	38.3%
Upward Departure from Guideline Range	1	0.1%
Upward Departure with Booker/18 U.S.C. § 3553	0	0.0%
Above Guideline Range with Booker/18 U.S.C. § 3553	9	1.0%
All Remaining Cases Above Guideline Range	1	0.1%
§5K1.1 Substantial Assistance Departure	121	14.1%
§5K3.1 Early Disposition Program Departure	1	0.1%
Other Government-Sponsored Below Guideline Range	81	9.4%
Downward Departure from Guideline Range	8	0.9%
Downward Departure with Booker/18 U.S.C. § 3553	15	1.7%
Below Guideline Range with Booker/18 U.S.C. § 3553	293	34.1%
All Remaining Cases Below Guideline Range	0	0.0%

### SENTENCING INFORMATION BY PRIMARY OFFENSE<sup>5</sup>

	TOTAL	Robbery	Larceny	Embezlmnt	Fraud	Drug Trafck	Counterftng	Firearms	Immigratn	All Other
	864	17	12	4	121	179	2	193	131	205
CASES INVOLVING PRISON	i									
<b>Total Receiving Prison</b>	801	17	6	2	100	176	2	187	127	184
Prison	778	17	6	2	95	167	1	182	127	181
Prison/Community Split	23	0	0	0	5	9	1	5	0	3
Prison Term Ordered										
Up to 12 Months	164	0	3	1	21	20	1	10	90	18
13-24 Months	133	2	1	0	28	23	1	36	13	29
25-36 Months	78	0	1	1	12	16	0	27	5	16
37-60 Months	122	4	1	0	15	36	0	48	0	18
Over 60 Months	276	11	0	0	22	80	0	64	0	99
Mean Sentence	71	82	14	-	39	74	-	68	7	129
Median Sentence	38	70	8	-	26	60	-	46	5	72
CASES INVOLVING PROBATION										
<b>Total Receiving Probation</b>	62	0	5	2	21	3	0	6	4	21
Probation Only	47	0	5	2	16	1	0	1	4	18
Probation and Confinement	15	0	0	0	5	2	0	5	0	3
CASES INVOLVING FINES AND RESTITUTION <sup>7</sup> Total Receiving Fines and										
Restitution	254	8	12	4	110	12	2	14	2	90
Median Dollar Amount	\$148,676	\$6,636	\$37,849	\$129,608	\$416,983	\$349,020	-	\$5,000	-	\$58,970



Average Age <sup>3</sup>	Mean	Median
TOTAL	38	35
Male	37	35
Female	40	36
Mode of Conviction <sup>4</sup>		
TOTAL	369	100.0%
Plea	359	97.3%
Trial	10	2.7%

Condor	Daga	and	Ethnicity <sup>1</sup>	
Genuer.	race.	anu	Eumicity	

	TOT	AL	Ma	ale	Female		
TOTAL	369	100.0%	323	87.5%	46	12.5%	
White	103	27.9%	89	86.4%	14	13.6%	
Black	132	35.8%	110	83.3%	22	16.7%	
Hispanic	119	32.2%	109	91.6%	10	8.4%	
Other	15	4.1%	15	100.0%	0	0.0%	

TOTAL	369	100.0%
Sentenced Within Guideline Range	202	54.7%
Upward Departure from Guideline Range	4	1.1%
Upward Departure with Booker/18 U.S.C. § 3553	1	0.3%
Above Guideline Range with Booker/18 U.S.C. § 3553	6	1.6%
All Remaining Cases Above Guideline Range	0	0.0%
§5K1.1 Substantial Assistance Departure	63	17.1%
§5K3.1 Early Disposition Program Departure	0	0.0%
Other Government-Sponsored Below Guideline Range	4	1.1%
Downward Departure from Guideline Range	7	1.9%
Downward Departure with Booker/18 U.S.C. § 3553	9	2.4%
Below Guideline Range with Booker/18 U.S.C. § 3553	73	19.8%
All Remaining Cases Below Guideline Range	0	0.0%

### SENTENCING INFORMATION BY PRIMARY OFFENSE<sup>5</sup>

_	TOTAL	Robbery	Larceny	Embezlmnt	Fraud	Drug Trafck	Counterftng	Firearms	Immigratn	All Other
	369	7	7	2	80	72	2	61	72	66
CASES INVOLVING PRISON <sup>6</sup>										
<b>Total Receiving Prison</b>	333	7	3	0	63	70	1	61	71	57
Prison	319	6	3	0	56	69	1	61	71	52
Prison/Community Split	14	1	0	0	7	1	0	0	0	5
Prison Term Ordered										
Up to 12 Months	81	0	3	0	18	0	1	1	47	11
13-24 Months	66	1	0	0	16	11	0	10	15	13
25-36 Months	26	0	0	0	8	4	0	6	2	6
37-60 Months	56	0	0	0	12	21	0	14	1	8
Over 60 Months	97	6	0	0	8	34	0	30	0	19
Mean Sentence	58	120	9	-	32	84	-	70	10	92
Median Sentence	30	150	12	-	24	60	-	60	6	30
CASES INVOLVING PROBATION										
<b>Total Receiving Probation</b>	32	0	4	0	17	2	0	0	1	8
Probation Only	24	0	3	0	13	2	0	0	1	5
Probation and Confinement	8	0	1	0	4	0	0	0	0	3
CASES INVOLVING FINES AND RESTITUTION <sup>7</sup> Total Receiving Fines and										
Restitution	187	5	7	2	75	24	2	30	2	40
Median Dollar Amount	\$4,789	\$7,318	\$2,315	-	\$86,345	\$1,000	-	\$1,350	-	\$2,000



Average Age <sup>3</sup>	Mean	Median
TOTAL	37	35
Male	37	35
Female	40	37
Mode of Conviction <sup>4</sup>		
TOTAL	413	100.0%
Plea	388	93.9%
Trial	25	6.1%

Gender, Race	, and Ethn	icity					
	TOT	AL	Ma	ale	Female		
TOTAL	413	100.0%	366	88.6%	47	11.4%	
White	136	32.9%	120	88.2%	16	11.8%	
Black	127	30.8%	117	92.1%	10	7.9%	
Hispanic	94	22.8%	86	91.5%	8	8.5%	
Other	56	13.6%	43	76.8%	13	23.2%	

Departure Status <sup>2</sup>		
TOTAL	413	100.0%
Sentenced Within Guideline Range	156	37.8%
Upward Departure from Guideline Range	1	0.2%
Upward Departure with Booker/18 U.S.C. § 3553	0	0.0%
Above Guideline Range with Booker/18 U.S.C. § 3553	3	0.7%
All Remaining Cases Above Guideline Range	0	0.0%
§5K1.1 Substantial Assistance Departure	62	15.0%
§5K3.1 Early Disposition Program Departure	0	0.0%
Other Government-Sponsored Below Guideline Range	27	6.5%
Downward Departure from Guideline Range	3	0.7%
Downward Departure with Booker/18 U.S.C. § 3553	12	2.9%
Below Guideline Range with Booker/18 U.S.C. § 3553	148	35.8%
All Remaining Cases Below Guideline Range	1	0.2%

# SENTENCING INFORMATION BY PRIMARY OFFENSE<sup>5</sup>

	TOTAL	Robbery	Larceny	Embezlmnt	Fraud	Drug Trafck	Counterftng	Firearms	Immigratn	All Other
	413	10	7	4	82	152	0	61	21	76
CASES INVOLVING PRISON <sup>6</sup>										
<b>Total Receiving Prison</b>	382	10	2	0	74	149	0	59	21	67
Prison	365	10	2	0	73	148	0	59	21	52
Prison/Community Split	17	0	0	0	1	1	0	0	0	15
Prison Term Ordered										
Up to 12 Months	22	0	1	0	7	3	0	0	6	5
13-24 Months	51	0	1	0	14	10	0	3	11	12
25-36 Months	25	1	0	0	8	8	0	2	2	4
37-60 Months	80	1	0	0	21	32	0	19	2	5
Over 60 Months	195	8	0	0	20	93	0	35	0	39
Mean Sentence	90	116	-	-	52	97	-	96	18	129
Median Sentence	68	90	-	-	41	84	-	72	17	120
CASES INVOLVING PROBATION										
<b>Total Receiving Probation</b>	31	0	5	4	8	3	0	2	0	9
Probation Only	23	0	2	3	6	2	0	1	0	9
Probation and Confinement	8	0	3	1	2	1	0	1	0	0
CASES INVOLVING FINES AND RESTITUTION <sup>7</sup> Total Receiving Fines and										
Restitution	132	10	7	4	76	1	0	3	0	31
Median Dollar Amount	\$75,061	\$10,932	\$75,061	\$4,719	\$335,976	-	-	\$2,400	-	\$28,305



Average Age <sup>3</sup>	Mean	Median
TOTAL	37	35
Male	37	35
Female	38	33
<b>Mode of Conviction</b> <sup>4</sup>		
TOTAL	158	100.0%
Plea	156	98.7%
Trial	2	1.3%

Gender.	Race.	and	Ethnicity <sup>1</sup>	

	ТОТ	AL	Ma	ale	Fem	nale
TOTAL	158	100.0%	143	90.5%	15	9.5%
White	58	36.7%	49	84.5%	9	15.5%
Black	79	50.0%	73	92.4%	6	7.6%
Hispanic	19	12.0%	19	100.0%	0	0.0%
Other	2	1.3%	2	100.0%	0	0.0%

TOTAL	155	100.0%
Sentenced Within Guideline Range	64	41.3%
Upward Departure from Guideline Range	0	0.0%
Upward Departure with Booker/18 U.S.C. § 3553	0	0.0%
Above Guideline Range with Booker/18 U.S.C. § 3553	7	4.5%
All Remaining Cases Above Guideline Range	0	0.0%
§5K1.1 Substantial Assistance Departure	45	29.0%
§5K3.1 Early Disposition Program Departure	0	0.0%
Other Government-Sponsored Below Guideline Range	11	7.1%
Downward Departure from Guideline Range	0	0.0%
Downward Departure with Booker/18 U.S.C. § 3553	0	0.0%
Below Guideline Range with Booker/18 U.S.C. § 3553	28	18.1%
All Remaining Cases Below Guideline Range	0	0.0%

### SENTENCING INFORMATION BY PRIMARY OFFENSE<sup>5</sup>

	TOTAL	Robbery	Larceny	Embezlmnt	Fraud	Drug Trafck	Counterftng	Firearms	Immigratn	All Other
	158	1	3	1	10	47	4	26	9	57
CASES INVOLVING PRISON <sup>6</sup>										
<b>Total Receiving Prison</b>	132	1	2	0	5	40	2	23	9	50
Prison	124	1	1	0	5	38	2	21	9	47
Prison/Community Split	8	0	1	0	0	2	0	2	0	3
Prison Term Ordered										
Up to 12 Months	19	0	1	0	1	2	1	2	5	7
13-24 Months	33	1	0	0	1	8	0	3	3	17
25-36 Months	18	0	0	0	0	6	0	6	0	6
37-60 Months	25	0	1	0	2	10	1	3	0	8
Over 60 Months	31	0	0	0	1	13	0	8	0	9
Mean Sentence	63	-	-	-	37	76	-	56	10	71
Median Sentence	32	-	-	-	39	57	-	36	12	24
CASES INVOLVING PROBATION										
<b>Total Receiving Probation</b>	26	0	1	1	5	7	2	3	0	7
Probation Only	18	0	1	1	4	6	2	1	0	3
Probation and Confinement	8	0	0	0	1	1	0	2	0	4
CASES INVOLVING FINES AND RESTITUTION <sup>7</sup> Total Receiving Fines and										
Restitution	34	1	3	1	7	0	3	6	0	13
Median Dollar Amount	\$10,528	-	\$9,929	-	\$1,040,571	-	\$7,700	\$1,117	-	\$10,527



Average Age <sup>3</sup>	Mean	Median
TOTAL	39	36
Male	38	36
Female	41	38
Mode of Conviction <sup>4</sup>		
TOTAL	281	100.0%
Plea	269	95.7%
Trial	12	4.3%

Genuel . Nace. and Edmicity	Gender, Ra	ace, and	Ethnicity <sup>1</sup>	
-----------------------------	------------	----------	------------------------	--

	TOTAL		Ma	le	Female		
TOTAL	281	100.0%	232	82.6%	49	17.4%	
White	67	23.8%	56	83.6%	11	16.4%	
Black	136	48.4%	110	80.9%	26	19.1%	
Hispanic	50	17.8%	42	84.0%	8	16.0%	
Other	28	10.0%	24	85.7%	4	14.3%	

TOTAL	278	100.0%
Sentenced Within Guideline Range	213	76.6%
Upward Departure from Guideline Range	3	1.1%
Upward Departure with Booker/18 U.S.C. § 3553	3	1.1%
Above Guideline Range with Booker/18 U.S.C. § 3553	14	5.0%
All Remaining Cases Above Guideline Range	0	0.0%
§5K1.1 Substantial Assistance Departure	15	5.4%
§5K3.1 Early Disposition Program Departure	0	0.0%
Other Government-Sponsored Below Guideline Range	4	1.4%
Downward Departure from Guideline Range	0	0.0%
Downward Departure with Booker/18 U.S.C. § 3553	0	0.0%
Below Guideline Range with Booker/18 U.S.C. § 3553	25	9.0%
All Remaining Cases Below Guideline Range	1	0.4%

### SENTENCING INFORMATION BY PRIMARY OFFENSE<sup>5</sup>

	TOTAL	Robbery	Larceny	Embezlmnt	Fraud	Drug Trafck	Counterftng	Firearms	Immigratn	All Other
	281	4	5	5	40	63	5	41	30	88
CASES INVOLVING PRISON <sup>6</sup>										
<b>Total Receiving Prison</b>	256	4	5	2	35	62	5	41	28	74
Prison	253	4	5	2	33	62	5	41	28	73
Prison/Community Split	3	0	0	0	2	0	0	0	0	1
Prison Term Ordered										
Up to 12 Months	35	0	0	0	3	2	0	1	22	7
13-24 Months	37	0	3	1	12	3	3	6	4	5
25-36 Months	28	0	0	1	2	6	1	5	2	11
37-60 Months	55	2	1	0	4	7	1	11	0	29
Over 60 Months	101	2	1	0	14	44	0	18	0	22
Mean Sentence	89	70	76	-	125	116	26	70	8	98
Median Sentence	60	69	15	-	42	100	21	60	6	60
CASES INVOLVING PROBATION										
<b>Total Receiving Probation</b>	25	0	0	3	5	1	0	0	2	14
Probation Only	17	0	0	2	3	1	0	0	2	9
Probation and Confinement	8	0	0	1	2	0	0	0	0	5
CASES INVOLVING FINES AND RESTITUTION <sup>7</sup> Total Receiving Fines and										
Restitution	241	4	4	5	38	62	5	36	4	83
Median Dollar Amount	\$5,000	\$25,700	\$253,071	\$75,000	\$130,401	\$5,000	\$1,500	\$1,500	\$1,000	\$5,000



Mean	Median
37	35
37	36
37	35
670	100.0%
656	97.9%
14	2.1%
	37 37 37 670 656

Conder	Race	and	Ethnicity <sup>1</sup>
Genuel,	nace,	anu	Eumicity

	TOTAL		Ma	le	Female		
TOTAL	669	100.0%	565	84.5%	104	15.5%	
White	233	34.8%	180	77.3%	53	22.7%	
Black	361	54.0%	322	89.2%	39	10.8%	
Hispanic	68	10.2%	57	83.8%	11	16.2%	
Other	7	1.0%	6	85.7%	1	14.3%	

TOTAL	670	100.0%
Sentenced Within Guideline Range	304	45.4%
Upward Departure from Guideline Range	0	0.0%
Upward Departure with Booker/18 U.S.C. § 3553	4	0.6%
Above Guideline Range with Booker/18 U.S.C. § 3553	15	2.2%
All Remaining Cases Above Guideline Range	0	0.0%
§5K1.1 Substantial Assistance Departure	75	11.2%
§5K3.1 Early Disposition Program Departure	0	0.0%
Other Government-Sponsored Below Guideline Range	76	11.3%
Downward Departure from Guideline Range	2	0.3%
Downward Departure with Booker/18 U.S.C. § 3553	6	0.9%
Below Guideline Range with Booker/18 U.S.C. § 3553	182	27.2%
All Remaining Cases Below Guideline Range	6	0.9%

### SENTENCING INFORMATION BY PRIMARY OFFENSE<sup>5</sup>

	TOTAL	Robbery	Larceny	Embezlmnt	Fraud	Drug Trafck	Counterftng	Firearms	Immigratn	All Other
	670	3	20	4	115	182	10	244	10	82
CASES INVOLVING PRISON <sup>6</sup>										
<b>Total Receiving Prison</b>	588	3	11	2	76	171	9	239	10	67
Prison	578	3	11	2	71	171	9	238	10	63
Prison/Community Split	10	0	0	0	5	0	0	1	0	4
<b>Prison Term Ordered</b>										
Up to 12 Months	51	0	2	0	24	4	5	4	6	6
13-24 Months	115	0	4	1	23	19	4	46	3	15
25-36 Months	89	0	3	1	9	19	0	51	1	5
37-60 Months	151	0	2	0	12	53	0	67	0	17
Over 60 Months	174	3	0	0	7	72	0	70	0	22
Mean Sentence	60	205	24	-	26	71	12	63	12	74
Median Sentence	41	188	24	-	15	57	6	40	7	48
CASES INVOLVING PROBATION										
<b>Total Receiving Probation</b>	82	0	9	2	39	11	1	5	0	15
Probation Only	66	0	9	2	33	8	1	2	0	11
Probation and Confinement	16	0	0	0	6	3	0	3	0	4
CASES INVOLVING FINES AND RESTITUTION <sup>7</sup> Total Receiving Fines and	40-	_			40-					•
Restitution	185	2	17	4	107	3	9	14	0	29
Median Dollar Amount	\$18,944	=	\$95,883	\$205,628	\$27,775	\$12,500	\$4,580	\$3,320	-	\$14,454



Average Age <sup>3</sup>	Mean	Median
TOTAL	38	36
Male	38	36
Female	40	38
<b>Mode of Conviction</b> <sup>4</sup>		
TOTAL	804	100.0%
Plea	789	98.1%
Trial	15	1.9%

Gender, Race, and Ethnicity <sup>1</sup>	Gender,	Race,	and	Ethnicity <sup>1</sup>
--	---------	-------	-----	------------------------

	TOTAL		Ma	le	Female		
TOTAL	804	100.0%	693	86.2%	111	13.8%	
White	459	57.1%	383	83.4%	76	16.6%	
Black	273	34.0%	248	90.8%	25	9.2%	
Hispanic	65	8.1%	57	87.7%	8	12.3%	
Other	7	0.9%	5	71.4%	2	28.6%	

TOTAL	802	100.0%
Sentenced Within Guideline Range	307	38.3%
Upward Departure from Guideline Range	2	0.2%
Upward Departure with Booker/18 U.S.C. § 3553	0	0.0%
Above Guideline Range with Booker/18 U.S.C. § 3553	73	9.1%
All Remaining Cases Above Guideline Range	1	0.1%
§5K1.1 Substantial Assistance Departure	122	15.2%
§5K3.1 Early Disposition Program Departure	0	0.0%
Other Government-Sponsored Below Guideline Range	91	11.3%
Downward Departure from Guideline Range	0	0.0%
Downward Departure with Booker/18 U.S.C. § 3553	5	0.6%
Below Guideline Range with Booker/18 U.S.C. § 3553	199	24.8%
All Remaining Cases Below Guideline Range	2	0.2%

### SENTENCING INFORMATION BY PRIMARY OFFENSE<sup>5</sup>

	TOTAL	Robbery	Larceny	Embezlmnt	Fraud	Drug Trafck	Counterftng	Firearms	Immigratn	All Other
	804	10	8	2	65	292	3	283	9	132
CASES INVOLVING PRISON <sup>6</sup>										
<b>Total Receiving Prison</b>	717	10	1	0	51	272	2	276	7	98
Prison	711	10	1	0	51	271	1	274	7	96
Prison/Community Split	6	0	0	0	0	1	1	2	0	2
Prison Term Ordered										
Up to 12 Months	27	0	1	0	5	7	0	2	4	8
13-24 Months	85	2	0	0	18	15	0	35	2	13
25-36 Months	77	2	0	0	6	25	1	32	1	10
37-60 Months	178	1	0	0	10	59	0	88	0	20
Over 60 Months	348	5	0	0	12	166	1	118	0	46
Mean Sentence	81	94	-	-	44	92	-	71	15	104
Median Sentence	60	69	-	-	30	72	-	60	8	60
CASES INVOLVING PROBATION										
	07	0	7	2	14	20	4	7	2	24
Total Receiving Probation	87	0	7	2		20	1	7	2	34
Probation Only	70	0	5	2	10	16	1	6	2	28
Probation and Confinement	17	0	2	0	4	4	0	1	0	6
CASES INVOLVING FINES AND RESTITUTION <sup>7</sup> Total Receiving Fines and										
Restitution	144	8	7	2	57	10	2	11	0	47
Median Dollar Amount	\$24,473	\$2,269	\$39,155	-	\$143,338	\$811	-	\$1,074	-	\$8,170



Average Age <sup>3</sup>	Mean	Median
TOTAL	39	38
Male	39	37
Female	39	38
Mode of Conviction <sup>4</sup>		
TOTAL	318	100.0%
Plea	303	95.3%
Trial	15	4.7%

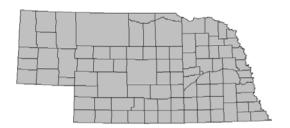
Gender.	Race.	and	Ethnicity <sup>1</sup>	

	TOTAL		Ma	ıle	Female		
TOTAL	316	100.0%	248	78.5%	68	21.5%	
White	195	61.7%	152	77.9%	43	22.1%	
Black	11	3.5%	11	100.0%	0	0.0%	
Hispanic	24	7.6%	21	87.5%	3	12.5%	
Other	86	27.2%	64	74.4%	22	25.6%	

TOTAL	318	100.0%
Sentenced Within Guideline Range	91	28.6%
Upward Departure from Guideline Range	2	0.6%
Upward Departure with Booker/18 U.S.C. § 3553	0	0.0%
Above Guideline Range with Booker/18 U.S.C. § 3553	7	2.2%
All Remaining Cases Above Guideline Range	0	0.0%
§5K1.1 Substantial Assistance Departure	64	20.1%
§5K3.1 Early Disposition Program Departure	0	0.0%
Other Government-Sponsored Below Guideline Range	22	6.9%
Downward Departure from Guideline Range	2	0.6%
Downward Departure with Booker/18 U.S.C. § 3553	2	0.6%
Below Guideline Range with Booker/18 U.S.C. § 3553	126	39.6%
All Remaining Cases Below Guideline Range	2	0.6%

### SENTENCING INFORMATION BY PRIMARY OFFENSE<sup>5</sup>

	TOTAL	Robbery	Larceny	Embezlmnt	Fraud	Drug Trafck	Counterftng	Firearms	Immigratn	All Other
	318	1	6	8	22	124	1	78	4	74
CASES INVOLVING PRISON <sup>6</sup>										
<b>Total Receiving Prison</b>	284	1	3	2	17	118	0	71	4	68
Prison	280	1	3	2	17	117	0	70	4	66
Prison/Community Split	4	0	0	0	0	1	0	1	0	2
Prison Term Ordered										
Up to 12 Months	24	0	0	2	2	4	0	4	2	10
13-24 Months	57	0	2	0	7	16	0	16	1	15
25-36 Months	40	0	0	0	2	6	0	24	0	8
37-60 Months	59	0	1	0	4	32	0	10	0	12
Over 60 Months	99	1	0	0	2	60	0	15	0	21
Mean Sentence	65	-	26	-	33	76	-	59	13	66
Median Sentence	48	-	24	-	24	63	-	30	12	38
CASES INVOLVING PROBATION										
<b>Total Receiving Probation</b>	34	0	3	6	5	6	1	7	0	6
Probation Only	31	0	3	5	3	6	1	7	0	6
Probation and Confinement	3	0	0	1	2	0	0	0	0	0
CASES INVOLVING FINES AND RESTITUTION <sup>7</sup> Total Receiving Fines and										
Restitution	74	1	6	8	21	2	1	6	0	29
Median Dollar Amount	\$17,829	-	\$30,000	\$22,839	\$265,704	-	-	\$7,763	-	\$8,000



Mean	Median
36	35
36	35
36	35
551	100.0%
538	97.6%
13	2.4%
	36 36 36 36 551 538

Gender, Race, and Ethnic	city
--------------------------	------

	TOT	AL	Ma	le	Female		
TOTAL	491	100.0%	400	81.5%	91	18.5%	
White	198	40.3%	146	73.7%	52	26.3%	
Black	53	10.8%	47	88.7%	6	11.3%	
Hispanic	192	39.1%	169	88.0%	23	12.0%	
Other	48	9.8%	38	79.2%	10	20.8%	

TOTAL	551	100.0%
Sentenced Within Guideline Range	278	50.5%
Upward Departure from Guideline Range	1	0.2%
Upward Departure with Booker/18 U.S.C. § 3553	0	0.0%
Above Guideline Range with Booker/18 U.S.C. § 3553	6	1.1%
All Remaining Cases Above Guideline Range	0	0.0%
§5K1.1 Substantial Assistance Departure	17	3.1%
§5K3.1 Early Disposition Program Departure	50	9.1%
Other Government-Sponsored Below Guideline Range	69	12.5%
Downward Departure from Guideline Range	2	0.4%
Downward Departure with Booker/18 U.S.C. § 3553	2	0.4%
Below Guideline Range with Booker/18 U.S.C. § 3553	125	22.7%
All Remaining Cases Below Guideline Range	1	0.2%

# SENTENCING INFORMATION BY PRIMARY OFFENSE<sup>5</sup>

	TOTAL	Robbery	Larceny	Embezlmnt	Fraud	Drug Trafck	Counterftng	Firearms Immigrat	Immigratn	n All Other
	551	3	8	4	26	256	0	54	95	105
CASES INVOLVING PRISON <sup>6</sup>										
<b>Total Receiving Prison</b>	501	3	2	1	21	246	0	51	95	82
Prison	496	3	2	1	21	243	0	51	95	80
Prison/Community Split	5	0	0	0	0	3	0	0	0	2
<b>Prison Term Ordered</b>										
Up to 12 Months	93	0	0	1	11	4	0	4	62	11
13-24 Months	65	1	1	0	2	18	0	13	14	16
25-36 Months	41	0	0	0	0	24	0	5	1	11
37-60 Months	102	1	0	0	0	64	0	9	2	26
Over 60 Months	167	1	1	0	6	128	0	15	1	15
Mean Sentence	60	87	-	-	31	83	-	60	9	49
Median Sentence	48	37	-	-	10	70	-	37	6	37
CASES INVOLVING PROBATION										
<b>Total Receiving Probation</b>	50	0	6	3	5	10	0	3	0	23
Probation Only	43	0	6	3	5	10	0	1	0	18
Probation and Confinement	7	0	0	0	0	0	0	2	0	5
CASES INVOLVING FINES AND RESTITUTION <sup>7</sup> Total Receiving Fines and										
Restitution	61	1	8	4	14	3	0	2	1	28
Median Dollar Amount	\$7,983	-	\$18,666	\$31,778	\$81,214	-	-	-	-	\$1,000



Average Age <sup>3</sup>	Mean	Median
TOTAL	37	36
Male	37	36
Female	38	36
<b>Mode of Conviction</b> <sup>4</sup>		
TOTAL	485	100.0%
Plea	468	96.5%
Trial	17	3.5%

Gender.	Race.	and	Ethnicity <sup>1</sup>	

	TOTAL		Ma	le	Female		
TOTAL	483	100.0%	435	90.1%	48	9.9%	
White	136	28.2%	118	86.8%	18	13.2%	
Black	106	21.9%	102	96.2%	4	3.8%	
Hispanic	210	43.5%	192	91.4%	18	8.6%	
Other	31	6.4%	23	74.2%	8	25.8%	

TOTAL	484	100.0%
Sentenced Within Guideline Range	235	48.6%
Upward Departure from Guideline Range	2	0.4%
Upward Departure with Booker/18 U.S.C. § 3553	0	0.0%
Above Guideline Range with Booker/18 U.S.C. § 3553	11	2.3%
All Remaining Cases Above Guideline Range	0	0.0%
§5K1.1 Substantial Assistance Departure	35	7.2%
§5K3.1 Early Disposition Program Departure	19	3.9%
Other Government-Sponsored Below Guideline Range	90	18.6%
Downward Departure from Guideline Range	3	0.6%
Downward Departure with Booker/18 U.S.C. § 3553	4	0.8%
Below Guideline Range with Booker/18 U.S.C. § 3553	84	17.4%
All Remaining Cases Below Guideline Range	1	0.2%

# SENTENCING INFORMATION BY PRIMARY OFFENSE<sup>5</sup>

	TOTAL	Robbery	Larceny	Embezlmnt	Fraud	Drug Trafck	Counterftng	Firearms	Immigratn	All Other
	485	12	5	3	34	96	4	124	103	104
CASES INVOLVING PRISON <sup>6</sup>										
<b>Total Receiving Prison</b>	446	12	4	2	22	90	4	123	100	89
Prison	431	12	4	2	19	89	3	117	100	85
Prison/Community Split	15	0	0	0	3	1	1	6	0	4
Prison Term Ordered										
Up to 12 Months	77	0	1	0	7	2	0	4	52	11
13-24 Months	93	1	1	1	6	15	3	18	28	20
25-36 Months	45	0	0	1	1	12	0	16	8	7
37-60 Months	74	5	0	0	3	28	1	25	0	12
Over 60 Months	127	6	0	0	3	30	0	55	0	33
Mean Sentence	53	105	-	-	29	56	24	79	12	59
Median Sentence	33	60	-	-	20	51	18	54	10	48
CASES INVOLVING PROBATION										
<b>Total Receiving Probation</b>	39	0	1	1	12	6	0	1	3	15
Probation Only	25	0	0	1	4	4	0	0	3	13
Probation and Confinement	14	0	1	0	8	2	0	1	0	2
CASES INVOLVING FINES AND RESTITUTION <sup>7</sup> Total Receiving Fines and										
Restitution	114	9	4	2	29	1	3	23	2	41
Median Dollar Amount	\$48,063	\$3,434	\$698	-	\$182,819	-	\$48,800	\$5,355	-	\$18,475



Average Age <sup>3</sup>	Mean	Median
TOTAL	37	34
Male	37	35
Female	35	30
<b>Mode of Conviction</b> <sup>4</sup>		
TOTAL	212	100.0%
Plea	207	97.6%
Trial	5	2.4%

	Gender,	Race,	and	Ethnicity <sup>1</sup>
--	---------	-------	-----	------------------------

	TOTAL		Ma	ale	Female		
TOTAL	212	100.0%	187	88.2%	25	11.8%	
White	89	42.0%	78	87.6%	11	12.4%	
Black	28	13.2%	24	85.7%	4	14.3%	
Hispanic	89	42.0%	79	88.8%	10	11.2%	
Other	6	2.8%	6	100.0%	0	0.0%	

TOTAL	212	100.0%
Sentenced Within Guideline Range	93	43.9%
Upward Departure from Guideline Range	0	0.0%
Upward Departure with Booker/18 U.S.C. § 3553	0	0.0%
Above Guideline Range with Booker/18 U.S.C. § 3553	10	4.7%
All Remaining Cases Above Guideline Range	0	0.0%
§5K1.1 Substantial Assistance Departure	25	11.8%
§5K3.1 Early Disposition Program Departure	0	0.0%
Other Government-Sponsored Below Guideline Range	44	20.8%
Downward Departure from Guideline Range	6	2.8%
Downward Departure with Booker/18 U.S.C. § 3553	1	0.5%
Below Guideline Range with Booker/18 U.S.C. § 3553	32	15.1%
All Remaining Cases Below Guideline Range	1	0.5%

# SENTENCING INFORMATION BY PRIMARY OFFENSE<sup>5</sup>

_	TOTAL	Robbery	Larceny	Embezlmnt	Fraud	Drug Trafck	Counterftng	Firearms	Immigratn	All Other
	212	12	3	1	26	62	0	29	39	40
CASES INVOLVING PRISON <sup>6</sup>										
<b>Total Receiving Prison</b>	189	12	1	0	18	60	0	28	37	33
Prison	184	12	1	0	18	58	0	27	37	31
Prison/Community Split	5	0	0	0	0	2	0	1	0	2
Prison Term Ordered										
Up to 12 Months	45	0	1	0	3	2	0	3	28	8
13-24 Months	29	0	0	0	5	9	0	3	4	8
25-36 Months	20	2	0	0	2	6	0	3	1	6
37-60 Months	28	3	0	0	2	14	0	4	0	5
Over 60 Months	50	7	0	0	4	24	0	11	0	4
Mean Sentence	50	65	-	-	37	75	-	61	7	47
Median Sentence	30	63	-	-	25	57	-	57	5	24
CASES INVOLVING PROBATION										
Total Receiving Probation	23	0	2	1	8	2	0	1	2	7
Probation Only	16	0	0	1	6	1	0	1	2	5
Probation and Confinement	7	0	2	0	2	1	0	0	0	2
CASES INVOLVING FINES AND RESTITUTION <sup>7</sup> Total Receiving Fines and										
Restitution	35	12	3	1	9	1	0	1	0	8
Median Dollar Amount	\$6,552	\$2,437	\$3,893	-	\$40,000	-	-	-	-	\$15,000



Average Age <sup>3</sup>	Mean	Median
TOTAL	41	38
Male	40	37
Female	42	42
Mode of Conviction <sup>4</sup>		
TOTAL	594	100.0%
Plea	572	96.3%
Trial	22	3.7%

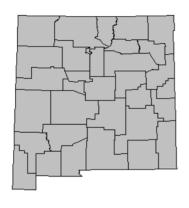
	Gender,	Race,	and	Ethnicity <sup>1</sup>
--	---------	-------	-----	------------------------

	TOTAL		Ma	le	Female		
TOTAL	592	100.0%	525	88.7%	67	11.3%	
White	172	29.1%	144	83.7%	28	16.3%	
Black	149	25.2%	134	89.9%	15	10.1%	
Hispanic	225	38.0%	210	93.3%	15	6.7%	
Other	46	7.8%	37	80.4%	9	19.6%	

TOTAL	589	100.0%
Sentenced Within Guideline Range	220	37.4%
Upward Departure from Guideline Range	0	0.0%
Upward Departure with Booker/18 U.S.C. § 3553	0	0.0%
Above Guideline Range with Booker/18 U.S.C. § 3553	3	0.5%
All Remaining Cases Above Guideline Range	0	0.0%
§5K1.1 Substantial Assistance Departure	140	23.8%
§5K3.1 Early Disposition Program Departure	2	0.3%
Other Government-Sponsored Below Guideline Range	71	12.1%
Downward Departure from Guideline Range	7	1.2%
Downward Departure with Booker/18 U.S.C. § 3553	2	0.3%
Below Guideline Range with Booker/18 U.S.C. § 3553	141	23.9%
All Remaining Cases Below Guideline Range	3	0.5%

# SENTENCING INFORMATION BY PRIMARY OFFENSE<sup>5</sup>

	TOTAL	Robbery	Larceny	Embezlmnt	Fraud	Drug Trafck	Counterftng	Firearms	Immigratn	All Other
	594	10	13	13	129	175	4	70	27	153
CASES INVOLVING PRISON <sup>6</sup>										
<b>Total Receiving Prison</b>	466	9	9	6	81	165	1	65	22	108
Prison	442	9	8	5	75	160	1	61	22	101
Prison/Community Split	24	0	1	1	6	5	0	4	0	7
Prison Term Ordered										
Up to 12 Months	50	0	1	3	16	4	0	4	5	17
13-24 Months	69	0	4	3	18	15	0	1	10	18
25-36 Months	43	0	1	0	11	16	0	6	3	6
37-60 Months	104	5	2	0	22	44	1	12	1	17
Over 60 Months	185	4	0	0	10	81	0	41	2	47
Mean Sentence	70	89	23	10	33	75	-	81	23	100
Median Sentence	51	54	21	7	33	63	-	78	15	60
CASES INVOLVING PROBATION										
Total Receiving Probation	127	1	4	7	48	10	3	5	5	44
Probation Only	93	0	3	5	41	8	1	2	4	29
Probation and Confinement	34	1	1	2	7	2	2	3	1	15
CASES INVOLVING FINES AND RESTITUTION <sup>7</sup> Total Receiving Fines and										
Restitution	245	8	12	13	105	16	3	9	4	75
Median Dollar Amount	\$71,265	\$5,628	\$337,529	\$120,301	\$348,713	\$500	\$5,000	\$750	\$42,300	\$10,000



Average Age <sup>3</sup>	Mean	Median
TOTAL	34	32
Male	34	33
Female	33	32
Mode of Conviction <sup>4</sup>		
TOTAL	3,794	100.0%
Plea	3,772	99.4%
Trial	22	0.6%

Gender.	Dogo	and	Ethn	ioity,1
Gender.	Kace.	ana	Lum	icity

	ТОТ	AL	Ma	le	Fem	nale
TOTAL	3,791	100.0%	3,475	91.7%	316	8.3%
White	168	4.4%	140	83.3%	28	16.7%
Black	47	1.2%	37	78.7%	10	21.3%
Hispanic	3,482	91.8%	3,221	92.5%	261	7.5%
Other	94	2.5%	77	81.9%	17	18.1%

TOTAL	3,785	100.0%
Sentenced Within Guideline Range	2,355	62.2%
Upward Departure from Guideline Range	7	0.2%
Upward Departure with Booker/18 U.S.C. § 3553	1	0.0%
Above Guideline Range with Booker/18 U.S.C. § 3553	6	0.2%
All Remaining Cases Above Guideline Range	3	0.1%
§5K1.1 Substantial Assistance Departure	69	1.8%
§5K3.1 Early Disposition Program Departure	874	23.1%
Other Government-Sponsored Below Guideline Range	204	5.4%
Downward Departure from Guideline Range	20	0.5%
Downward Departure with Booker/18 U.S.C. § 3553	8	0.2%
Below Guideline Range with Booker/18 U.S.C. § 3553	227	6.0%
All Remaining Cases Below Guideline Range	11	0.3%

### SENTENCING INFORMATION BY PRIMARY OFFENSE<sup>5</sup>

	TOTAL	Robbery	Larceny	Embezlmnt	Fraud	Drug Trafck	Counterftng	Firearms	Immigratn	All Other
	3,794	15	7	2	21	588	4	125	2,865	167
CASES INVOLVING PRISON <sup>6</sup>										
<b>Total Receiving Prison</b>	3,721	15	0	2	16	573	4	124	2,847	140
Prison	3,563	11	0	2	12	512	4	99	2,819	104
Prison/Community Split	158	4	0	0	4	61	0	25	28	36
Prison Term Ordered										
Up to 12 Months	2,822	1	0	2	5	177	3	10	2,591	33
13-24 Months	397	1	0	0	7	139	1	22	194	33
25-36 Months	146	4	0	0	4	68	0	19	30	21
37-60 Months	180	6	0	0	0	103	0	33	22	16
Over 60 Months	168	3	0	0	0	86	0	40	3	36
Mean Sentence	13	44	-	-	17	34	7	59	4	73
Median Sentence	2	37	-	-	15	24	4	46	2	30
CASES INVOLVING PROBATION										
<b>Total Receiving Probation</b>	73	0	7	0	5	15	0	1	18	27
Probation Only	55	0	7	0	4	7	0	1	14	22
Probation and Confinement	18	0	0	0	1	8	0	0	4	5
CASES INVOLVING FINES AND RESTITUTION <sup>7</sup> Total Receiving Fines and		_								
Restitution	168	7	6	1	15	53	0	17	9	60
Median Dollar Amount	\$1,000	\$6,576	\$5,441	-	\$89,561	\$500	-	\$1,184	\$9,576	\$3,001



Average Age <sup>3</sup>	Mean	Median
TOTAL	38	35
Male	37	34
Female	42	41
Mode of Conviction <sup>4</sup>		
TOTAL	345	100.0%
Plea	330	95.7%
Trial	15	4.3%

Genuel . Nace. and Edmicity	Gender, Ra	ace, and	Ethnicity <sup>1</sup>	
-----------------------------	------------	----------	------------------------	--

TOTAL			Ma	ıle	Female		
TOTAL	332	100.0%	280	84.3%	52	15.7%	
White	156	47.0%	124	79.5%	32	20.5%	
Black	77	23.2%	67	87.0%	10	13.0%	
Hispanic	83	25.0%	74	89.2%	9	10.8%	
Other	16	4.8%	15	93.8%	1	6.3%	

TOTAL	334	100.0%
Sentenced Within Guideline Range	179	53.6%
Upward Departure from Guideline Range	2	0.6%
Upward Departure with Booker/18 U.S.C. § 3553	1	0.3%
Above Guideline Range with Booker/18 U.S.C. § 3553	3	0.9%
All Remaining Cases Above Guideline Range	0	0.0%
§5K1.1 Substantial Assistance Departure	48	14.4%
§5K3.1 Early Disposition Program Departure	1	0.3%
Other Government-Sponsored Below Guideline Range	9	2.7%
Downward Departure from Guideline Range	3	0.9%
Downward Departure with Booker/18 U.S.C. § 3553	2	0.6%
Below Guideline Range with Booker/18 U.S.C. § 3553	83	24.9%
All Remaining Cases Below Guideline Range	3	0.9%

### SENTENCING INFORMATION BY PRIMARY OFFENSE<sup>5</sup>

	TOTAL	Robbery	Larceny	Embezlmnt	Fraud	Drug Trafck	Counterftng	Firearms	Immigratn	All Other
	345	3	4	1	29	96	0	39	98	75
CASES INVOLVING PRISON <sup>6</sup>										
<b>Total Receiving Prison</b>	299	3	2	1	20	91	0	35	92	55
Prison	281	3	1	1	19	82	0	35	89	51
Prison/Community Split	18	0	1	0	1	9	0	0	3	4
Prison Term Ordered										
Up to 12 Months	85	0	1	1	8	10	0	3	55	7
13-24 Months	35	0	0	0	3	14	0	5	5	8
25-36 Months	17	0	0	0	0	7	0	4	4	2
37-60 Months	48	0	0	0	5	23	0	9	1	10
Over 60 Months	77	3	0	0	3	30	0	14	0	27
Mean Sentence	53	81	-	-	35	69	-	64	7	84
Median Sentence	33	78	-	-	22	51	-	49	3	65
CASES INVOLVING PROBATION										
Total Receiving Probation	41	0	2	0	9	5	0	4	3	18
Probation Only	35	0	2	0	8	3	0	4	3	15
Probation and Confinement	6	0	0	0	1	2	0	0	0	3
CASES INVOLVING FINES AND RESTITUTION <sup>7</sup> Total Receiving Fines and										
Restitution	94	2	2	1	17	18	0	6	11	37
Median Dollar Amount	\$5,000	-	-	-	\$65,823	\$2,000	-	\$6,686	\$3,000	\$3,650



Average Age <sup>3</sup>	Mean	Median
TOTAL	37	35
Male	37	35
Female	39	38
Mode of Conviction <sup>4</sup>		
TOTAL	1,463	100.0%
Plea	1,409	96.3%
Trial	54	3.7%

	TOT	AL	Ma	le	Female		
TOTAL	1,463	100.0%	1,330	90.9%	133	9.1%	
White	233	15.9%	212	91.0%	21	9.0%	
Black	555	37.9%	503	90.6%	52	9.4%	
Hispanic	608	41.6%	563	92.6%	45	7.4%	
Other	67	4.6%	52	77.6%	15	22.4%	

TOTAL	1,463	100.0%
Sentenced Within Guideline Range	361	24.7%
Upward Departure from Guideline Range	1	0.1%
Upward Departure with Booker/18 U.S.C. § 3553	0	0.0%
Above Guideline Range with Booker/18 U.S.C. § 3553	16	1.1%
All Remaining Cases Above Guideline Range	1	0.1%
§5K1.1 Substantial Assistance Departure	223	15.2%
§5K3.1 Early Disposition Program Departure	6	0.4%
Other Government-Sponsored Below Guideline Range	81	5.5%
Downward Departure from Guideline Range	15	1.0%
Downward Departure with Booker/18 U.S.C. § 3553	23	1.6%
Below Guideline Range with Booker/18 U.S.C. § 3553	732	50.0%
All Remaining Cases Below Guideline Range	4	0.3%

### SENTENCING INFORMATION BY PRIMARY OFFENSE<sup>5</sup>

	TOTAL	Robbery	Larceny	Embezlmnt	Fraud	Drug Trafck	Counterftng	Firearms	Immigratn	All Other
	1,463	17	17	7	253	575	10	208	63	313
CASES INVOLVING PRISON	i									
<b>Total Receiving Prison</b>	1,367	16	10	3	224	559	10	207	60	278
Prison	1,291	14	8	3	212	519	10	202	59	264
Prison/Community Split	76	2	2	0	12	40	0	5	1	14
<b>Prison Term Ordered</b>										
Up to 12 Months	174	2	3	1	44	38	5	4	30	47
13-24 Months	243	1	1	1	65	87	1	25	11	51
25-36 Months	134	2	1	1	25	54	2	14	6	29
37-60 Months	280	6	1	0	30	147	0	48	4	44
Over 60 Months	355	3	0	0	17	152	0	102	0	81
Mean Sentence	62	48	18	17	30	62	11	91	15	76
Median Sentence	41	45	9	12	22	49	8	68	8	36
CASES INVOLVING PROBATION										
<b>Total Receiving Probation</b>	95	1	7	4	29	15	0	1	3	35
Probation Only	67	1	7	4	18	8	0	1	1	27
Probation and Confinement	28	0	0	0	11	7	0	0	2	8
CASES INVOLVING FINES AND RESTITUTION <sup>7</sup> Total Receiving Fines and										
Restitution	417	13	15	7	202	29	5	31	4	111
Median Dollar Amount	\$115,540	\$32,393	\$67,016	\$64,267	\$328,656	\$10,000	\$62,550	\$42,887	\$4,000	\$42,839



Mean	Median
40	39
41	40
39	35
739	100.0%
688	93.1%
51	6.9%
	40 41 39 739 688

Condon	Dogo	and	Ethnicity <sup>1</sup>
Genaer.	Kace.	ana	Ethnicity

	TOTAL		Ma	le	Female		
TOTAL	738	100.0%	659	89.3%	<b>79</b>	10.7%	
White	199	27.0%	183	92.0%	16	8.0%	
Black	275	37.3%	234	85.1%	41	14.9%	
Hispanic	218	29.5%	198	90.8%	20	9.2%	
Other	46	6.2%	44	95.7%	2	4.3%	

TOTAL	739	100.0%
Sentenced Within Guideline Range	171	23.1%
Upward Departure from Guideline Range	3	0.4%
Upward Departure with <i>Booker</i> /18 U.S.C. § 3553	3	0.4%
Above Guideline Range with <i>Booker</i> /18 U.S.C. § 3553	9	1.2%
All Remaining Cases Above Guideline Range	0	0.0%
§5K1.1 Substantial Assistance Departure	173	23.4%
§5K3.1 Early Disposition Program Departure	2	0.3%
Other Government-Sponsored Below Guideline Range	48	6.5%
Downward Departure from Guideline Range	33	4.5%
Downward Departure with Booker/18 U.S.C. § 3553	25	3.4%
Below Guideline Range with Booker/18 U.S.C. § 3553	263	35.6%
All Remaining Cases Below Guideline Range	9	1.2%

# SENTENCING INFORMATION BY PRIMARY OFFENSE<sup>5</sup>

	TOTAL	Robbery	Larceny	Embezlmnt	Fraud	Drug Trafck	ig Trafck Counterftng	Firearms Immigratn	Immigratn	All Other
	739	3	5	4	133	266	7	100	54	167
CASES INVOLVING PRISON	5									
<b>Total Receiving Prison</b>	608	3	2	1	85	239	7	93	53	125
Prison	573	2	1	1	82	223	6	89	53	116
Prison/Community Split	35	1	1	0	3	16	1	4	0	9
<b>Prison Term Ordered</b>										
Up to 12 Months	109	0	2	0	20	47	3	2	17	18
13-24 Months	135	0	0	1	19	61	1	9	21	23
25-36 Months	61	0	0	0	15	20	1	9	9	7
37-60 Months	90	2	0	0	11	30	0	22	3	22
Over 60 Months	138	1	0	0	6	41	0	49	1	40
Mean Sentence	60	79	-	-	30	45	11	101	19	94
Median Sentence	30	60	-	-	24	24	3	70	15	48
CASES INVOLVING PROBATION										
Total Receiving Probation	131	0	3	3	48	27	0	7	1	42
Probation Only	109	0	3	3	39	23	0	6	0	35
Probation and Confinement	22	0	0	0	9	4	0	1	1	7
CASES INVOLVING FINES AND RESTITUTION <sup>7</sup> Total Receiving Fines and										
Restitution	237	3	3	4	109	16	5	17	1	79
Median Dollar Amount	\$119,567	-	-	\$524,277	\$345,361	\$5,066	\$241,500	\$11,500	-	\$18,859



Average Age <sup>3</sup>	Mean	Median
TOTAL	37	35
Male	37	36
Female	37	34
Mode of Conviction <sup>4</sup>		
TOTAL	455	100.0%
Plea	439	96.5%
Trial	16	3.5%

Gender.	Dogo	and	Ethn	ioity,1
Gender.	Kace.	ana	Lum	icity

TOTAL		Ma	ıle	Female		
TOTAL	454	100.0%	399	87.9%	55	12.1%
White	140	30.8%	118	84.3%	22	15.7%
Black	175	38.5%	149	85.1%	26	14.9%
Hispanic	124	27.3%	119	96.0%	5	4.0%
Other	15	3.3%	13	86.7%	2	13.3%

TOTAL	455	100.0%
Sentenced Within Guideline Range	230	50.5%
Upward Departure from Guideline Range	3	0.7%
Upward Departure with <i>Booker</i> /18 U.S.C. § 3553	0	0.0%
Above Guideline Range with <i>Booker</i> /18 U.S.C. § 3553	2	0.4%
All Remaining Cases Above Guideline Range	1	0.2%
§5K1.1 Substantial Assistance Departure	108	23.7%
§5K3.1 Early Disposition Program Departure	0	0.0%
Other Government-Sponsored Below Guideline Range	37	8.1%
Downward Departure from Guideline Range	2	0.4%
Downward Departure with Booker/18 U.S.C. § 3553	0	0.0%
Below Guideline Range with Booker/18 U.S.C. § 3553	71	15.6%
All Remaining Cases Below Guideline Range	1	0.2%

### SENTENCING INFORMATION BY PRIMARY OFFENSE<sup>5</sup>

	TOTAL	Robbery	Larceny	Embezlmnt	Fraud	Drug Trafck	Counterftng	Firearms Immigratn	Immigratn	All Other
	455	11	7	6	43	172	1	56	67	92
CASES INVOLVING PRISON <sup>6</sup>										
<b>Total Receiving Prison</b>	404	10	2	1	28	161	1	56	66	79
Prison	386	10	2	1	26	151	1	55	66	74
Prison/Community Split	18	0	0	0	2	10	0	1	0	5
Prison Term Ordered										
Up to 12 Months	97	0	2	0	11	16	0	6	49	13
13-24 Months	59	1	0	1	7	27	0	8	5	10
25-36 Months	32	1	0	0	3	13	0	5	1	9
37-60 Months	48	4	0	0	2	18	0	12	1	11
Over 60 Months	136	4	0	0	3	73	0	23	0	33
Mean Sentence	75	62	-	-	23	87	-	100	6	108
Median Sentence	36	59	-	-	15	60	-	59	3	52
CASES INVOLVING PROBATION										
<b>Total Receiving Probation</b>	50	1	5	5	15	11	0	0	1	12
Probation Only	40	0	5	4	11	8	0	0	1	11
Probation and Confinement	10	1	0	1	4	3	0	0	0	1
CASES INVOLVING FINES AND RESTITUTION <sup>7</sup> Total Receiving Fines and										
Restitution	159	11	7	6	33	42	0	16	1	43
Median Dollar Amount	\$6,139	\$5,926	\$15,120	\$1,462	\$88,536	\$1,000	-	\$2,208	-	\$10,000



Average Age <sup>3</sup>	Mean	Median
TOTAL	35	34
Male	35	34
Female	36	35
Mode of Conviction <sup>4</sup>		
TOTAL	654	100.0%
Plea	639	97.7%
Trial	15	2.3%

Gender, Race, and Ethnicity								
	TOT	AL	Ma	le	Fen	nale		
TOTAL	650	100.0%	575	88.5%	75	11		

11.5% White 147 27 22.6% 120 81.6% 18.4% Black 365 56.2% 328 89.9% 37 10.1% Hispanic 107 16.5% 98 91.6% 8.4% Other 31 4.8% 29 93.5% 6.5%

Departure Status<sup>2</sup>

- · F · · · · · · · · · · · · · · · · ·		
TOTAL	568	100.0%
Sentenced Within Guideline Range	292	51.4%
Upward Departure from Guideline Range	8	1.4%
Upward Departure with Booker/18 U.S.C. § 3553	5	0.9%
Above Guideline Range with Booker/18 U.S.C. § 3553	8	1.4%
All Remaining Cases Above Guideline Range	0	0.0%
§5K1.1 Substantial Assistance Departure	135	23.8%
§5K3.1 Early Disposition Program Departure	0	0.0%
Other Government-Sponsored Below Guideline Range	3	0.5%
Downward Departure from Guideline Range	2	0.4%
Downward Departure with Booker/18 U.S.C. § 3553	4	0.7%
Below Guideline Range with Booker/18 U.S.C. § 3553	110	19.4%
All Remaining Cases Below Guideline Range	1	0.2%

### SENTENCING INFORMATION BY PRIMARY OFFENSE<sup>5</sup>

	TOTAL	Robbery	Larceny	Embezlmnt	Fraud	Drug Trafck	g Trafck Counterftng	Firearms	Firearms Immigratn	All Other
	654	3	17	1	65	169	3	169	44	183
CASES INVOLVING PRISON <sup>6</sup>										
<b>Total Receiving Prison</b>	529	3	5	1	49	160	2	167	44	98
Prison	524	3	5	1	49	159	2	167	44	94
Prison/Community Split	5	0	0	0	0	1	0	0	0	4
Prison Term Ordered										
Up to 12 Months	71	0	0	0	7	5	0	4	19	36
13-24 Months	85	0	3	0	16	22	0	17	13	14
25-36 Months	41	0	0	0	8	13	1	9	4	6
37-60 Months	92	2	1	1	11	34	0	28	2	13
Over 60 Months	226	1	0	0	5	84	1	108	1	26
Mean Sentence	80	77	25	-	37	86	-	120	17	51
Median Sentence	55	46	18	-	27	70	-	84	12	24
CASES INVOLVING PROBATION										
<b>Total Receiving Probation</b>	122	0	10	0	16	9	1	2	0	84
Probation Only	99	0	9	0	10	8	1	1	0	70
Probation and Confinement	23	0	1	0	6	1	0	1	0	14
CASES INVOLVING FINES AND RESTITUTION <sup>7</sup> Total Receiving Fines and										
Restitution	251	2	17	1	56	12	3	38	0	122
Median Dollar Amount	\$2,875	-	\$626	-	\$85,937	\$3,250	-	\$3,477	-	\$2,000



Average Age <sup>3</sup>	Mean	Median
TOTAL	35	33
Male	35	33
Female	39	36
Mode of Conviction <sup>4</sup>		
TOTAL	407	100.0%
Plea	402	98.8%
Trial	5	1.2%

Gender, Race, an	nd Ethnicity <sup>1</sup>
------------------	---------------------------

	TOTAL		Ma	ıle	Female		
TOTAL	407	100.0%	355	87.2%	52	12.8%	
White	105	25.8%	79	75.2%	26	24.8%	
Black	214	52.6%	198	92.5%	16	7.5%	
Hispanic	78	19.2%	70	89.7%	8	10.3%	
Other	10	2.5%	8	80.0%	2	20.0%	

TOTAL	407	100.0%
Sentenced Within Guideline Range	235	57.7%
Upward Departure from Guideline Range	2	0.5%
Upward Departure with Booker/18 U.S.C. § 3553	2	0.5%
Above Guideline Range with Booker/18 U.S.C. § 3553	17	4.2%
All Remaining Cases Above Guideline Range	3	0.7%
§5K1.1 Substantial Assistance Departure	64	15.7%
§5K3.1 Early Disposition Program Departure	0	0.0%
Other Government-Sponsored Below Guideline Range	4	1.0%
Downward Departure from Guideline Range	0	0.0%
Downward Departure with Booker/18 U.S.C. § 3553	3	0.7%
Below Guideline Range with Booker/18 U.S.C. § 3553	77	18.9%
All Remaining Cases Below Guideline Range	0	0.0%

### SENTENCING INFORMATION BY PRIMARY OFFENSE<sup>5</sup>

_	TOTAL Robbery Larceny Embezlmnt Fraud Drug Tr	Drug Trafck	g Trafck Counterftng	Firearms	Firearms Immigratn	All Other				
	407	13	2	3	32	119	0	123	37	78
CASES INVOLVING PRISON <sup>6</sup>										
<b>Total Receiving Prison</b>	379	13	1	0	27	113	0	117	37	71
Prison	358	12	1	0	21	105	0	113	37	69
Prison/Community Split	21	1	0	0	6	8	0	4	0	2
Prison Term Ordered										
Up to 12 Months	29	0	1	0	7	3	0	0	17	1
13-24 Months	55	1	0	0	7	11	0	11	12	13
25-36 Months	41	1	0	0	4	8	0	18	4	6
37-60 Months	119	4	0	0	7	35	0	47	2	24
Over 60 Months	135	7	0	0	2	56	0	41	2	27
Mean Sentence	65	84	-	-	29	74	-	67	19	83
Median Sentence	55	68	-	-	24	60	-	60	13	60
CASES INVOLVING PROBATION										
Total Receiving Probation	28	0	1	3	5	6	0	6	0	7
Probation Only	15	0	0	2	4	1	0	3	0	5
Probation and Confinement	13	0	1	1	1	5	0	3	0	2
CASES INVOLVING FINES AND RESTITUTION <sup>7</sup> Total Receiving Fines and										
Restitution	121	13	2	2	28	21	0	14	0	41
Median Dollar Amount	\$6,331	\$4,750	-	-	\$305,000	\$574	-	\$7,896	-	\$4,982

91.3%

76.9%

10

8.7%

23.1%



Mean	Median
37	35
37	35
37	34
555	100.0%
535	96.4%
20	3.6%
	37 37 37 37 555 535

Gender, Race, and Ethnicity <sup>1</sup>									
	TOT	AL	Ma	ıle	Fen	nale			
TOTAL	553	100.0%	471	85.2%	82	14.8%			
White	211	38.2%	159	75.4%	52	24.6%			
Black	214	38.7%	197	92.1%	17	7.9%			

105

10

20.8%

2.4%

Departure Status<sup>2</sup>

115

13

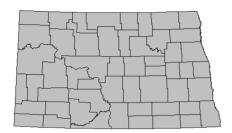
Hispanic

Other

TOTAL	554	100.0%
Sentenced Within Guideline Range	306	55.2%
Upward Departure from Guideline Range	1	0.2%
Upward Departure with Booker/18 U.S.C. § 3553	0	0.0%
Above Guideline Range with Booker/18 U.S.C. § 3553	9	1.6%
All Remaining Cases Above Guideline Range	0	0.0%
§5K1.1 Substantial Assistance Departure	139	25.1%
§5K3.1 Early Disposition Program Departure	0	0.0%
Other Government-Sponsored Below Guideline Range	28	5.1%
Downward Departure from Guideline Range	3	0.5%
Downward Departure with Booker/18 U.S.C. § 3553	4	0.7%
Below Guideline Range with Booker/18 U.S.C. § 3553	62	11.2%
All Remaining Cases Below Guideline Range	2	0.4%

### SENTENCING INFORMATION BY PRIMARY OFFENSE<sup>5</sup>

_	TOTAL	Robbery	Larceny	Embezlmnt	Fraud	ud Drug Trafck	Trafck Counterftng	Firearms Immigratn	Immigratn	All Other
	555	9	4	6	59	245	0	98	34	100
CASES INVOLVING PRISON <sup>6</sup>										
<b>Total Receiving Prison</b>	523	9	1	2	51	243	0	96	33	88
Prison	514	9	1	2	49	241	0	95	33	84
Prison/Community Split	9	0	0	0	2	2	0	1	0	4
Prison Term Ordered										
Up to 12 Months	42	0	1	1	6	7	0	3	16	8
13-24 Months	86	0	0	1	12	32	0	10	14	17
25-36 Months	50	0	0	0	12	17	0	11	2	8
37-60 Months	126	3	0	0	10	64	0	34	0	15
Over 60 Months	213	6	0	0	10	123	0	37	0	37
Mean Sentence	78	104	-	-	46	80	-	78	14	113
Median Sentence	57	100	-	-	33	64	-	57	12	51
CASES INVOLVING PROBATION										
Total Receiving Probation	32	0	3	4	8	2	0	2	1	12
Probation Only	20	0	3	2	6	1	0	0	1	7
Probation and Confinement	12	0	0	2	2	1	0	2	0	5
CASES INVOLVING FINES AND RESTITUTION <sup>7</sup> Total Receiving Fines and										
Restitution	132	8	3	6	47	3	0	17	0	48
Median Dollar Amount	\$16,671	\$6,949	\$11,442	\$69,691	\$302,297	\$10,000	-	\$6,474	-	\$5,448



Average Age <sup>3</sup>	Mean	Median
TOTAL	37	36
Male	36	36
Female	37	37
Mode of Conviction <sup>4</sup>		
TOTAL	326	100.0%
Plea	318	97.5%
Trial	8	2.5%

Gender, Race, ar	nd Ethnicity <sup>1</sup>
------------------	---------------------------

TOTAL			Ma	le	Female		
TOTAL	323	100.0%	271	83.9%	52	16.1%	
White	109	33.7%	93	85.3%	16	14.7%	
Black	32	9.9%	31	96.9%	1	3.1%	
Hispanic	82	25.4%	76	92.7%	6	7.3%	
Other	100	31.0%	71	71.0%	29	29.0%	

TOTAL	324	100.0%
Sentenced Within Guideline Range	124	38.3%
Upward Departure from Guideline Range	5	1.5%
Upward Departure with Booker/18 U.S.C. § 3553	0	0.0%
Above Guideline Range with Booker/18 U.S.C. § 3553	8	2.5%
All Remaining Cases Above Guideline Range	0	0.0%
§5K1.1 Substantial Assistance Departure	99	30.6%
§5K3.1 Early Disposition Program Departure	9	2.8%
Other Government-Sponsored Below Guideline Range	32	9.9%
Downward Departure from Guideline Range	3	0.9%
Downward Departure with Booker/18 U.S.C. § 3553	5	1.5%
Below Guideline Range with Booker/18 U.S.C. § 3553	38	11.7%
All Remaining Cases Below Guideline Range	1	0.3%

# SENTENCING INFORMATION BY PRIMARY OFFENSE<sup>5</sup>

_	TOTAL	Robbery	Larceny	Embezlmnt	Fraud	Drug Trafck	Counterftng	Firearms	Immigratn	All Other
	326	2	6	2	9	141	0	27	50	89
CASES INVOLVING PRISON <sup>6</sup>										
<b>Total Receiving Prison</b>	317	2	6	1	8	141	0	27	50	82
Prison	296	2	6	1	7	129	0	25	50	76
Prison/Community Split	21	0	0	0	1	12	0	2	0	6
Prison Term Ordered										
Up to 12 Months	74	0	2	1	0	9	0	2	44	16
13-24 Months	50	0	1	0	2	22	0	5	4	16
25-36 Months	31	0	1	0	2	9	0	6	1	12
37-60 Months	38	1	0	0	1	19	0	5	1	11
Over 60 Months	91	1	0	0	0	62	0	8	0	20
Mean Sentence	58	-	13	-	26	81	-	50	6	63
Median Sentence	33	-	9	-	27	70	-	38	3	33
CASES INVOLVING PROBATION										
Total Receiving Probation	8	0	0	1	1	0	0	0	0	6
Probation Only	5	0	0	1	1	0	0	0	0	3
Probation and Confinement	3	0	0	0	0	0	0	0	0	3
1 tobation and Commencia	3	U	U	U	U	U	U	U	O	3
CASES INVOLVING FINES AND RESTITUTION <sup>7</sup> Total Receiving Fines and										
Restitution	65	1	4	1	4	8	0	1	0	46
Median Dollar Amount	\$7,235	-	\$12,752	-	\$212,159	\$5,435	-	-	-	\$3,746

0	
<>	
Ø	
P	
<b></b>	

Average Age <sup>3</sup>	Mean	Median
TOTAL	39	37
Male	39	37
Female	41	41
Mode of Conviction <sup>4</sup>		
TOTAL	13	100.0%
Plea	9	69.2%
Trial	4	30.8%

### Gender, Race, and Ethnicity<sup>1</sup>

	ТОТ	AL	Ma	ıle	Female	
TOTAL	13	100.0%	12	92.3%	1	7.7%
White	0	0.0%	0	-	0	-
Black	0	0.0%	0	-	0	-
Hispanic	0	0.0%	0	-	0	-
Other	13	100.0%	12	92.3%	1	7.7%

#### Departure Status<sup>2</sup>

TOTAL	13	100.0%
Sentenced Within Guideline Range	6	46.2%
Upward Departure from Guideline Range	0	0.0%
Upward Departure with Booker/18 U.S.C. § 3553	0	0.0%
Above Guideline Range with Booker/18 U.S.C. § 3553	0	0.0%
All Remaining Cases Above Guideline Range	0	0.0%
§5K1.1 Substantial Assistance Departure	4	30.8%
§5K3.1 Early Disposition Program Departure	0	0.0%
Other Government-Sponsored Below Guideline Range	3	23.1%
Downward Departure from Guideline Range	0	0.0%
Downward Departure with Booker/18 U.S.C. § 3553	0	0.0%
Below Guideline Range with Booker/18 U.S.C. § 3553	0	0.0%
All Remaining Cases Below Guideline Range	0	0.0%

### SENTENCING INFORMATION BY PRIMARY OFFENSE<sup>5</sup>

<u>-</u>	TOTAL	Robbery	Larceny	Embezlmnt	Fraud	Drug Trafck	Counterftng	Firearms	Immigratn	All Other
	13	0	0	0	3	5	0	1	3	1
CASES INVOLVING PRISON <sup>6</sup>										
<b>Total Receiving Prison</b>	13	0	0	0	3	5	0	1	3	1
Prison	13	0	0	0	3	5	0	1	3	1
Prison/Community Split	0	0	0	0	0	0	0	0	0	0
Prison Term Ordered										
Up to 12 Months	4	0	0	0	2	0	0	0	2	0
13-24 Months	4	0	0	0	0	2	0	1	1	0
25-36 Months	2	0	0	0	1	1	0	0	0	0
37-60 Months	2	0	0	0	0	1	0	0	0	1
Over 60 Months	1	0	0	0	0	1	0	0	0	0
Mean Sentence	26	-	-	-	13	35	-	-	12	-
Median Sentence	21	-	-	-	6	30	-	-	10	-
CASES INVOLVING PROBATION										
<b>Total Receiving Probation</b>	0	0	0	0	0	0	0	0	0	0
Probation Only	0	0	0	0	0	0	0	0	0	0
Probation and Confinement	0	0	0	0	0	0	0	0	0	0
CASES INVOLVING FINES AND RESTITUTION <sup>7</sup> Total Receiving Fines and										
Restitution	4	0	0	0	2	0	0	1	1	0
Median Dollar Amount	\$4,125	-	-	-	-	-	-	-	-	-



Average Age <sup>3</sup>	Mean	Median
TOTAL	38	35
Male	38	35
Female	40	38
Mode of Conviction <sup>4</sup>		
TOTAL	546	100.0%
Plea	510	93.4%
Trial	36	6.6%

Gender	Race	and	Ethnicity <sup>1</sup>
Genuel.	Nace.	anu	Eumucity

	TOT	AL	Ma	le	Female	
TOTAL	545	100.0%	453	83.1%	92	16.9%
White	208	38.2%	165	79.3%	43	20.7%
Black	237	43.5%	196	82.7%	41	17.3%
Hispanic	87	16.0%	81	93.1%	6	6.9%
Other	13	2.4%	11	84.6%	2	15.4%

TOTAL	544	100.0%
Sentenced Within Guideline Range	234	43.0%
Upward Departure from Guideline Range	1	0.2%
Upward Departure with Booker/18 U.S.C. § 3553	1	0.2%
Above Guideline Range with Booker/18 U.S.C. § 3553	16	2.9%
All Remaining Cases Above Guideline Range	3	0.6%
§5K1.1 Substantial Assistance Departure	139	25.6%
§5K3.1 Early Disposition Program Departure	0	0.0%
Other Government-Sponsored Below Guideline Range	18	3.3%
Downward Departure from Guideline Range	13	2.4%
Downward Departure with Booker/18 U.S.C. § 3553	8	1.5%
Below Guideline Range with Booker/18 U.S.C. § 3553	109	20.0%
All Remaining Cases Below Guideline Range	2	0.4%

### SENTENCING INFORMATION BY PRIMARY OFFENSE<sup>5</sup>

	TOTAL	Robbery	Larceny	Embezlmnt	Fraud	Drug Trafck	Counterftng	Firearms	Immigratn	All Other
	546	18	10	4	117	175	2	73	35	112
CASES INVOLVING PRISON <sup>6</sup>										
<b>Total Receiving Prison</b>	481	18	6	3	92	162	1	69	33	97
Prison	467	18	6	3	88	159	1	68	32	92
Prison/Community Split	14	0	0	0	4	3	0	1	1	5
Prison Term Ordered										
Up to 12 Months	46	0	2	2	16	3	0	5	8	10
13-24 Months	87	0	1	1	28	23	0	5	14	15
25-36 Months	42	2	2	0	10	15	1	4	3	5
37-60 Months	90	4	0	0	17	38	0	14	0	17
Over 60 Months	202	12	0	0	20	81	0	40	0	49
Mean Sentence	76	95	19	9	40	86	-	102	15	91
Median Sentence	55	78	16	6	26	63	-	72	14	70
CASES INVOLVING PROBATION										
<b>Total Receiving Probation</b>	64	0	4	1	25	13	1	4	2	14
Probation Only	39	0	2	1	16	10	0	4	0	6
Probation and Confinement	25	0	2	0	9	3	1	0	2	8
CASES INVOLVING FINES AND RESTITUTION <sup>7</sup> Total Receiving Fines and										
Restitution	211	18	8	4	109	6	1	13	5	47
Median Dollar Amount	\$44,345	\$5,274	\$39,286	\$163,224	\$136,213	\$21,773	-	\$1,800	\$2,000	\$40,280



Average Age <sup>3</sup>	Mean	Median
TOTAL	36	34
Male	36	34
Female	39	39
Mode of Conviction <sup>4</sup>		
TOTAL	540	100.0%
Plea	523	96.9%
Trial	17	3.1%

	Gender,	Race,	and	Ethnicity <sup>1</sup>
--	---------	-------	-----	------------------------

TOTAL			Ma	le	Female		
TOTAL	540	100.0%	475	88.0%	65	12.0%	
White	139	25.7%	111	79.9%	28	20.1%	
Black	213	39.4%	196	92.0%	17	8.0%	
Hispanic	182	33.7%	163	89.6%	19	10.4%	
Other	6	1.1%	5	83.3%	1	16.7%	

TOTAL	538	100.0%
Sentenced Within Guideline Range	160	29.7%
Upward Departure from Guideline Range	2	0.4%
Upward Departure with Booker/18 U.S.C. § 3553	1	0.2%
Above Guideline Range with Booker/18 U.S.C. § 3553	8	1.5%
All Remaining Cases Above Guideline Range	0	0.0%
§5K1.1 Substantial Assistance Departure	108	20.1%
§5K3.1 Early Disposition Program Departure	8	1.5%
Other Government-Sponsored Below Guideline Range	135	25.1%
Downward Departure from Guideline Range	5	0.9%
Downward Departure with Booker/18 U.S.C. § 3553	7	1.3%
Below Guideline Range with Booker/18 U.S.C. § 3553	104	19.3%
All Remaining Cases Below Guideline Range	0	0.0%

# SENTENCING INFORMATION BY PRIMARY OFFENSE<sup>5</sup>

	TOTAL	Robbery	Larceny	Embezlmnt	Fraud	Drug Trafck	Counterftng	g Firearms Immigratn	Immigratn	All Other
	540	2	3	6	65	189	6	102	62	105
CASES INVOLVING PRISON <sup>6</sup>										
<b>Total Receiving Prison</b>	496	2	1	3	49	186	5	96	62	92
Prison	461	2	1	0	36	179	4	93	62	84
Prison/Community Split	35	0	0	3	13	7	1	3	0	8
Prison Term Ordered										
Up to 12 Months	93	0	1	3	21	10	0	4	35	19
13-24 Months	93	0	0	0	14	25	3	22	17	12
25-36 Months	67	0	0	0	7	36	2	17	1	4
37-60 Months	96	0	0	0	5	50	0	23	4	14
Over 60 Months	129	2	0	0	2	55	0	30	0	40
Mean Sentence	61	-	-	0	22	54	23	77	12	112
Median Sentence	36	-	-	0	14	44	21	44	7	60
CASES INVOLVING PROBATION										
<b>Total Receiving Probation</b>	44	0	2	3	16	3	1	6	0	13
Probation Only	35	0	2	3	15	1	1	2	0	11
Probation and Confinement	9	0	0	0	1	2	0	4	0	2
CASES INVOLVING FINES AND RESTITUTION <sup>7</sup> Total Receiving Fines and										
Restitution	143	2	3	6	50	6	3	18	0	55
Median Dollar Amount	\$19,800	-	\$316	\$88,157	\$135,539	\$6,250	\$430	\$8,270	-	\$7,931



Mean	Median
37	36
37	36
39	37
168	100.0%
164	97.6%
4	2.4%
	37 37 39 168 164

Gender, Race	, and	Ethnicity <sup>1</sup>
--------------	-------	------------------------

	TOTAL			le	Female		
TOTAL	168	100.0%	135	80.4%	33	19.6%	
White	65	38.7%	49	75.4%	16	24.6%	
Black	34	20.2%	27	79.4%	7	20.6%	
Hispanic	44	26.2%	40	90.9%	4	9.1%	
Other	25	14.9%	19	76.0%	6	24.0%	

TOTAL I	1.5	100.00/
TOTAL	167	100.0%
Sentenced Within Guideline Range	60	35.9%
Upward Departure from Guideline Range	3	1.8%
Upward Departure with Booker/18 U.S.C. § 3553	0	0.0%
Above Guideline Range with Booker/18 U.S.C. § 3553	0	0.0%
All Remaining Cases Above Guideline Range	0	0.0%
§5K1.1 Substantial Assistance Departure	42	25.1%
§5K3.1 Early Disposition Program Departure	0	0.0%
Other Government-Sponsored Below Guideline Range	13	7.8%
Downward Departure from Guideline Range	2	1.2%
Downward Departure with Booker/18 U.S.C. § 3553	0	0.0%
Below Guideline Range with Booker/18 U.S.C. § 3553	47	28.1%
All Remaining Cases Below Guideline Range	0	0.0%

#### SENTENCING INFORMATION BY PRIMARY OFFENSE<sup>5</sup>

<u></u>	TOTAL	Robbery	Larceny	Embezlmnt	Fraud	Drug Trafck	Counterftng	Firearms	Immigratn	All Other
	168	3	10	4	19	35	1	25	23	48
CASES INVOLVING PRISON <sup>6</sup>										
<b>Total Receiving Prison</b>	121	3	1	0	11	33	1	23	23	26
Prison	113	2	1	0	9	32	1	20	23	25
Prison/Community Split	8	1	0	0	2	1	0	3	0	1
Prison Term Ordered										
Up to 12 Months	17	0	0	0	2	0	1	3	7	4
13-24 Months	30	0	0	0	3	6	0	7	9	5
25-36 Months	12	0	0	0	2	1	0	4	2	3
37-60 Months	19	2	0	0	3	8	0	2	1	3
Over 60 Months	34	1	0	0	0	15	0	7	0	11
Mean Sentence	64	187	-	-	28	83	-	55	17	85
Median Sentence	33	46	-	-	26	62	-	30	15	54
CASES INVOLVING PROBATION										
<b>Total Receiving Probation</b>	45	0	9	4	7	2	0	2	0	21
Probation Only	25	0	7	2	2	1	0	0	0	13
Probation and Confinement	20	0	2	2	5	1	0	2	0	8
CASES INVOLVING FINES AND RESTITUTION <sup>7</sup> Total Receiving Fines and										
Restitution	43	3	8	4	19	0	1	2	0	6
Median Dollar Amount	\$10,034	\$3,976	\$1,128	\$18,730	\$39,389	-	-	-	-	\$2,500



Average Age <sup>3</sup>	Mean	Median
TOTAL	36	36
Male	35	36
Female	39	37
Mode of Conviction <sup>4</sup>		
TOTAL	107	100.0%
Plea	97	90.7%
Trial	10	9.3%

Gender, Race, and Ethnic	city
--------------------------	------

	TOTAL		Ma	le	Female		
TOTAL	106	100.0%	77	72.6%	29	27.4%	
White	45	42.5%	35	77.8%	10	22.2%	
Black	14	13.2%	12	85.7%	2	14.3%	
Hispanic	7	6.6%	4	57.1%	3	42.9%	
Other	40	37.7%	26	65.0%	14	35.0%	

TOTAL	107	100.0%
Sentenced Within Guideline Range	72	67.3%
Upward Departure from Guideline Range	2	1.9%
Upward Departure with Booker/18 U.S.C. § 3553	0	0.0%
Above Guideline Range with Booker/18 U.S.C. § 3553	2	1.9%
All Remaining Cases Above Guideline Range	0	0.0%
§5K1.1 Substantial Assistance Departure	14	13.1%
§5K3.1 Early Disposition Program Departure	0	0.0%
Other Government-Sponsored Below Guideline Range	6	5.6%
Downward Departure from Guideline Range	0	0.0%
Downward Departure with Booker/18 U.S.C. § 3553	0	0.0%
Below Guideline Range with Booker/18 U.S.C. § 3553	11	10.3%
All Remaining Cases Below Guideline Range	0	0.0%

# SENTENCING INFORMATION BY PRIMARY OFFENSE<sup>5</sup>

	TOTAL	Robbery	Larceny	Embezlmnt	Fraud	Drug Trafck	Counterftng	g Firearms Immigrat	Immigratn	tn All Other
	107	0	7	7	10	32	1	35	0	15
CASES INVOLVING PRISON <sup>6</sup>										
<b>Total Receiving Prison</b>	92	0	4	2	10	32	1	34	0	9
Prison	92	0	4	2	10	32	1	34	0	9
Prison/Community Split	0	0	0	0	0	0	0	0	0	0
Prison Term Ordered										
Up to 12 Months	10	0	4	1	4	0	0	0	0	1
13-24 Months	12	0	0	1	1	0	0	9	0	1
25-36 Months	10	0	0	0	3	2	1	2	0	2
37-60 Months	19	0	0	0	1	10	0	5	0	3
Over 60 Months	40	0	0	0	0	20	0	18	0	2
Mean Sentence	75	-	4	-	18	106	-	78	-	57
Median Sentence	57	-	4	-	14	81	-	67	-	51
CASES INVOLVING PROBATION										
Total Receiving Probation	15	0	3	5	0	0	0	1	0	6
Probation Only	12	0	3	2	0	0	0	1	0	6
Probation and Confinement	3	0	0	3	0	0	0	0	0	0
CASES INVOLVING FINES AND RESTITUTION <sup>7</sup> Total Receiving Fines and										
Restitution	37	0	7	6	8	2	1	5	0	8
Median Dollar Amount	\$16,975	-	\$5,274	\$34,734	\$75,701	-	-	\$7,608	-	\$20,101



Average Age <sup>3</sup>	Mean	Median
TOTAL	38	37
Male	38	37
Female	39	37
Mode of Conviction <sup>4</sup>		
TOTAL	292	100.0%
Plea	281	96.2%
Trial	11	3.8%

Gender, Race, and Ethnicity <sup>1</sup>								
	TOT	AL	Ma	ale	Fen	nale		
TOTAL	289	100.0%	224	77.5%	65	22.5%		
White	124	42.9%	93	75.0%	31	25.0%		

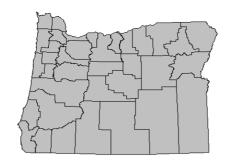
Black **67** 23.2% 47 70.1% 20 29.9% 81 73 Hispanic 28.0% 90.1% 9.9% Other 17 5.9% 11 64.7% 35.3%

Departure Status<sup>2</sup>

2 cpurrur sunus		
TOTAL	292	100.0%
Sentenced Within Guideline Range	145	49.7%
Upward Departure from Guideline Range	1	0.3%
Upward Departure with Booker/18 U.S.C. § 3553	0	0.0%
Above Guideline Range with Booker/18 U.S.C. § 3553	4	1.4%
All Remaining Cases Above Guideline Range	0	0.0%
§5K1.1 Substantial Assistance Departure	20	6.8%
§5K3.1 Early Disposition Program Departure	0	0.0%
Other Government-Sponsored Below Guideline Range	10	3.4%
Downward Departure from Guideline Range	0	0.0%
Downward Departure with Booker/18 U.S.C. § 3553	0	0.0%
Below Guideline Range with Booker/18 U.S.C. § 3553	111	38.0%
All Remaining Cases Below Guideline Range	1	0.3%

### SENTENCING INFORMATION BY PRIMARY OFFENSE<sup>5</sup>

	TOTAL	Robbery	Larceny	Embezlmnt	Fraud	Drug Trafck	Counterftng	ounterftng Firearms	Immigratn	All Other
	292	14	6	3	32	64	9	25	24	115
CASES INVOLVING PRISON <sup>6</sup>										
<b>Total Receiving Prison</b>	218	14	4	1	30	57	9	24	24	55
Prison	216	13	4	1	30	57	9	24	24	54
Prison/Community Split	2	1	0	0	0	0	0	0	0	1
<b>Prison Term Ordered</b>										
Up to 12 Months	32	0	2	1	3	2	0	0	10	14
13-24 Months	50	3	1	0	6	8	2	9	8	13
25-36 Months	37	0	0	0	6	10	6	3	3	9
37-60 Months	42	5	1	0	9	14	1	5	2	5
Over 60 Months	54	6	0	0	4	23	0	7	0	14
Mean Sentence	56	67	22	-	36	76	30	56	18	67
Median Sentence	34	58	14	-	31	50	33	37	14	26
CASES INVOLVING PROBATION										
Total Receiving Probation	58	0	2	2	1	7	0	1	0	45
Probation Only	41	0	1	1	1	6	0	0	0	32
Probation and Confinement	17	0	1	1	0	1	0	1	0	13
CASES INVOLVING FINES AND RESTITUTION <sup>7</sup> Total Receiving Fines and										
Restitution	120	12	5	3	30	2	9	1	0	58
Median Dollar Amount	\$15,000	\$2,000	\$20,771	\$33,093	\$209,293	-	\$64,616	-	-	\$660



Average Age <sup>3</sup>	Mean	Median
TOTAL	38	36
Male	38	36
Female	39	37
<b>Mode of Conviction</b> <sup>4</sup>		
TOTAL	412	100.0%
Plea	403	97.8%
Trial	9	2.2%

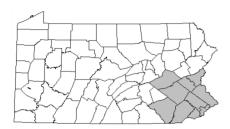
Gender	Race	and	Ethnicity <sup>1</sup>
Genuel.	Nace.	anu	Eumucity

	TOTAL		Ma	le	Female	
TOTAL	408	100.0%	369	90.4%	39	9.6%
White	185	45.3%	160	86.5%	25	13.5%
Black	48	11.8%	44	91.7%	4	8.3%
Hispanic	153	37.5%	148	96.7%	5	3.3%
Other	22	5.4%	17	77.3%	5	22.7%

TOTAL	411	100.0%
Sentenced Within Guideline Range	119	29.0%
Upward Departure from Guideline Range	2	0.5%
Upward Departure with Booker/18 U.S.C. § 3553	1	0.2%
Above Guideline Range with Booker/18 U.S.C. § 3553	10	2.4%
All Remaining Cases Above Guideline Range	2	0.5%
§5K1.1 Substantial Assistance Departure	39	9.5%
§5K3.1 Early Disposition Program Departure	1	0.2%
Other Government-Sponsored Below Guideline Range	159	38.7%
Downward Departure from Guideline Range	0	0.0%
Downward Departure with Booker/18 U.S.C. § 3553	4	1.0%
Below Guideline Range with Booker/18 U.S.C. § 3553	72	17.5%
All Remaining Cases Below Guideline Range	2	0.5%

# SENTENCING INFORMATION BY PRIMARY OFFENSE<sup>5</sup>

_	TOTAL	Robbery	Larceny	Embezlmnt	Fraud	Drug Trafck	Counterftng	Firearms	Immigratn	All Other
	412	19	6	5	25	121	3	81	71	81
CASES INVOLVING PRISON <sup>6</sup>										
<b>Total Receiving Prison</b>	364	17	3	2	18	116	2	77	70	59
Prison	351	16	3	2	18	115	1	73	70	53
Prison/Community Split	13	1	0	0	0	1	1	4	0	6
<b>Prison Term Ordered</b>										
Up to 12 Months	55	0	2	0	0	1	2	3	29	18
13-24 Months	70	2	0	1	6	17	0	11	16	17
25-36 Months	32	1	0	0	7	9	0	8	3	4
37-60 Months	87	4	1	0	2	42	0	31	6	1
Over 60 Months	90	10	0	0	3	44	0	18	0	15
Mean Sentence	50	70	19	-	36	65	-	58	14	44
Median Sentence	37	70	10	-	32	57	-	46	9	21
CASES INVOLVING PROBATION										
<b>Total Receiving Probation</b>	47	2	3	3	6	5	1	4	1	22
Probation Only	27	1	2	3	4	3	0	3	0	11
Probation and Confinement	20	1	1	0	2	2	1	1	1	11
CASES INVOLVING FINES AND RESTITUTION <sup>7</sup> Total Receiving Fines and										
Restitution	95	19	5	5	22	4	3	6	0	31
Median Dollar Amount	\$9,666	\$2,500	\$39,124	\$3,535	\$495,030	\$3,493	\$1,448	\$12,786	-	\$5,758



Mean	Median
39	38
39	38
40	39
676	100.0%
640	94.7%
36	5.3%
	39 39 40 676 640

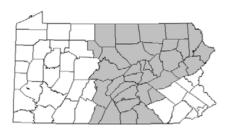
Gender,	Race, and Ethnicity <sup>1</sup>	

	TOT	AL	Ma	le	Female		
TOTAL	674	100.0%	560	83.1%	114	16.9%	
White	162	24.0%	141	87.0%	21	13.0%	
Black	308	45.7%	238	77.3%	70	22.7%	
Hispanic	182	27.0%	165	90.7%	17	9.3%	
Other	22	3.3%	16	72.7%	6	27.3%	

TOTAL	669	100.0%
Sentenced Within Guideline Range	218	32.6%
Upward Departure from Guideline Range	0	0.0%
Upward Departure with Booker/18 U.S.C. § 3553	1	0.1%
Above Guideline Range with Booker/18 U.S.C. § 3553	11	1.6%
All Remaining Cases Above Guideline Range	1	0.1%
§5K1.1 Substantial Assistance Departure	233	34.8%
§5K3.1 Early Disposition Program Departure	3	0.4%
Other Government-Sponsored Below Guideline Range	58	8.7%
Downward Departure from Guideline Range	2	0.3%
Downward Departure with Booker/18 U.S.C. § 3553	4	0.6%
Below Guideline Range with Booker/18 U.S.C. § 3553	129	19.3%
All Remaining Cases Below Guideline Range	9	1.3%

### SENTENCING INFORMATION BY PRIMARY OFFENSE<sup>5</sup>

	TOTAL	Robbery	Larceny	Embezlmnt	Fraud	Drug Trafck	Counterftng	Firearms	Immigratn	All Other
	676	16	6	8	155	206	7	95	74	109
CASES INVOLVING PRISON <sup>6</sup>										
<b>Total Receiving Prison</b>	588	15	4	2	121	190	7	86	73	90
Prison	527	14	4	1	105	162	6	79	73	83
Prison/Community Split	61	1	0	1	16	28	1	7	0	7
Prison Term Ordered										
Up to 12 Months	119	0	3	2	39	18	2	7	32	16
13-24 Months	87	1	1	0	23	15	3	6	24	14
25-36 Months	44	0	0	0	17	9	0	8	5	5
37-60 Months	83	4	0	0	19	35	2	9	7	7
Over 60 Months	204	9	0	0	11	84	0	53	0	47
Mean Sentence	67	78	7	-	26	76	24	123	15	95
Median Sentence	43	71	7	-	16	66	15	82	12	72
CASES INVOLVING PROBATION										
<b>Total Receiving Probation</b>	81	1	2	6	34	16	0	9	1	12
Probation Only	50	0	1	5	17	14	0	6	0	7
Probation and Confinement	31	1	1	1	17	2	0	3	1	5
CASES INVOLVING FINES AND RESTITUTION <sup>7</sup> Total Receiving Fines and										
Restitution	385	14	5	8	141	65	5	56	5	86
Median Dollar Amount	\$10,890	\$5,050	\$5,000	\$39,391	\$143,291	\$1,500	\$17,950	\$1,500	\$5,500	\$6,000



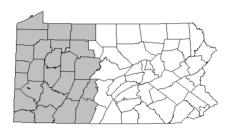
Average Age <sup>3</sup>	Mean	Median
TOTAL	37	35
Male	37	35
Female	38	37
Mode of Conviction <sup>4</sup>		
TOTAL	406	100.0%
Plea	389	95.8%
Trial	17	4.2%

	TOT	AL	Ma	ıle	Female		
TOTAL	404	100.0%	358	88.6%	46	11.4%	
White	141	34.9%	120	85.1%	21	14.9%	
Black	136	33.7%	121	89.0%	15	11.0%	
Hispanic	117	29.0%	108	92.3%	9	7.7%	
Other	10	2.5%	9	90.0%	1	10.0%	

TOTAL	404	100.0%
Sentenced Within Guideline Range	211	52.2%
Upward Departure from Guideline Range	1	0.2%
Upward Departure with Booker/18 U.S.C. § 3553	1	0.2%
Above Guideline Range with Booker/18 U.S.C. § 3553	4	1.0%
All Remaining Cases Above Guideline Range	0	0.0%
§5K1.1 Substantial Assistance Departure	88	21.8%
§5K3.1 Early Disposition Program Departure	4	1.0%
Other Government-Sponsored Below Guideline Range	17	4.2%
Downward Departure from Guideline Range	6	1.5%
Downward Departure with Booker/18 U.S.C. § 3553	4	1.0%
Below Guideline Range with Booker/18 U.S.C. § 3553	65	16.1%
All Remaining Cases Below Guideline Range	3	0.7%

#### SENTENCING INFORMATION BY PRIMARY OFFENSE<sup>5</sup>

-	TOTAL	Robbery	Larceny	Embezlmnt	Fraud	Drug Trafck	Counterftng	Firearms	Immigratn	All Other
	406	13	2	5	45	156	2	50	43	90
CASES INVOLVING PRISON <sup>6</sup>										
<b>Total Receiving Prison</b>	359	13	0	1	31	151	2	46	42	73
Prison	352	13	0	1	28	151	2	45	42	70
Prison/Community Split	7	0	0	0	3	0	0	1	0	3
Prison Term Ordered										
Up to 12 Months	48	0	0	1	3	2	0	1	25	16
13-24 Months	55	0	0	0	8	20	1	3	3	20
25-36 Months	27	1	0	0	6	15	0	1	0	4
37-60 Months	76	5	0	0	10	42	0	8	1	10
Over 60 Months	133	7	0	0	2	71	0	30	0	23
Mean Sentence	73	83	-	-	35	83	-	93	8	81
Median Sentence	57	77	-	-	36	60	-	84	6	27
CASES INVOLVING PROBATION										
<b>Total Receiving Probation</b>	47	0	2	4	14	5	0	4	1	17
Probation Only	30	0	1	3	10	4	0	1	0	11
Probation and Confinement	17	0	1	1	4	1	0	3	1	6
CASES INVOLVING FINES										
AND RESTITUTION <sup>7</sup>										
Total Receiving Fines and										
Restitution	229	13	2	5	43	81	2	30	1	52
Median Dollar Amount	\$1,000	\$19,988	-	\$4,834	\$84,676	\$500	-	\$500	-	\$4,750



Average Age <sup>3</sup>	Mean	Median
TOTAL	39	37
Male	39	37
Female	39	38
<b>Mode of Conviction</b> <sup>4</sup>		
TOTAL	355	100.0%
Plea	349	98.3%
Trial	6	1.7%

Gender, Race, and Ethnicity <sup>1</sup>
--

	TOTAL		Ma	le	Female		
TOTAL	355	100.0%	302	85.1%	53	14.9%	
White	127	35.8%	101	79.5%	26	20.5%	
Black	191	53.8%	171	89.5%	20	10.5%	
Hispanic	32	9.0%	27	84.4%	5	15.6%	
Other	5	1.4%	3	60.0%	2	40.0%	

TOTAL	355	100.0%
Sentenced Within Guideline Range	106	29.9%
Upward Departure from Guideline Range	2	0.6%
Upward Departure with Booker/18 U.S.C. § 3553	1	0.3%
Above Guideline Range with Booker/18 U.S.C. § 3553	12	3.4%
All Remaining Cases Above Guideline Range	0	0.0%
§5K1.1 Substantial Assistance Departure	58	16.3%
§5K3.1 Early Disposition Program Departure	0	0.0%
Other Government-Sponsored Below Guideline Range	77	21.7%
Downward Departure from Guideline Range	4	1.1%
Downward Departure with Booker/18 U.S.C. § 3553	4	1.1%
Below Guideline Range with Booker/18 U.S.C. § 3553	89	25.1%
All Remaining Cases Below Guideline Range	2	0.6%

### SENTENCING INFORMATION BY PRIMARY OFFENSE<sup>5</sup>

	TOTAL	Robbery	Larceny	arceny Embezlmnt Fraud Drug Trafck Cou	Counterftng	Counterftng Firearms	Immigratn All Other	All Other		
	355	10	2	3	63	149	3	49	10	66
CASES INVOLVING PRISON <sup>6</sup>										
<b>Total Receiving Prison</b>	290	10	0	2	37	132	2	41	10	56
Prison	271	9	0	1	29	130	2	41	9	50
Prison/Community Split	19	1	0	1	8	2	0	0	1	6
Prison Term Ordered										
Up to 12 Months	36	0	0	1	14	3	0	1	2	15
13-24 Months	57	1	0	1	8	23	1	8	4	11
25-36 Months	36	0	0	0	9	19	0	5	0	3
37-60 Months	65	4	0	0	3	35	1	8	0	14
Over 60 Months	84	5	0	0	2	48	0	16	0	13
Mean Sentence	58	77	-	-	22	68	-	66	10	59
Median Sentence	44	62	-	-	20	57	-	56	13	35
CASES INVOLVING PROBATION										
Total Receiving Probation	65	0	2	1	26	17	1	8	0	10
Probation Only	36	0	1	1	17	7	0	5	0	5
Probation and Confinement	29	0	1	0	9	10	1	3	0	5
CASES INVOLVING FINES AND RESTITUTION <sup>7</sup> Total Receiving Fines and										
Restitution	110	8	2	3	52	12	3	6	1	23
Median Dollar Amount	\$52,879	\$3,291	-	\$124,966	\$64,595	\$10,534	-	\$750	-	\$41,000



#### Gender, Race, and Ethnicity<sup>1</sup>

TO		AL	Ma	ale	Female		
TOTAL	977	100.0%	915	93.7%	62	6.3%	
White	16	1.6%	14	87.5%	2	12.5%	
Black	16	1.6%	16	100.0%	0	0.0%	
Hispanic	943	96.5%	883	93.6%	60	6.4%	
Other	2	0.2%	2	100.0%	0	0.0%	

#### **Departure Status<sup>2</sup>**

TOTAL	980	100.0%
Sentenced Within Guideline Range	647	66.0%
Upward Departure from Guideline Range	4	0.4%
Upward Departure with Booker/18 U.S.C. § 3553	1	0.1%
Above Guideline Range with Booker/18 U.S.C. § 3553	55	5.6%
All Remaining Cases Above Guideline Range	6	0.6%
§5K1.1 Substantial Assistance Departure	75	7.7%
§5K3.1 Early Disposition Program Departure	10	1.0%
Other Government-Sponsored Below Guideline Range	66	6.7%
Downward Departure from Guideline Range	26	2.7%
Downward Departure with Booker/18 U.S.C. § 3553	4	0.4%
Below Guideline Range with Booker/18 U.S.C. § 3553	79	8.1%
All Remaining Cases Below Guideline Range	7	0.7%

Average Age <sup>3</sup>	Mean	Median
TOTAL	35	33
Male	35	33
Female	38	35
Mode of Conviction <sup>4</sup>		
TOTAL	980	100.0%
Plea	951	97.0%
Trial	29	3.0%

### SENTENCING INFORMATION BY PRIMARY OFFENSE<sup>5</sup>

	TOTAL	Robbery	Larceny	Embezlmnt	Fraud	Drug Trafck	Counterftng	ounterftng Firearms	Immigratn	All Other
	980	2	8	3	56	302	0	309	169	131
CASES INVOLVING PRISON <sup>6</sup>										
<b>Total Receiving Prison</b>	914	1	1	3	41	297	0	304	151	116
Prison	896	1	1	3	39	294	0	291	151	116
Prison/Community Split	18	0	0	0	2	3	0	13	0	0
Prison Term Ordered										
Up to 12 Months	137	0	0	1	11	7	0	20	91	7
13-24 Months	146	0	1	2	14	26	0	56	33	14
25-36 Months	83	1	0	0	3	30	0	34	5	10
37-60 Months	198	0	0	0	8	108	0	59	3	20
Over 60 Months	309	0	0	0	2	117	0	131	0	59
Mean Sentence	58	-	-	10	26	69	-	62	11	85
Median Sentence	46	-	-	12	24	60	-	56	9	64
CASES INVOLVING PROBATION										
<b>Total Receiving Probation</b>	65	1	7	0	15	5	0	5	18	14
Probation Only	57	0	6	0	15	3	0	4	18	11
Probation and Confinement	8	1	1	0	0	2	0	1	0	3
CASES INVOLVING FINES AND RESTITUTION <sup>7</sup> Total Receiving Fines and										
Restitution	101	0	8	3	40	2	0	22	1	25
Median Dollar Amount	\$10,000	-	\$19,340	\$100,000	\$15,480	-	-	\$7,349	-	\$5,935



Average Age <sup>3</sup>	Mean	Median
TOTAL	38	37
Male	38	36
Female	44	45
Mode of Conviction <sup>4</sup>		
TOTAL	99	100.0%
Plea	94	94.9%
Trial	5	5.1%

Gender, Race, and Ethnicity <sup>1</sup>							
	TOT	AL	Ma	ale	Fem	ale	
TOTAL	98	100.0%	91	92.9%	7	7.1%	
White	31	31.6%	29	93.5%	2	6.5%	

Black 14 14.3% 14 100.0% 0.0% 45 Hispanic 45.9% 40 5 88.9% 11.1% Other 8.2% 8 100.0% 0.0%

Departure Status<sup>2</sup>

TOTAL	99	100.0%
Sentenced Within Guideline Range	26	26.3%
Upward Departure from Guideline Range	0	0.0%
Upward Departure with Booker/18 U.S.C. § 3553	0	0.0%
Above Guideline Range with Booker/18 U.S.C. § 3553	1	1.0%
All Remaining Cases Above Guideline Range	0	0.0%
§5K1.1 Substantial Assistance Departure	8	8.1%
§5K3.1 Early Disposition Program Departure	0	0.0%
Other Government-Sponsored Below Guideline Range	21	21.2%
Downward Departure from Guideline Range	0	0.0%
Downward Departure with Booker/18 U.S.C. § 3553	0	0.0%
Below Guideline Range with Booker/18 U.S.C. § 3553	43	43.4%
All Remaining Cases Below Guideline Range	0	0.0%

# SENTENCING INFORMATION BY PRIMARY OFFENSE<sup>5</sup>

	TOTAL	Robbery	obbery Larceny Embezlmnt Fraud Drug Trafck Counterft	Counterftng	g Firearms	Immigratn	All Other			
	99	3	0	0	18	32	0	7	16	23
CASES INVOLVING PRISON <sup>6</sup>										
<b>Total Receiving Prison</b>	83	3	0	0	13	25	0	6	16	20
Prison	74	3	0	0	12	20	0	6	15	18
Prison/Community Split	9	0	0	0	1	5	0	0	1	2
Prison Term Ordered										
Up to 12 Months	13	0	0	0	1	1	0	1	9	1
13-24 Months	21	0	0	0	2	12	0	2	2	3
25-36 Months	10	1	0	0	5	1	0	0	1	2
37-60 Months	18	2	0	0	2	7	0	2	0	5
Over 60 Months	12	0	0	0	2	3	0	0	0	7
Mean Sentence	43	42	-	-	38	37	-	28	8	81
Median Sentence	30	41	-	-	35	24	-	15	7	60
CASES INVOLVING PROBATION										
<b>Total Receiving Probation</b>	16	0	0	0	5	7	0	1	0	3
Probation Only	11	0	0	0	3	6	0	1	0	1
Probation and Confinement	5	0	0	0	2	1	0	0	0	2
CASES INVOLVING FINES AND RESTITUTION <sup>7</sup> Total Receiving Fines and										
Restitution	40	3	0	0	18	5	0	0	1	13
Median Dollar Amount	\$56,896	\$2,561	-	-	\$363,245	-	-	-	-	\$27,864



Average Age <sup>3</sup>	Mean	Median
TOTAL	37	35
Male	37	35
Female	39	37
Mode of Conviction <sup>4</sup>		
TOTAL	709	100.0%
Plea	686	96.8%
Trial	23	3.2%

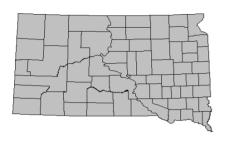
Gender, Race, and Ethnicity <sup>1</sup>	Gender.	Race.	and	Ethnicity <sup>1</sup>
--	---------	-------	-----	------------------------

	ТОТ	AL	Ma	ale	Female		
TOTAL	708	100.0%	606	85.6%	102	14.4%	
White	212	29.9%	165	77.8%	47	22.2%	
Black	380	53.7%	336	88.4%	44	11.6%	
Hispanic	106	15.0%	95	89.6%	11	10.4%	
Other	10	1.4%	10	100.0%	0	0.0%	

TOTAL	706	100.0%
Sentenced Within Guideline Range	404	57.2%
Upward Departure from Guideline Range	10	1.4%
Upward Departure with Booker/18 U.S.C. § 3553	1	0.1%
Above Guideline Range with Booker/18 U.S.C. § 3553	11	1.6%
All Remaining Cases Above Guideline Range	1	0.1%
§5K1.1 Substantial Assistance Departure	90	12.7%
§5K3.1 Early Disposition Program Departure	0	0.0%
Other Government-Sponsored Below Guideline Range	37	5.2%
Downward Departure from Guideline Range	7	1.0%
Downward Departure with Booker/18 U.S.C. § 3553	1	0.1%
Below Guideline Range with Booker/18 U.S.C. § 3553	140	19.8%
All Remaining Cases Below Guideline Range	4	0.6%

# SENTENCING INFORMATION BY PRIMARY OFFENSE<sup>5</sup>

	TOTAL	Robbery	Larceny	Embezlmnt	Fraud	Drug Trafck Counterft	Counterftng	ing Firearms	Immigratn	All Other
	709	6	6	5	93	223	24	179	76	97
CASES INVOLVING PRISON <sup>6</sup>										
<b>Total Receiving Prison</b>	632	6	3	2	57	218	18	175	71	82
Prison	615	6	3	2	51	216	13	175	71	78
Prison/Community Split	17	0	0	0	6	2	5	0	0	4
Prison Term Ordered										
Up to 12 Months	86	0	2	0	11	5	9	4	44	11
13-24 Months	88	1	0	1	21	12	2	20	16	15
25-36 Months	50	0	0	1	7	16	4	12	1	9
37-60 Months	121	2	0	0	9	48	1	53	0	8
Over 60 Months	251	3	0	0	1	129	0	83	1	34
Mean Sentence	73	67	-	-	23	98	16	84	10	79
Median Sentence	51	60	-	-	24	80	11	60	8	42
CASES INVOLVING PROBATION										
<b>Total Receiving Probation</b>	77	0	3	3	36	5	6	4	5	15
Probation Only	54	0	2	2	28	5	3	2	5	7
Probation and Confinement	23	0	1	1	8	0	3	2	0	8
CASES INVOLVING FINES AND RESTITUTION <sup>7</sup> Total Receiving Fines and										
Restitution	162	3	6	4	78	2	14	13	2	40
Median Dollar Amount	\$13,162	\$182	\$58,955	\$55,336	\$31,655	-	\$3,700	\$10,964	-	\$9,599



Average Age <sup>3</sup>	Mean	Median
TOTAL	36	34
Male	36	34
Female	35	33
Mode of Conviction <sup>4</sup>		
TOTAL	496	100.0%
Plea	486	98.0%
Trial	10	2.0%

Gender.	Race.	and	Ethnicity <sup>1</sup>	

	TOTAL		Ma	le	Female		
TOTAL	496	100.0%	402	81.0%	94	19.0%	
White	106	21.4%	89	84.0%	17	16.0%	
Black	21	4.2%	18	85.7%	3	14.3%	
Hispanic	72	14.5%	62	86.1%	10	13.9%	
Other	297	59.9%	233	78.5%	64	21.5%	

TOTAL	495	100.0%
Sentenced Within Guideline Range	302	61.0%
Upward Departure from Guideline Range	6	1.2%
Upward Departure with Booker/18 U.S.C. § 3553	6	1.2%
Above Guideline Range with Booker/18 U.S.C. § 3553	9	1.8%
All Remaining Cases Above Guideline Range	1	0.2%
§5K1.1 Substantial Assistance Departure	18	3.6%
§5K3.1 Early Disposition Program Departure	7	1.4%
Other Government-Sponsored Below Guideline Range	29	5.9%
Downward Departure from Guideline Range	17	3.4%
Downward Departure with Booker/18 U.S.C. § 3553	3	0.6%
Below Guideline Range with Booker/18 U.S.C. § 3553	97	19.6%
All Remaining Cases Below Guideline Range	0	0.0%

# SENTENCING INFORMATION BY PRIMARY OFFENSE<sup>5</sup>

_	TOTAL	Robbery	Larceny	Embezlmnt	Fraud	Drug Trafck	Counterftng	Firearms	Immigratn	All Other
	496	3	13	9	18	99	5	53	39	257
CASES INVOLVING PRISON <sup>6</sup>										
<b>Total Receiving Prison</b>	430	3	7	3	10	96	5	48	39	219
Prison	403	3	7	3	10	92	4	43	39	202
Prison/Community Split	27	0	0	0	0	4	1	5	0	17
Prison Term Ordered										
Up to 12 Months	124	0	5	2	2	15	4	8	30	58
13-24 Months	85	1	1	0	0	9	1	13	2	58
25-36 Months	47	0	1	0	3	5	0	6	0	32
37-60 Months	53	1	0	0	3	16	0	10	0	23
Over 60 Months	92	1	0	0	0	47	0	9	0	35
Mean Sentence	49	47	12	-	30	87	8	41	4	44
Median Sentence	24	46	6	-	29	63	6	28	3	24
CASES INVOLVING PROBATION										
<b>Total Receiving Probation</b>	64	0	6	6	7	3	0	5	0	37
Probation Only	56	0	6	6	5	1	0	5	0	33
Probation and Confinement	8	0	0	0	2	2	0	0	0	4
CASES INVOLVING FINES AND RESTITUTION <sup>7</sup> Total Receiving Fines and										
Restitution	167	3	11	9	10	49	4	8	0	73
Median Dollar Amount	\$1,743	\$1,743	\$8,160	\$5,060	\$20,275	\$1,000	\$1,917	\$2,470	-	\$5,414



Average Age <sup>3</sup>	Mean	Median
TOTAL	38	37
Male	39	37
Female	38	37
<b>Mode of Conviction</b> <sup>4</sup>		
TOTAL	639	100.0%
Plea	619	96.9%
Trial	20	3.1%

Gender, Race, and Ethnicity <sup>1</sup>	Gender.	Race.	and	Ethnicity <sup>1</sup>
--	---------	-------	-----	------------------------

	TOT	TOTAL		ıle	Female		
TOTAL	639	100.0%	524	82.0%	115	18.0%	
White	428	67.0%	329	76.9%	99	23.1%	
Black	145	22.7%	137	94.5%	8	5.5%	
Hispanic	62	9.7%	54	87.1%	8	12.9%	
Other	4	0.6%	4	100.0%	0	0.0%	

TOTAL	637	100.0%
Sentenced Within Guideline Range	304	47.7%
Upward Departure from Guideline Range	2	0.3%
Upward Departure with Booker/18 U.S.C. § 3553	1	0.2%
Above Guideline Range with Booker/18 U.S.C. § 3553	14	2.2%
All Remaining Cases Above Guideline Range	0	0.0%
§5K1.1 Substantial Assistance Departure	175	27.5%
§5K3.1 Early Disposition Program Departure	0	0.0%
Other Government-Sponsored Below Guideline Range	55	8.6%
Downward Departure from Guideline Range	9	1.4%
Downward Departure with Booker/18 U.S.C. § 3553	2	0.3%
Below Guideline Range with Booker/18 U.S.C. § 3553	73	11.5%
All Remaining Cases Below Guideline Range	2	0.3%

# SENTENCING INFORMATION BY PRIMARY OFFENSE<sup>5</sup>

	TOTAL	Robbery	Larceny	Embezlmnt	Fraud	Drug Trafck	Counterftng	Firearms	Immigratn	All Other
	639	4	4	3	29	330	2	139	23	105
CASES INVOLVING PRISON <sup>6</sup>										
<b>Total Receiving Prison</b>	595	4	2	0	22	317	2	137	23	88
Prison	584	4	1	0	20	316	2	136	22	83
Prison/Community Split	11	0	1	0	2	1	0	1	1	5
Prison Term Ordered										
Up to 12 Months	30	0	2	0	4	1	0	1	12	10
13-24 Months	64	0	0	0	6	17	2	12	9	18
25-36 Months	61	1	0	0	6	29	0	12	1	12
37-60 Months	126	0	0	0	6	70	0	40	0	10
Over 60 Months	310	3	0	0	0	200	0	72	0	35
Mean Sentence	89	121	-	-	28	101	-	88	12	81
Median Sentence	65	143	-	-	29	87	-	64	8	37
CASES INVOLVING PROBATION										
<b>Total Receiving Probation</b>	44	0	2	3	7	13	0	2	0	17
Probation Only	30	0	2	3	6	8	0	2	0	9
Probation and Confinement	14	0	0	0	1	5	0	0	0	8
CASES INVOLVING FINES AND RESTITUTION <sup>7</sup> Total Receiving Fines and										
Restitution	80	2	4	3	23	0	1	11	1	35
Median Dollar Amount	\$17,500	-	\$33,903	\$20,000	\$139,943	-	-	\$5,756	-	\$6,500



Average Age <sup>3</sup>	Mean	Median
TOTAL	37	36
Male	37	35
Female	39	37
Mode of Conviction <sup>4</sup>		
TOTAL	269	100.0%
Plea	263	97.8%
Trial	6	2.2%

	TOTAL			le	Female		
TOTAL	243	100.0%	207	85.2%	36	14.8%	
White	78	32.1%	60	76.9%	18	23.1%	
Black	110	45.3%	94	85.5%	16	14.5%	
Hispanic	52	21.4%	51	98.1%	1	1.9%	
Other	3	1.2%	2	66.7%	1	33.3%	

TOTAL	237	100.0%
Sentenced Within Guideline Range	58	24.5%
Upward Departure from Guideline Range	2	0.8%
Upward Departure with Booker/18 U.S.C. § 3553	0	0.0%
Above Guideline Range with Booker/18 U.S.C. § 3553	3	1.3%
All Remaining Cases Above Guideline Range	0	0.0%
§5K1.1 Substantial Assistance Departure	50	21.1%
§5K3.1 Early Disposition Program Departure	0	0.0%
Other Government-Sponsored Below Guideline Range	68	28.7%
Downward Departure from Guideline Range	1	0.4%
Downward Departure with Booker/18 U.S.C. § 3553	1	0.4%
Below Guideline Range with Booker/18 U.S.C. § 3553	53	22.4%
All Remaining Cases Below Guideline Range	1	0.4%

# SENTENCING INFORMATION BY PRIMARY OFFENSE<sup>5</sup>

_	TOTAL	Robbery	Larceny	Embezlmnt	Fraud	Drug Trafck	Counterftng	Firearms	Immigratn	All Other
	269	10	6	2	40	77	5	39	27	63
CASES INVOLVING PRISON <sup>6</sup>										
<b>Total Receiving Prison</b>	236	10	2	2	34	74	4	38	27	45
Prison	211	8	2	2	31	63	3	34	27	41
Prison/Community Split	25	2	0	0	3	11	1	4	0	4
Prison Term Ordered										
Up to 12 Months	43	0	1	0	8	1	1	0	9	23
13-24 Months	44	1	0	2	12	9	1	3	8	8
25-36 Months	19	0	0	0	6	2	1	3	4	3
37-60 Months	25	4	0	0	4	9	0	7	0	1
Over 60 Months	84	5	0	0	1	46	0	23	0	9
Mean Sentence	79	66	-	-	21	108	17	114	15	86
Median Sentence	37	60	-	-	18	100	18	97	12	11
CASES INVOLVING PROBATION										
Total Receiving Probation	16	0	1	0	6	3	1	1	0	4
Probation Only	7	0	1	0	3	1	0	1	0	1
Probation and Confinement	9	0	0	0	3	2	1	0	0	3
CASES INVOLVING FINES AND RESTITUTION <sup>7</sup> Total Receiving Fines and										
Restitution	108	6	6	2	36	4	5	5	1	43
Median Dollar Amount	\$9,115	\$9,817	\$1,150	-	\$228,182	-	\$9,920	\$8,276	-	\$500



Average Age <sup>3</sup>	Mean	Median
TOTAL	36	34
Male	35	34
Female	39	38
Mode of Conviction <sup>4</sup>		
TOTAL	385	100.0%
Plea	365	94.8%
Trial	20	5.2%

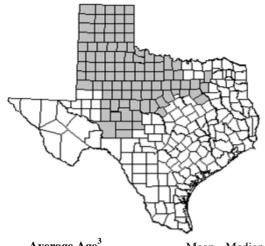
Gender	Race.	and Ethnicity <sup>1</sup>	

	TOTAL			ale	Female		
TOTAL	385	100.0%	329	85.5%	56	14.5%	
White	94	24.4%	78	83.0%	16	17.0%	
Black	269	69.9%	233	86.6%	36	13.4%	
Hispanic	21	5.5%	17	81.0%	4	19.0%	
Other	1	0.3%	1	100.0%	0	0.0%	

TOTAL	384	100.0%
Sentenced Within Guideline Range	183	47.7%
Upward Departure from Guideline Range	0	0.0%
Upward Departure with Booker/18 U.S.C. § 3553	0	0.0%
Above Guideline Range with Booker/18 U.S.C. § 3553	5	1.3%
All Remaining Cases Above Guideline Range	0	0.0%
§5K1.1 Substantial Assistance Departure	63	16.4%
§5K3.1 Early Disposition Program Departure	0	0.0%
Other Government-Sponsored Below Guideline Range	44	11.5%
Downward Departure from Guideline Range	1	0.3%
Downward Departure with Booker/18 U.S.C. § 3553	2	0.5%
Below Guideline Range with Booker/18 U.S.C. § 3553	85	22.1%
All Remaining Cases Below Guideline Range	1	0.3%

# SENTENCING INFORMATION BY PRIMARY OFFENSE<sup>5</sup>

	TOTAL	Robbery	Larceny	Embezlmnt	Fraud	Drug Trafck	Counterftng	Firearms	Immigratn	All Other
	385	3	14	2	46	104	11	149	3	53
CASES INVOLVING PRISON <sup>6</sup>										
<b>Total Receiving Prison</b>	359	3	11	2	34	99	9	149	2	50
Prison	335	3	7	2	28	94	8	145	2	46
Prison/Community Split	24	0	4	0	6	5	1	4	0	4
Prison Term Ordered										
Up to 12 Months	40	0	6	1	8	5	1	5	2	12
13-24 Months	50	0	2	1	8	9	5	17	0	8
25-36 Months	31	0	1	0	8	0	0	13	0	9
37-60 Months	70	1	0	0	2	16	1	46	0	4
Over 60 Months	154	2	0	0	5	69	1	66	0	11
Mean Sentence	83	184	9	-	38	95	35	83	-	113
Median Sentence	51	70	6	-	24	96	23	57	-	30
CASES INVOLVING PROBATION										
<b>Total Receiving Probation</b>	26	0	3	0	12	5	2	0	1	3
Probation Only	14	0	3	0	7	0	1	0	1	2
Probation and Confinement	12	0	0	0	5	5	1	0	0	1
CASES INVOLVING FINES AND RESTITUTION <sup>7</sup> Total Receiving Fines and										
Restitution	73	2	10	2	32	1	8	6	0	12
Median Dollar Amount	\$52,268	-	\$64,839	-	\$104,964	-	\$19,940	\$2,886	-	\$2,886



Average Age <sup>3</sup>	Mean	Median
TOTAL	36	34
Male	36	34
Female	37	35

1,430	100.0%
1,391	97.3%
39	2.7%
	1,391

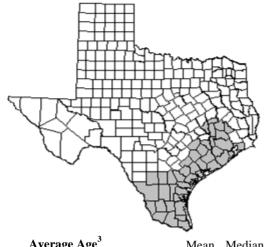
Gender	Race	and	Ethnicity <sup>1</sup>
Genuel.	Nace.	anu	Eumucity

	TOT	AL	Ma	le	Female		
TOTAL	1,426	100.0%	1,213	85.1%	213	14.9%	
White	373	26.2%	279	74.8%	94	25.2%	
Black	280	19.6%	239	85.4%	41	14.6%	
Hispanic	737	51.7%	665	90.2%	72	9.8%	
Other	36	2.5%	30	83.3%	6	16.7%	

TOTAL	1,428	100.0%
Sentenced Within Guideline Range	886	62.0%
Upward Departure from Guideline Range	5	0.4%
Upward Departure with Booker/18 U.S.C. § 3553	7	0.5%
Above Guideline Range with Booker/18 U.S.C. § 3553	67	4.7%
All Remaining Cases Above Guideline Range	0	0.0%
§5K1.1 Substantial Assistance Departure	187	13.1%
§5K3.1 Early Disposition Program Departure	1	0.1%
Other Government-Sponsored Below Guideline Range	34	2.4%
Downward Departure from Guideline Range	21	1.5%
Downward Departure with Booker/18 U.S.C. § 3553	7	0.5%
Below Guideline Range with Booker/18 U.S.C. § 3553	211	14.8%
All Remaining Cases Below Guideline Range	2	0.1%

# SENTENCING INFORMATION BY PRIMARY OFFENSE<sup>5</sup>

_	TOTAL	Robbery	Larceny	Embezlmnt	Fraud	Drug Trafck	Counterftng	Firearms Immigratn	Immigratn	All Other
	1,430	30	20	5	90	585	7	260	227	206
CASES INVOLVING PRISON <sup>6</sup>										
<b>Total Receiving Prison</b>	1,362	29	12	4	69	579	6	255	227	181
Prison	1,357	28	12	4	66	579	6	254	227	181
Prison/Community Split	5	1	0	0	3	0	0	1	0	0
Prison Term Ordered										
Up to 12 Months	97	0	4	2	13	5	1	5	52	15
13-24 Months	182	1	4	1	13	15	0	26	92	30
25-36 Months	139	2	2	0	12	20	2	47	36	18
37-60 Months	260	11	2	1	14	83	2	77	31	39
Over 60 Months	670	15	0	0	16	455	1	100	8	75
Mean Sentence	99	90	19	17	51	141	65	80	24	107
Median Sentence	60	70	15	11	33	121	41	57	20	60
CASES INVOLVING PROBATION										
<b>Total Receiving Probation</b>	68	1	8	1	21	6	1	5	0	25
Probation Only	57	1	8	1	19	6	1	5	0	16
Probation and Confinement	11	0	0	0	2	0	0	0	0	9
CASES INVOLVING FINES AND RESTITUTION <sup>7</sup> Total Receiving Fines and										
Restitution	213	20	15	3	79	9	6	31	2	48
Median Dollar Amount	\$37,069	\$14,022	\$17,204	\$5,222	\$219,109	\$6,720	\$7,188	\$10,450	-	\$24,293



Average Age <sup>3</sup>	Mean	Median
TOTAL	36	35
Male	36	35
Female	35	33
Mode of Conviction <sup>4</sup>		
TOTAL	6,635	100.0%
Plea	6 563	98 9%

Trial

Conder	Race	and	Ethnicity <sup>1</sup>
Genuel,	nace,	anu	Eumicity

TOTAL			Ma	le	Female		
TOTAL	6,594	100.0%	5,840	88.6%	754	11.4%	
White	278	4.2%	195	70.1%	83	29.9%	
Black	219	3.3%	180	82.2%	39	17.8%	
Hispanic	6,067	92.0%	5,442	89.7%	625	10.3%	
Other	30	0.5%	23	76.7%	7	23.3%	

#### **Departure Status<sup>2</sup>**

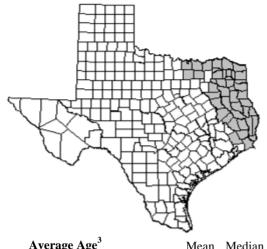
TOTAL	6,629	100.0%
Sentenced Within Guideline Range	4,237	63.9%
Upward Departure from Guideline Range	93	1.4%
Upward Departure with Booker/18 U.S.C. § 3553	18	0.3%
Above Guideline Range with Booker/18 U.S.C. § 3553	134	2.0%
All Remaining Cases Above Guideline Range	6	0.1%
§5K1.1 Substantial Assistance Departure	412	6.2%
§5K3.1 Early Disposition Program Departure	395	6.0%
Other Government-Sponsored Below Guideline Range	68	1.0%
Downward Departure from Guideline Range	439	6.6%
Downward Departure with Booker/18 U.S.C. § 3553	13	0.2%
Below Guideline Range with Booker/18 U.S.C. § 3553	802	12.1%
All Remaining Cases Below Guideline Range	12	0.2%

# SENTENCING INFORMATION BY PRIMARY OFFENSE<sup>5</sup>

72

1.1%

	TOTAL	Robbery	Larceny	Embezlmnt	Fraud	Drug Trafck	Counterftng	ftng Firearms	Immigratn	All Other
	6,635	6	6	3	148	1,011	9	255	4,913	284
CASES INVOLVING PRISON <sup>6</sup>										
<b>Total Receiving Prison</b>	6,490	6	5	1	130	1,001	9	246	4,823	269
Prison	6,361	6	5	1	116	988	8	235	4,749	253
Prison/Community Split	129	0	0	0	14	13	1	11	74	16
Prison Term Ordered										
Up to 12 Months	1,493	0	2	0	23	17	2	29	1,370	50
13-24 Months	2,676	1	2	1	39	177	3	72	2,316	65
25-36 Months	798	0	0	0	21	129	0	29	599	20
37-60 Months	750	2	1	0	20	286	3	49	356	33
Over 60 Months	646	3	0	0	23	386	1	63	73	97
Mean Sentence	31	93	21	-	43	67	31	51	19	81
Median Sentence	18	65	15	-	27	57	24	30	16	36
CASES INVOLVING PROBATION										
<b>Total Receiving Probation</b>	145	0	1	2	18	10	0	9	90	15
Probation Only	86	0	1	1	15	6	0	5	46	12
Probation and Confinement	59	0	0	1	3	4	0	4	44	3
CASES INVOLVING FINES AND RESTITUTION <sup>7</sup> Total Receiving Fines and										
Restitution	319	5	3	3	123	28	6	31	59	61
Median Dollar Amount	\$36,000	\$7,600	\$13,877	\$1,618	\$548,326	\$5,000	\$434,225	\$19,470	\$2,500	\$18,750



Average Age <sup>3</sup>	Mean	Median
TOTAL	38	36
Male	37	36
Female	39	38
Mode of Conviction <sup>4</sup>		
TOTAL	795	100.0%

Plea

Trial

				1	
Gender.	Race	and	Eth	nicity¹	

TOTAL			Ma	ıle	Female		
TOTAL	791	100.0%	666	84.2%	125	15.8%	
White	232	29.3%	175	75.4%	57	24.6%	
Black	226	28.6%	195	86.3%	31	13.7%	
Hispanic	319	40.3%	285	89.3%	34	10.7%	
Other	14	1.8%	11	78.6%	3	21.4%	

#### **Departure Status<sup>2</sup>**

TOTAL	794	100.0%
Sentenced Within Guideline Range	493	62.1%
Upward Departure from Guideline Range	7	0.9%
Upward Departure with Booker/18 U.S.C. § 3553	0	0.0%
Above Guideline Range with Booker/18 U.S.C. § 3553	19	2.4%
All Remaining Cases Above Guideline Range	1	0.1%
§5K1.1 Substantial Assistance Departure	25	3.1%
§5K3.1 Early Disposition Program Departure	0	0.0%
Other Government-Sponsored Below Guideline Range	206	25.9%
Downward Departure from Guideline Range	2	0.3%
Downward Departure with Booker/18 U.S.C. § 3553	1	0.1%
Below Guideline Range with Booker/18 U.S.C. § 3553	40	5.0%
All Remaining Cases Below Guideline Range	0	0.0%

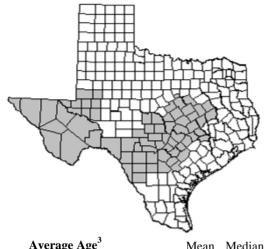
# SENTENCING INFORMATION BY PRIMARY OFFENSE<sup>5</sup>

774

21

2.6%

		Robbery	Larceny	Embezlmnt	Fraud	Drug Trafck	Counterftng	Firearms	Immigratn	All Other
	795	9	15	4	68	412	4	91	51	141
CASES INVOLVING PRISON <sup>6</sup>										
<b>Total Receiving Prison</b>	720	8	7	3	43	406	4	88	50	111
Prison	713	8	7	2	41	404	3	87	50	111
Prison/Community Split	7	0	0	1	2	2	1	1	0	0
Prison Term Ordered										
Up to 12 Months	49	0	2	1	8	5	1	1	22	9
13-24 Months	86	1	2	1	11	14	2	6	16	33
25-36 Months	53	1	1	0	4	14	0	15	10	8
37-60 Months	146	4	2	0	16	78	1	23	1	21
Over 60 Months	382	2	0	1	3	294	0	43	0	39
Mean Sentence	97	47	24	42	33	120	18	90	16	90
Median Sentence	70	42	24	20	30	108	17	60	13	46
CASES INVOLVING PROBATION										
<b>Total Receiving Probation</b>	75	1	8	1	25	6	0	3	1	30
Probation Only	68	1	8	1	23	6	0	3	1	25
Probation and Confinement	7	0	0	0	2	0	0	0	0	5
CASES INVOLVING FINES AND RESTITUTION <sup>7</sup> Total Receiving Fines and										
Restitution	143	9	12	4	63	6	3	7	2	37
Median Dollar Amount	\$36,622	\$58,376	\$775,348	\$191,858	\$82,078	\$2,000	\$900	\$12,567	-	\$8,879



Average Age <sup>3</sup>	Mean	Median
TOTAL	35	33
Male	35	34
Female	33	31
Mode of Conviction <sup>4</sup>		
TOTAL	6,612	100.0%
Plea	6 5 5 6	99.2%

Trial

Gender.	Dogo	and	Ethn	ioity,1
Gender.	Kace.	ana	Lum	icity

	TOT	AL	Ma	le	Fen	nale
TOTAL	6,524	100.0%	5,751	88.2%	773	11.8%
White	381	5.8%	283	74.3%	98	25.7%
Black	289	4.4%	246	85.1%	43	14.9%
Hispanic	5,825	89.3%	5,200	89.3%	625	10.7%
Other	29	0.4%	22	75.9%	7	24.1%

#### **Departure Status<sup>2</sup>**

TOTAL	6,532	100.0%
Sentenced Within Guideline Range	4,515	69.1%
Upward Departure from Guideline Range	5	0.1%
Upward Departure with Booker/18 U.S.C. § 3553	3	0.0%
Above Guideline Range with Booker/18 U.S.C. § 3553	223	3.4%
All Remaining Cases Above Guideline Range	13	0.2%
§5K1.1 Substantial Assistance Departure	387	5.9%
§5K3.1 Early Disposition Program Departure	212	3.2%
Other Government-Sponsored Below Guideline Range	148	2.3%
Downward Departure from Guideline Range	151	2.3%
Downward Departure with Booker/18 U.S.C. § 3553	17	0.3%
Below Guideline Range with Booker/18 U.S.C. § 3553	787	12.0%
All Remaining Cases Below Guideline Range	71	1.1%

# SENTENCING INFORMATION BY PRIMARY OFFENSE<sup>5</sup>

56

0.8%

_	TOTAL	Robbery	Larceny	Embezlmnt	Fraud	Drug Trafck	Counterftng	Firearms	Immigratn	All Other
	6,612	23	19	15	184	1,626	12	313	3,965	455
CASES INVOLVING PRISON <sup>6</sup>										
<b>Total Receiving Prison</b>	5,907	23	8	5	136	1,521	9	306	3,552	347
Prison	5,780	23	8	4	132	1,455	9	301	3,520	328
Prison/Community Split	127	0	0	1	4	66	0	5	32	19
Prison Term Ordered										
Up to 12 Months	2,678	0	6	3	38	247	2	29	2,237	116
13-24 Months	1,389	4	2	2	25	344	4	74	855	79
25-36 Months	411	1	0	0	10	135	1	48	191	25
37-60 Months	535	5	0	0	10	307	2	70	111	30
Over 60 Months	684	13	0	0	13	478	0	83	14	83
Mean Sentence	30	95	7	10	34	57	21	52	12	60
Median Sentence	12	72	7	12	18	37	18	37	8	18
CASES INVOLVING PROBATION										
Total Receiving Probation	702	0	11	10	48	105	3	7	410	108
Probation Only	610	0	11	8	43	54	2	6	383	103
Probation and Confinement	92	0	0	2	5	51	1	1	27	5
CASES INVOLVING FINES AND RESTITUTION <sup>7</sup> Total Receiving Fines and										
Restitution	875	21	16	12	104	268	6	72	181	195
Median Dollar Amount	\$2,000	\$4,022	\$1,333	\$52,760	\$59,077	\$2,000	\$705	\$3,000	\$1,000	\$1,500



Average Age <sup>3</sup>	Mean	Median
TOTAL	35	33
Male	34	33
Female	40	39
Mode of Conviction <sup>4</sup>		
TOTAL	734	100.0%
Plea	725	98.8%
Trial	9	1.2%

Gender.	Race.	and	Ethnicity <sup>1</sup>

	TOT	AL	Ma	le	Fem	ale
TOTAL	731	100.0%	666	91.1%	65	8.9%
White	231	31.6%	197	85.3%	34	14.7%
Black	21	2.9%	17	81.0%	4	19.0%
Hispanic	439	60.1%	417	95.0%	22	5.0%
Other	40	5.5%	35	87.5%	5	12.5%

TOTAL	726	100.0%
Sentenced Within Guideline Range	209	28.8%
Upward Departure from Guideline Range	7	1.0%
Upward Departure with Booker/18 U.S.C. § 3553	0	0.0%
Above Guideline Range with Booker/18 U.S.C. § 3553	9	1.2%
All Remaining Cases Above Guideline Range	0	0.0%
§5K1.1 Substantial Assistance Departure	26	3.6%
§5K3.1 Early Disposition Program Departure	232	32.0%
Other Government-Sponsored Below Guideline Range	143	19.7%
Downward Departure from Guideline Range	6	0.8%
Downward Departure with Booker/18 U.S.C. § 3553	2	0.3%
Below Guideline Range with Booker/18 U.S.C. § 3553	91	12.5%
All Remaining Cases Below Guideline Range	1	0.1%

# SENTENCING INFORMATION BY PRIMARY OFFENSE<sup>5</sup>

_	TOTAL	Robbery	Larceny	Embezlmnt	Fraud	Drug Trafck	Counterftng	Firearms Immigratn	All Other	
	734	10	6	2	52	139	0	111	303	111
CASES INVOLVING PRISON <sup>6</sup>										
<b>Total Receiving Prison</b>	568	10	3	2	34	130	0	103	206	80
Prison	566	10	3	1	34	130	0	103	206	79
Prison/Community Split	2	0	0	1	0	0	0	0	0	1
Prison Term Ordered										
Up to 12 Months	153	1	1	2	4	7	0	5	122	11
13-24 Months	105	1	2	0	7	18	0	21	44	12
25-36 Months	56	2	0	0	5	17	0	15	10	7
37-60 Months	91	1	0	0	6	37	0	29	4	14
Over 60 Months	107	4	0	0	5	46	0	25	0	27
Mean Sentence	44	56	15	-	40	66	-	53	10	80
Median Sentence	24	46	18	-	33	57	-	38	6	54
CASES INVOLVING PROBATION										
<b>Total Receiving Probation</b>	159	0	3	0	11	9	0	8	97	31
Probation Only	152	0	3	0	10	6	0	7	97	29
Probation and Confinement	7	0	0	0	1	3	0	1	0	2
CASES INVOLVING FINES AND RESTITUTION <sup>7</sup> Total Receiving Fines and										
Restitution	101	9	4	1	32	6	0	8	0	41
Median Dollar Amount	\$9,712	\$1,538	\$14,241	-	\$99,354	\$10,000	-	\$2,483	-	\$3,000



Average Age <sup>3</sup>	Mean	Median
TOTAL	36	33
Male	36	32
Female	37	34
Mode of Conviction <sup>4</sup>		
TOTAL	178	100.0%
Plea	175	98.3%
Trial	3	1.7%

	TOTAL		Ma	le	Female		
TOTAL	178	100.0%	143	80.3%	35	19.7%	
White	95	53.4%	65	68.4%	30	31.6%	
Black	50	28.1%	47	94.0%	3	6.0%	
Hispanic	24	13.5%	23	95.8%	1	4.2%	
Other	9	5.1%	8	88.9%	1	11.1%	

TOTAL	178	100.0%
Sentenced Within Guideline Range	34	19.1%
Upward Departure from Guideline Range	0	0.0%
Upward Departure with Booker/18 U.S.C. § 3553	0	0.0%
Above Guideline Range with Booker/18 U.S.C. § 3553	4	2.2%
All Remaining Cases Above Guideline Range	0	0.0%
§5K1.1 Substantial Assistance Departure	29	16.3%
§5K3.1 Early Disposition Program Departure	0	0.0%
Other Government-Sponsored Below Guideline Range	53	29.8%
Downward Departure from Guideline Range	0	0.0%
Downward Departure with Booker/18 U.S.C. § 3553	2	1.1%
Below Guideline Range with Booker/18 U.S.C. § 3553	56	31.5%
All Remaining Cases Below Guideline Range	0	0.0%

# SENTENCING INFORMATION BY PRIMARY OFFENSE<sup>5</sup>

_	TOTAL	Robbery	Larceny	Embezlmnt	Fraud	Drug Trafck	Counterftng	Firearms	Immigratn	All Other
	178	4	0	0	13	104	0	9	22	26
CASES INVOLVING PRISON <sup>6</sup>										
<b>Total Receiving Prison</b>	167	4	0	0	11	104	0	8	20	20
Prison	154	4	0	0	9	97	0	8	18	18
Prison/Community Split	13	0	0	0	2	7	0	0	2	2
Prison Term Ordered										
Up to 12 Months	30	0	0	0	1	13	0	2	7	7
13-24 Months	31	0	0	0	4	18	0	3	1	5
25-36 Months	25	1	0	0	2	21	0	0	0	1
37-60 Months	18	1	0	0	0	15	0	0	0	2
Over 60 Months	27	2	0	0	0	20	0	2	0	3
Mean Sentence	41	82	-	-	18	44	-	47	5	46
Median Sentence	30	58	-	-	14	36	-	15	4	17
CASES INVOLVING										
PROBATION		0			•	0	0		2	
Total Receiving Probation	11	0	0	0	2	0	0	1	2	6
Probation Only	10	0	0	0	2	0	0	0	2	6
Probation and Confinement	1	0	0	0	0	0	0	1	0	0
CASES INVOLVING FINES										
AND RESTITUTION <sup>7</sup>										
Total Receiving Fines and										
Restitution	40	3	0	0	11	9	0	2	7	8
Median Dollar Amount	\$25,363	\$4,215	-	-	\$77,132	\$6,000	-	-	\$24,200	\$15,000



Gender,	Race,	and	Ethnicity 1	
			TO TO A T	

TO		AL	Ma	ale	Female	
TOTAL	74	100.0%	52	70.3%	22	29.7%
White	5	6.8%	3	60.0%	2	40.0%
Black	50	67.6%	33	66.0%	17	34.0%
Hispanic	18	24.3%	15	83.3%	3	16.7%
Other	1	1.4%	1	100.0%	0	0.0%

TOTAL	73	100.0%
Sentenced Within Guideline Range	48	65.8%
Upward Departure from Guideline Range	0	0.0%
Upward Departure with Booker/18 U.S.C. § 3553	0	0.0%
Above Guideline Range with Booker/18 U.S.C. § 3553	1	1.4%
All Remaining Cases Above Guideline Range	2	2.7%
§5K1.1 Substantial Assistance Departure	11	15.1%
§5K3.1 Early Disposition Program Departure	0	0.0%
Other Government-Sponsored Below Guideline Range	2	2.7%
Downward Departure from Guideline Range	0	0.0%
Downward Departure with Booker/18 U.S.C. § 3553	0	0.0%
Below Guideline Range with Booker/18 U.S.C. § 3553	2	2.7%
All Remaining Cases Below Guideline Range	7	9.6%

Average Age <sup>3</sup>	Mean	Median
TOTAL	33	32
Male	34	34
Female	30	30
Mode of Conviction <sup>4</sup>		
TOTAL	74	100.0%
Plea	68	91.9%
Trial	6	8.1%

SENTENCING INFORMATION BY PRIMARY OFFENSE<sup>5</sup>

	TOTAL	Robbery	Larceny	Embezlmnt	Fraud	Drug Trafck	Counterftng	Firearms	Immigratn	All Other
	74	0	1	0	1	32	0	18	3	19
CASES INVOLVING PRISON <sup>6</sup>										
<b>Total Receiving Prison</b>	72	0	1	0	1	32	0	18	3	17
Prison	70	0	1	0	1	32	0	18	3	15
Prison/Community Split	2	0	0	0	0	0	0	0	0	2
Prison Term Ordered										
Up to 12 Months	19	0	0	0	0	6	0	3	2	8
13-24 Months	14	0	0	0	1	4	0	7	1	1
25-36 Months	12	0	1	0	0	3	0	4	0	4
37-60 Months	12	0	0	0	0	10	0	0	0	2
Over 60 Months	15	0	0	0	0	9	0	4	0	2
Mean Sentence	44	-	-	-	-	58	-	37	15	34
Median Sentence	27	-	-	-	-	44	-	23	12	18
CASES INVOLVING PROBATION										
<b>Total Receiving Probation</b>	2	0	0	0	0	0	0	0	0	2
Probation Only	1	0	0	0	0	0	0	0	0	1
Probation and Confinement	1	0	0	0	0	0	0	0	0	1
CASES INVOLVING FINES AND RESTITUTION <sup>7</sup> Total Receiving Fines and										
Restitution	19	0	1	0	1	3	0	7	0	7
Median Dollar Amount	\$1,000	-	-	-	-	\$1,000	-	\$3,000	-	\$1,000



Average Age <sup>3</sup>	Mean	Median
TOTAL	35	33
Male	35	32
Female	36	35
Mode of Conviction <sup>4</sup>		
TOTAL	1,181	100.0%
Plea	1,126	95.3%
Trial	55	4.7%

	Gender,	Race,	and	Ethnicity <sup>1</sup>
--	---------	-------	-----	------------------------

	TOTAL		Ma	le	Female		
TOTAL	1,081	100.0%	883	81.7%	198	18.3%	
White	352	32.6%	259	73.6%	93	26.4%	
Black	505	46.7%	423	83.8%	82	16.2%	
Hispanic	180	16.7%	164	91.1%	16	8.9%	
Other	44	4.1%	37	84.1%	7	15.9%	

TOTAL	1,175	100.0%
Sentenced Within Guideline Range	779	66.3%
Upward Departure from Guideline Range	9	0.8%
Upward Departure with Booker/18 U.S.C. § 3553	3	0.3%
Above Guideline Range with Booker/18 U.S.C. § 3553	20	1.7%
All Remaining Cases Above Guideline Range	2	0.2%
§5K1.1 Substantial Assistance Departure	37	3.1%
§5K3.1 Early Disposition Program Departure	0	0.0%
Other Government-Sponsored Below Guideline Range	42	3.6%
Downward Departure from Guideline Range	25	2.1%
Downward Departure with Booker/18 U.S.C. § 3553	15	1.3%
Below Guideline Range with Booker/18 U.S.C. § 3553	239	20.3%
All Remaining Cases Below Guideline Range	4	0.3%

#### SENTENCING INFORMATION BY PRIMARY OFFENSE<sup>5</sup>

	TOTAL	Robbery	Larceny	Embezlmnt	Fraud	Drug Trafck	Counterftng	Firearms	Immigratn	All Other
	1,181	1	54	18	151	209	5	139	81	523
CASES INVOLVING PRISON <sup>6</sup>										
<b>Total Receiving Prison</b>	803	1	20	6	130	205	4	133	76	228
Prison	784	1	18	6	127	205	4	128	76	219
Prison/Community Split	19	0	2	0	3	0	0	5	0	9
Prison Term Ordered										
Up to 12 Months	182	0	14	4	20	7	1	13	48	75
13-24 Months	88	0	2	0	30	12	1	16	8	19
25-36 Months	50	0	0	0	16	13	1	7	2	11
37-60 Months	144	0	2	1	31	45	1	28	3	33
Over 60 Months	307	1	1	0	29	127	0	67	0	82
Mean Sentence	78	-	14	10	44	104	32	107	11	84
Median Sentence	48	-	5	4	36	84	27	66	7	41
CASES INVOLVING PROBATION										
<b>Total Receiving Probation</b>	262	0	30	12	21	4	1	5	4	185
Probation Only	233	0	29	12	16	1	1	3	3	168
Probation and Confinement	29	0	1	0	5	3	0	2	1	17
CASES INVOLVING FINES AND RESTITUTION <sup>7</sup> Total Receiving Fines and										
Restitution	604	1	51	13	124	7	5	21	5	377
Median Dollar Amount	\$500	-	\$500	\$500	\$182,517	\$2,237	-	\$9,000	\$600	\$350



Average Age <sup>3</sup>	Mean	Median
TOTAL	38	36
Male	37	35
Female	40	38
Mode of Conviction <sup>4</sup>		
TOTAL	276	100.0%
Plea	268	97.1%
Trial	8	2.9%

Gender, Race, and	Ethnicity <sup>1</sup>
-------------------	------------------------

	TOTAL			ale	Female		
TOTAL	275	100.0%	223	81.1%	52	18.9%	
White	156	56.7%	115	73.7%	41	26.3%	
Black	92	33.5%	84	91.3%	8	8.7%	
Hispanic	24	8.7%	21	87.5%	3	12.5%	
Other	3	1.1%	3	100.0%	0	0.0%	

TOTAL	273	100.0%
Sentenced Within Guideline Range	123	45.1%
Upward Departure from Guideline Range	2	0.7%
Upward Departure with Booker/18 U.S.C. § 3553	1	0.4%
Above Guideline Range with Booker/18 U.S.C. § 3553	12	4.4%
All Remaining Cases Above Guideline Range	2	0.7%
§5K1.1 Substantial Assistance Departure	48	17.6%
§5K3.1 Early Disposition Program Departure	0	0.0%
Other Government-Sponsored Below Guideline Range	27	9.9%
Downward Departure from Guideline Range	6	2.2%
Downward Departure with Booker/18 U.S.C. § 3553	3	1.1%
Below Guideline Range with Booker/18 U.S.C. § 3553	48	17.6%
All Remaining Cases Below Guideline Range	1	0.4%

# SENTENCING INFORMATION BY PRIMARY OFFENSE<sup>5</sup>

	TOTAL	Robbery	Larceny	Embezlmnt	Fraud	Drug Trafck	Counterftng	Firearms	Immigratn	All Other
	276	0	7	1	38	146	1	36	4	43
CASES INVOLVING PRISON <sup>6</sup>										
<b>Total Receiving Prison</b>	242	0	3	1	24	136	1	36	4	37
Prison	237	0	3	1	23	135	1	36	4	34
Prison/Community Split	5	0	0	0	1	1	0	0	0	3
Prison Term Ordered										
Up to 12 Months	18	0	2	0	6	3	0	2	1	4
13-24 Months	27	0	0	1	6	8	1	4	2	5
25-36 Months	25	0	1	0	6	9	0	2	1	6
37-60 Months	44	0	0	0	3	28	0	6	0	7
Over 60 Months	124	0	0	0	3	86	0	22	0	13
Mean Sentence	94	-	14	-	29	94	-	137	17	115
Median Sentence	66	-	6	-	23	84	-	72	17	48
CASES INVOLVING PROBATION										
Total Receiving Probation	34	0	4	0	14	10	0	0	0	6
Probation Only	26	0	3	0	11	7	0	0	0	
Probation and Confinement	8	0	1	0	3	3	0	0	0	1
CASES INVOLVING FINES AND RESTITUTION <sup>7</sup> Total Receiving Fines and Restitution	151	0	6	1	33	65	1	23	0	22
Median Dollar Amount	\$1,000	- -	\$18,476	- -	\$18,890	\$500	-	\$500	-	\$7,500
Median Donar Amount	Ψ1,000	_	Ψ10,470	_	Ψ10,090	\$300	_	\$500	_	Ψ1,500



Average Age <sup>3</sup>	Mean	Median
TOTAL	38	35
Male	37	35
Female	40	38
<b>Mode of Conviction</b> <sup>4</sup>		
TOTAL	338	100.0%
Plea	331	97.9%
Trial	7	2.1%

Gender.	Race.	and	Ethnicity <sup>1</sup>
Genaci,	Tucc,	·	- Cilling

	TOTAL		Ma	le	Female		
TOTAL	334	100.0%	285	85.3%	49	14.7%	
White	127	38.0%	99	78.0%	28	22.0%	
Black	12	3.6%	11	91.7%	1	8.3%	
Hispanic	148	44.3%	138	93.2%	10	6.8%	
Other	47	14.1%	37	78.7%	10	21.3%	

TOTAL	338	100.0%
Sentenced Within Guideline Range	122	36.1%
Upward Departure from Guideline Range	3	0.9%
Upward Departure with Booker/18 U.S.C. § 3553	1	0.3%
Above Guideline Range with Booker/18 U.S.C. § 3553	10	3.0%
All Remaining Cases Above Guideline Range	0	0.0%
§5K1.1 Substantial Assistance Departure	56	16.6%
§5K3.1 Early Disposition Program Departure	28	8.3%
Other Government-Sponsored Below Guideline Range	56	16.6%
Downward Departure from Guideline Range	4	1.2%
Downward Departure with Booker/18 U.S.C. § 3553	4	1.2%
Below Guideline Range with Booker/18 U.S.C. § 3553	53	15.7%
All Remaining Cases Below Guideline Range	1	0.3%

# SENTENCING INFORMATION BY PRIMARY OFFENSE<sup>5</sup>

_	TOTAL	Robbery	Larceny	Embezlmnt	Fraud	Drug Trafck	Counterftng	Firearms	Immigratn	All Other
	338	1	10	3	13	117	3	48	61	82
CASES INVOLVING PRISON <sup>6</sup>										
<b>Total Receiving Prison</b>	317	1	3	3	11	117	3	46	61	72
Prison	284	1	3	3	11	100	3	42	61	60
Prison/Community Split	33	0	0	0	0	17	0	4	0	12
Prison Term Ordered										
Up to 12 Months	71	0	3	3	2	8	1	3	36	15
13-24 Months	45	0	0	0	4	9	1	3	13	15
25-36 Months	37	0	0	0	0	10	1	13	7	6
37-60 Months	62	0	0	0	3	32	0	16	1	10
Over 60 Months	91	1	0	0	1	55	0	11	0	23
Mean Sentence	57	-	5	4	31	75	18	55	11	75
Median Sentence	37	-	6	4	21	60	13	40	5	36
CASES INVOLVING PROBATION										
Total Receiving Probation	21	0	7	0	2	0	0	2	0	10
Probation Only	19	0	7	0	2	0	0	1	0	9
Probation and Confinement	2	0	0	0	0	0	0	1	0	1
CASES INVOLVING FINES AND RESTITUTION <sup>7</sup> Total Receiving Fines and										
Restitution	70	1	9	3	13	4	3	4	0	33
Median Dollar Amount	\$3,690	-	\$1,736	\$20,320	\$24,711	\$3,252	\$900	-	-	\$3,653



Average Age <sup>3</sup>	Mean	Median
TOTAL	37	35
Male	36	35
Female	40	39
Mode of Conviction <sup>4</sup>		
TOTAL	462	100.0%
Plea	442	95.7%
Trial	20	4.3%

Gender, Race, and Ethnicity <sup>1</sup>	Gender,	Race,	and	Ethnicity <sup>1</sup>
--	---------	-------	-----	------------------------

	TOTAL		Ma	le	Female		
TOTAL	419	100.0%	373	89.0%	46	11.0%	
White	166	39.6%	139	83.7%	27	16.3%	
Black	68	16.2%	66	97.1%	2	2.9%	
Hispanic	133	31.7%	124	93.2%	9	6.8%	
Other	52	12.4%	44	84.6%	8	15.4%	

TOTAL	459	100.0%
Sentenced Within Guideline Range	137	29.8%
Upward Departure from Guideline Range	0	0.0%
Upward Departure with Booker/18 U.S.C. § 3553	0	0.0%
Above Guideline Range with Booker/18 U.S.C. § 3553	10	2.2%
All Remaining Cases Above Guideline Range	0	0.0%
§5K1.1 Substantial Assistance Departure	12	2.6%
§5K3.1 Early Disposition Program Departure	32	7.0%
Other Government-Sponsored Below Guideline Range	200	43.6%
Downward Departure from Guideline Range	1	0.2%
Downward Departure with Booker/18 U.S.C. § 3553	1	0.2%
Below Guideline Range with Booker/18 U.S.C. § 3553	66	14.4%
All Remaining Cases Below Guideline Range	0	0.0%

# SENTENCING INFORMATION BY PRIMARY OFFENSE<sup>5</sup>

_	TOTAL	Robbery	Larceny	Embezlmnt	Fraud	Drug Trafck	Counterftng	Firearms	Immigratn	All Other
	462	3	9	4	43	105	0	78	63	157
CASES INVOLVING PRISON <sup>6</sup>										
<b>Total Receiving Prison</b>	407	3	4	3	34	104	0	77	63	119
Prison	388	3	3	3	31	104	0	69	63	112
Prison/Community Split	19	0	1	0	3	0	0	8	0	7
Prison Term Ordered										
Up to 12 Months	115	0	4	2	8	5	0	6	29	61
13-24 Months	66	0	0	0	8	14	0	11	20	13
25-36 Months	37	0	0	0	5	10	0	17	2	3
37-60 Months	73	2	0	1	8	39	0	14	2	7
Over 60 Months	87	1	0	0	3	32	0	24	0	27
Mean Sentence	45	65	2	20	39	57	-	56	12	46
Median Sentence	30	60	1	6	25	51	-	37	9	6
CASES INVOLVING PROBATION										
Total Receiving Probation	27	0	1	1	8	1	0	1	0	15
Probation Only	16	0	1	1	3	0	0	1	0	10
Probation and Confinement	11	0	0	0	5	1	0	0	0	5
CASES INVOLVING FINES AND RESTITUTION <sup>7</sup> Total Receiving Fines and										
Restitution	160	3	8	4	39	1	0	4	3	98
Median Dollar Amount	\$500	\$76,856	\$175	\$50,430	\$116,124	-	-	-	-	\$500



Average Age <sup>3</sup>	Mean	Median
TOTAL	37	35
Male	37	35
Female	37	35
<b>Mode of Conviction</b> <sup>4</sup>		
TOTAL	235	100.0%
Plea	232	98.7%
Trial	3	1.3%

Gender, Race, and Ethnicity <sup>1</sup>	Gender.	Race.	and	Ethnicity <sup>1</sup>
--	---------	-------	-----	------------------------

	TOTAL		Ma	ale	Female		
TOTAL	222	100.0%	187	84.2%	35	15.8%	
White	152	68.5%	124	81.6%	28	18.4%	
Black	61	27.5%	55	90.2%	6	9.8%	
Hispanic	7	3.2%	7	100.0%	0	0.0%	
Other	2	0.9%	1	50.0%	1	50.0%	

TOTAL	235	100.0%
Sentenced Within Guideline Range	137	58.3%
Upward Departure from Guideline Range	1	0.4%
Upward Departure with Booker/18 U.S.C. § 3553	0	0.0%
Above Guideline Range with Booker/18 U.S.C. § 3553	9	3.8%
All Remaining Cases Above Guideline Range	0	0.0%
§5K1.1 Substantial Assistance Departure	14	6.0%
§5K3.1 Early Disposition Program Departure	0	0.0%
Other Government-Sponsored Below Guideline Range	29	12.3%
Downward Departure from Guideline Range	1	0.4%
Downward Departure with Booker/18 U.S.C. § 3553	0	0.0%
Below Guideline Range with Booker/18 U.S.C. § 3553	44	18.7%
All Remaining Cases Below Guideline Range	0	0.0%

# SENTENCING INFORMATION BY PRIMARY OFFENSE<sup>5</sup>

	TOTAL	Robbery	Larceny	Embezlmnt	Fraud	Drug Trafck	Counterftng	Firearms	Immigratn	All Other
	235	4	2	1	18	79	4	55	10	62
CASES INVOLVING PRISON <sup>6</sup>										
<b>Total Receiving Prison</b>	199	4	1	1	13	73	3	49	10	45
Prison	196	4	1	1	12	72	3	48	10	45
Prison/Community Split	3	0	0	0	1	1	0	1	0	0
Prison Term Ordered										
Up to 12 Months	40	1	0	1	4	8	0	8	5	13
13-24 Months	51	1	0	0	6	17	2	9	0	16
25-36 Months	27	0	1	0	2	11	0	8	0	5
37-60 Months	34	2	0	0	0	10	1	13	0	8
Over 60 Months	41	0	0	0	1	26	0	11	0	3
Mean Sentence	41	31	-	-	25	56	31	42	4	27
Median Sentence	30	36	-	-	21	37	24	36	3	20
CASES INVOLVING PROBATION										
Total Receiving Probation	36	0	1	0	5	6	1	6	0	17
Probation Only	34	0	1	0	4	6	1	5	0	17
Probation and Confinement	2	0	0	0	1	0	0	1	0	0
CASES INVOLVING FINES AND RESTITUTION <sup>7</sup> Total Receiving Fines and										
Restitution	39	3	2	1	15	2	2	0	0	14
Median Dollar Amount	\$67,791	\$7,889	-	-	\$131,486	-	-	-	-	\$29,432



Average Age <sup>3</sup>	Mean	Median
TOTAL	37	36
Male	38	37
Female	36	33
<b>Mode of Conviction</b> <sup>4</sup>		
TOTAL	221	100.0%
Plea	217	98.2%
Trial	4	1.8%
Female  Mode of Conviction <sup>4</sup> TOTAL  Plea	36 221 217	100.0% 98.2%

Gender, Race, and Ethnicity <sup>1</sup>	Gender,	Race,	and	Ethnicity <sup>1</sup>
--	---------	-------	-----	------------------------

	TOTAL		Ma	ıle	Female		
TOTAL	220	100.0%	176	80.0%	44	20.0%	
White	112	50.9%	83	74.1%	29	25.9%	
Black	87	39.5%	75	86.2%	12	13.8%	
Hispanic	19	8.6%	16	84.2%	3	15.8%	
Other	2	0.9%	2	100.0%	0	0.0%	

•		
TOTAL	211	100.0%
Sentenced Within Guideline Range	111	52.6%
Upward Departure from Guideline Range	0	0.0%
Upward Departure with Booker/18 U.S.C. § 3553	0	0.0%
Above Guideline Range with Booker/18 U.S.C. § 3553	6	2.8%
All Remaining Cases Above Guideline Range	1	0.5%
§5K1.1 Substantial Assistance Departure	21	10.0%
§5K3.1 Early Disposition Program Departure	0	0.0%
Other Government-Sponsored Below Guideline Range	6	2.8%
Downward Departure from Guideline Range	1	0.5%
Downward Departure with Booker/18 U.S.C. § 3553	0	0.0%
Below Guideline Range with Booker/18 U.S.C. § 3553	65	30.8%
All Remaining Cases Below Guideline Range	0	0.0%

# SENTENCING INFORMATION BY PRIMARY OFFENSE<sup>5</sup>

	TOTAL Robbe	Robbery	Larceny	Embezlmnt	Fraud	Drug Trafck	Counterftng	Firearms	Immigratn	All Other
	221	0	1	1	12	125	0	35	2	45
CASES INVOLVING PRISON <sup>6</sup>										
<b>Total Receiving Prison</b>	203	0	1	1	7	120	0	33	2	39
Prison	196	0	1	1	7	116	0	32	2	37
Prison/Community Split	7	0	0	0	0	4	0	1	0	2
Prison Term Ordered										
Up to 12 Months	31	0	1	1	1	8	0	1	1	18
13-24 Months	46	0	0	0	4	22	0	8	1	11
25-36 Months	25	0	0	0	1	16	0	5	0	3
37-60 Months	45	0	0	0	1	30	0	12	0	2
Over 60 Months	55	0	0	0	0	43	0	7	0	5
Mean Sentence	54	-	-	-	23	65	-	51	-	34
Median Sentence	36	-	-	-	21	48	-	37	-	12
CASES INVOLVING PROBATION										
Total Receiving Probation	18	0	0	0	5	5	0	2	0	6
Probation Only	11	0	0	0	2	3	0	0	0	6
Probation and Confinement	7	0	0	0	3	2	0	2	0	0
CASES INVOLVING FINES AND RESTITUTION <sup>7</sup> Total Receiving Fines and										
Restitution	28	0	1	1	11	4	0	4	0	7
Median Dollar Amount	\$22,500	-	-	-	\$230,000	\$11,809	-	\$5,000	-	\$25,000



Average Age <sup>3</sup>	Mean	Median
TOTAL	37	35
Male	37	34
Female	40	40
<b>Mode of Conviction</b> <sup>4</sup>		
TOTAL	304	100.0%
Plea	298	98.0%
Trial	6	2.0%

Gender	Race	and	Ethnicity <sup>1</sup>
Genuel,	race,	anu	Elimicity

	ТОТ	AL	Ma	ıle	Female		
TOTAL	303	100.0%	254	83.8%	49	16.2%	
White	70	23.1%	55	78.6%	15	21.4%	
Black	162	53.5%	135	83.3%	27	16.7%	
Hispanic	46	15.2%	42	91.3%	4	8.7%	
Other	25	8.3%	22	88.0%	3	12.0%	

TOTAL	301	100.0%
Sentenced Within Guideline Range	37	12.3%
Upward Departure from Guideline Range	0	0.0%
Upward Departure with Booker/18 U.S.C. § 3553	0	0.0%
Above Guideline Range with Booker/18 U.S.C. § 3553	3	1.0%
All Remaining Cases Above Guideline Range	0	0.0%
§5K1.1 Substantial Assistance Departure	39	13.0%
§5K3.1 Early Disposition Program Departure	0	0.0%
Other Government-Sponsored Below Guideline Range	62	20.6%
Downward Departure from Guideline Range	0	0.0%
Downward Departure with Booker/18 U.S.C. § 3553	0	0.0%
Below Guideline Range with Booker/18 U.S.C. § 3553	160	53.2%
All Remaining Cases Below Guideline Range	0	0.0%

# SENTENCING INFORMATION BY PRIMARY OFFENSE<sup>5</sup>

	TOTAL R	Robbery	Larceny	Embezlmnt	Fraud	Drug Trafck	Counterftng	Firearms	Immigratn	n All Other
	304	10	2	3	40	98	0	69	5	77
CASES INVOLVING PRISON <sup>6</sup>										
<b>Total Receiving Prison</b>	242	9	1	1	29	88	0	56	5	53
Prison	233	9	1	1	23	86	0	56	5	52
Prison/Community Split	9	0	0	0	6	2	0	0	0	1
Prison Term Ordered										
Up to 12 Months	21	0	0	0	8	2	0	2	4	5
13-24 Months	53	1	1	0	11	18	0	5	0	17
25-36 Months	24	0	0	1	2	13	0	6	0	2
37-60 Months	43	4	0	0	2	24	0	5	0	8
Over 60 Months	86	4	0	0	5	25	0	37	0	15
Mean Sentence	61	73	-	-	34	60	-	81	4	58
Median Sentence	48	60	-	-	17	48	-	84	4	36
CASES INVOLVING										
PROBATION  Tetal Providing Probation	(1	1		2	11	10	0	12	0	22
Total Receiving Probation	61	1	1	2	11	10	0	13	0	23
Probation Only	44	1	1	2	7	5	0	9	0	19
Probation and Confinement	17	0	0	0	4	5	0	4	0	4
CASES INVOLVING FINES AND RESTITUTION <sup>7</sup>										
Total Receiving Fines and	44-	_						6.0	•	
Restitution	113	6	1	3	35	6	0	30	0	32
Median Dollar Amount	\$27,067	\$13,252	-	-	\$325,416	\$7,025	-	\$10,007	-	\$17,588



Average Age <sup>3</sup>	Mean	Median
TOTAL	38	35
Male	38	35
Female	41	37
Mode of Conviction <sup>4</sup>		
TOTAL	116	100.0%
Plea	110	94.8%
Trial	6	5.2%

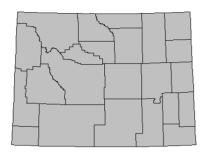
Condon	Dogo	and	Ethnicity <sup>1</sup>
Genaer.	Kace.	ana	Ethnicity

TOTAL			Ma	ile	Female		
TOTAL	116	100.0%	97	83.6%	19	16.4%	
White	66	56.9%	49	74.2%	17	25.8%	
Black	25	21.6%	23	92.0%	2	8.0%	
Hispanic	15	12.9%	15	100.0%	0	0.0%	
Other	10	8.6%	10	100.0%	0	0.0%	

TOTAL	114	100.0%
Sentenced Within Guideline Range	40	35.1%
Upward Departure from Guideline Range	2	1.8%
Upward Departure with Booker/18 U.S.C. § 3553	0	0.0%
Above Guideline Range with Booker/18 U.S.C. § 3553	1	0.9%
All Remaining Cases Above Guideline Range	0	0.0%
§5K1.1 Substantial Assistance Departure	10	8.8%
§5K3.1 Early Disposition Program Departure	0	0.0%
Other Government-Sponsored Below Guideline Range	12	10.5%
Downward Departure from Guideline Range	19	16.7%
Downward Departure with Booker/18 U.S.C. § 3553	8	7.0%
Below Guideline Range with Booker/18 U.S.C. § 3553	22	19.3%
All Remaining Cases Below Guideline Range	0	0.0%

### SENTENCING INFORMATION BY PRIMARY OFFENSE<sup>5</sup>

	TOTAL Robbery	TOTAL Robbery Lai	Larceny	rceny Embezlmnt	Fraud Drug Trai	Drug Trafck	fck Counterftng	Firearms Immigratn	All Other	
	116	1	3	3	12	44	5	7	9	32
CASES INVOLVING PRISON <sup>6</sup>										
<b>Total Receiving Prison</b>	94	1	1	1	8	43	4	6	9	21
Prison	91	1	1	0	8	42	3	6	9	21
Prison/Community Split	3	0	0	1	0	1	1	0	0	0
Prison Term Ordered										
Up to 12 Months	13	0	0	1	0	2	2	0	5	3
13-24 Months	19	0	0	0	3	5	2	1	3	5
25-36 Months	6	0	0	0	3	0	0	2	0	1
37-60 Months	10	1	0	0	1	6	0	0	1	1
Over 60 Months	45	0	0	0	1	30	0	3	0	11
Mean Sentence	77	-	-	-	36	100	12	65	14	95
Median Sentence	54	-	-	-	33	84	11	54	8	97
CASES INVOLVING										
PROBATION										
<b>Total Receiving Probation</b>	18	0	2	2	3	1	1	0	0	9
Probation Only	13	0	2	2	2	1	1	0	0	5
Probation and Confinement	5	0	0	0	1	0	0	0	0	4
CASES INVOLVING FINES										
AND RESTITUTION <sup>7</sup>										
Total Receiving Fines and										
Restitution	44	1	3	3	11	2	5	3	0	16
Median Dollar Amount	\$11,537	-	\$172,538	\$2,194	\$139,668	-	\$7,500	\$958	-	\$7,269



Average Age <sup>3</sup>	Mean	Median
TOTAL	37	35
Male	37	35
Female	36	33
Mode of Conviction <sup>4</sup>		
TOTAL	233	100.0%
Plea	227	97.4%
Trial	6	2.6%

Gender.	Race.	and	Ethnicity <sup>1</sup>

	TOTAL		Male		Female	
TOTAL	231	100.0%	210	90.9%	21	9.1%
White	114	49.4%	102	89.5%	12	10.5%
Black	9	3.9%	8	88.9%	1	11.1%
Hispanic	81	35.1%	76	93.8%	5	6.2%
Other	27	11.7%	24	88.9%	3	11.1%

TOTAL	232	100.0%
Sentenced Within Guideline Range	77	33.2%
Upward Departure from Guideline Range	1	0.4%
Upward Departure with Booker/18 U.S.C. § 3553	1	0.4%
Above Guideline Range with Booker/18 U.S.C. § 3553	4	1.7%
All Remaining Cases Above Guideline Range	1	0.4%
§5K1.1 Substantial Assistance Departure	10	4.3%
§5K3.1 Early Disposition Program Departure	21	9.1%
Other Government-Sponsored Below Guideline Range	68	29.3%
Downward Departure from Guideline Range	2	0.9%
Downward Departure with Booker/18 U.S.C. § 3553	8	3.4%
Below Guideline Range with Booker/18 U.S.C. § 3553	38	16.4%
All Remaining Cases Below Guideline Range	1	0.4%

# SENTENCING INFORMATION BY PRIMARY OFFENSE<sup>5</sup>

_	TOTAL	Robbery	Larceny	Embezlmnt	Fraud	Drug Trafck	Counterftng	Firearms	Immigratn	All Other
	233	3	2	1	11	63	4	48	50	51
CASES INVOLVING PRISON <sup>6</sup>										
<b>Total Receiving Prison</b>	221	3	1	1	7	63	4	48	50	44
Prison	215	3	1	1	6	63	3	46	50	42
Prison/Community Split	6	0	0	0	1	0	1	2	0	2
Prison Term Ordered										
Up to 12 Months	52	0	0	1	2	1	1	3	38	6
13-24 Months	26	0	0	0	2	5	1	9	1	8
25-36 Months	16	0	0	0	0	2	1	6	0	7
37-60 Months	38	2	0	0	2	15	1	11	0	7
Over 60 Months	76	1	0	0	1	40	0	18	0	16
Mean Sentence	62	57	-	-	29	88	21	64	3	86
Median Sentence	41	60	-	-	21	82	23	46	2	38
CASES INVOLVING PROBATION										
<b>Total Receiving Probation</b>	12	0	1	0	4	0	0	0	0	7
Probation Only	11	0	0	0	4	0	0	0	0	7
Probation and Confinement	1	0	1	0	0	0	0	0	0	0
CASES INVOLVING FINES AND RESTITUTION <sup>7</sup> Total Receiving Fines and	4.44	2	2		10			20	0	20
Restitution	141	2	2	1	10	54	4	29	0	39
Median Dollar Amount	\$500	-	-	-	\$17,247	\$500	-	\$400	-	\$1,700